# QLOV

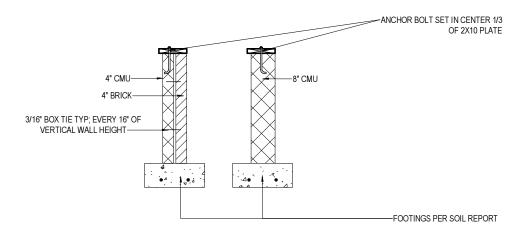
## AREA CALCULATIONS

**Heated Area** 

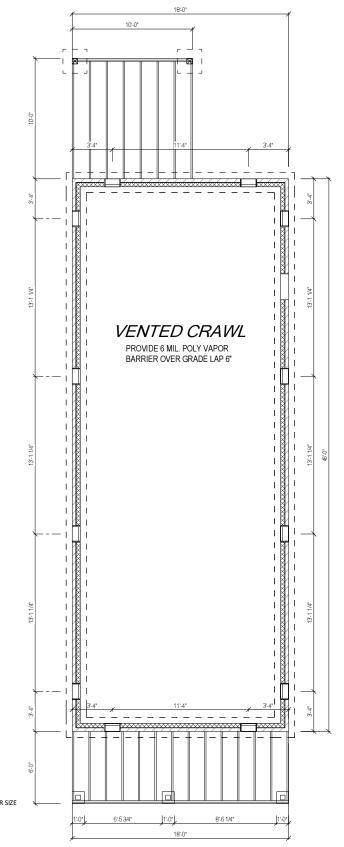
1st Floor Livable	828 SF
2nd Floor Livable	831 SF
	1659 SF
Total	1659 SF







(2)
WALL TYPES FD
3/8" = 1"-0"WHEN PRINTED ON 11"x17" / ANSI B PAPER SIZE



© Copyright 2021

This Drawings and Design inwhole or in-part shall not be reproduced or copied





CLIENT	QLOV	PROJECT	MCITOLIGTON CO WEIGH	2
ADDRESS	511 LINCOLN AVE			Foundation Plan
3/	ISSUE 8/2021 9:12	DATE 2:36	AM	

PINNACLE DESIGN
SHEET NUMBER
A-1.00

#### NOTE

- 1. ALL DIMENSIONS ARE FROM OUTSIDE EDGE OF EXTERIOR WALL SHEATHING OR FACE OF STUD, U.N.O.
- 2. ALL DOOR & WINDOW HEADERS IN EXTERIOR WALLS TO BE (2)
- 3. ALL INTERIOR DOOR HEADERS TO BE (2) 2X4, U.N.O.
- 4. PROVIDE PRESSURE TREATED LUMBER @ HOUSE BAND WHERE
- ALL

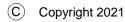
DECK, PORCH & APPURTENANCES ARE CONNECTED.

## AREA CALCULATIONS

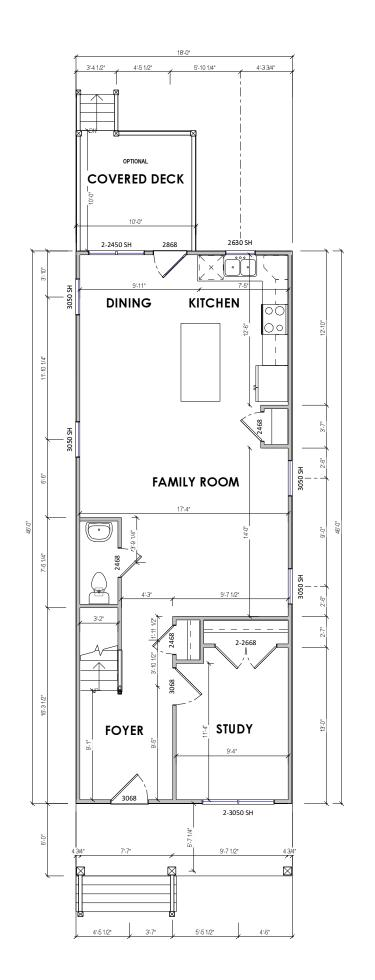
**Heated Area** 

1st Floor Livable	828 SI
2nd Floor Livable	831 SF
	1659 SI
Total	1659 SF





This Drawings and Design inwhole or in-part shall not be reproduced or copied





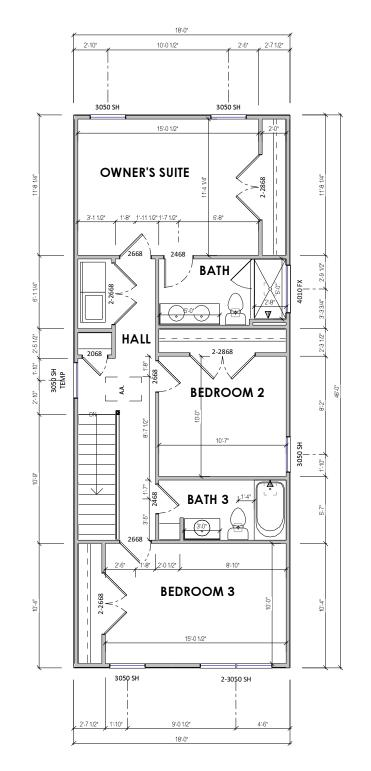
3/8	ADDRESS	CLIENT
ISSUE 8/2021 9:12	511 LINCOLN AVE	QLOV
		PROJECT
ΑM		
	SHEET	NEW CONSTRUCTION
	1st Floor Plan	

**PINNACLE DESIGN** 

#### NOTE:

- 1. ALL DIMENSIONS ARE FROM OUTSIDE EDGE OF EXTERIOR WALL SHEATHING OR FACE OF STUD, U.N.O.
- 2. ALL DOOR & WINDOW HEADERS IN EXTERIOR WALLS TO BE (2) 2X8 U.N.O.
- 3. ALL INTERIOR DOOR HEADERS TO BE (2) 2X4, U.N.O.
- 4. PROVIDE PRESSURE TREATED LUMBER @ HOUSE BAND WHERE

DECK, PORCH & APPURTENANCES ARE CONNECTED.





© Copyright 2021

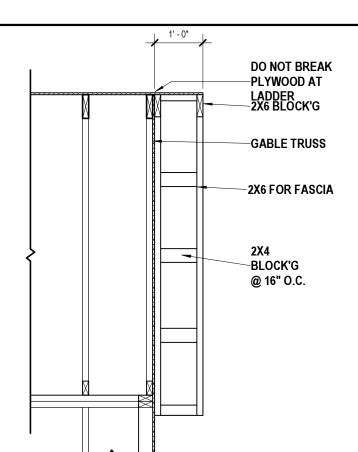
This Drawings and Design inwhole or in-part shall not be reproduced or copied



511 LINCOLN AVE	QLOV
	PROJECT
SHEET	NEW CONSTRUCTION
2nd Floor Plan	

ISSUE DATE 3/8/2021 9:12:37 AM

**PINNACLE DESIGN** 



### **GENERAL ROOF PLAN NOTES:**

1) FINISHED OVERHANG TO BE 1'-0" PAST EXTERIOR WALL SHEATHING, U.N.O..

TRUSS FRAMING TO BE 10 1/2" PAST WALL SHEATHING TO ACCOMMODATE

BLOCKING AND FINISH TRIM. SEE "TYPICAL WALL SECTION".

2) ROOF SLOPE ARROWS POINT IN THE DIRECTION IN WHICH WATER WILL

FLOW.

3) DO NOT CUT OR ALTER ENGINEERED ROOF TRUSSES. IF A TRUSS IS BROKEN

OR CUT, NOTIFY FIELD MANAGER.

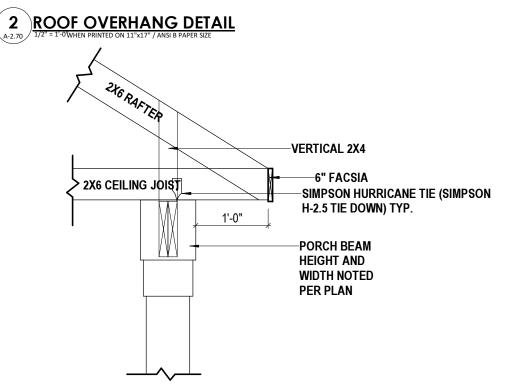
1 ROOF PLAN

ON 11"x17" / ANSI B PAPER SIZE

4) BRACE TRUSSES PER MANUFACTURERS SPECIFICATIONS. BRACING DIAGRAMS TO BE PROVIDED BY TRUSS MANUFACTURER. FRAMER TO VERIFY

THAT TRUSS BEARING POINTS ALIGN W/ SUPPORTING MEMBERS.

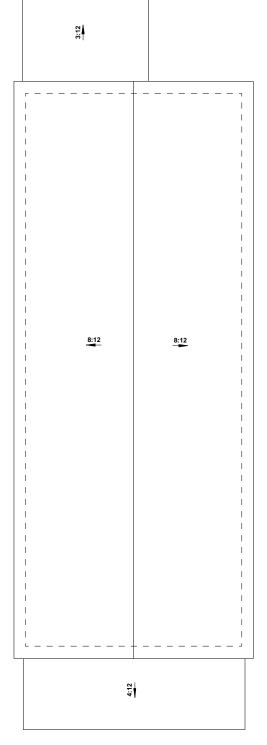
5) ALL TRUSS HANGERS TO BE INSTALLED PER HANGER MANUFACTURERS SPECIFICATIONS.




© Copyright 2021

This Drawings and Design inwhole or in-part shall not be reproduced or copied

3 PORCH BEAM ROOF DETAIL



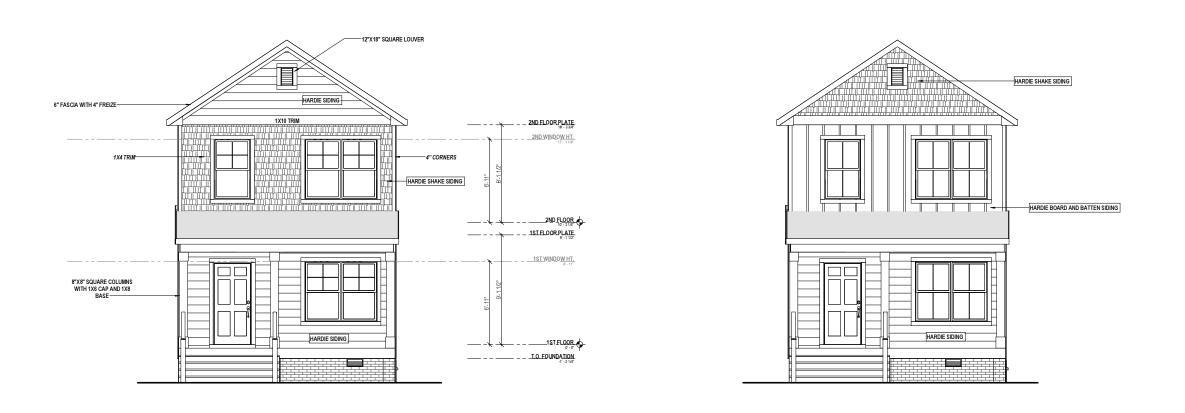


	ADDRESS	CLENT
ISSUE	511 LINCOLN AVE	QLOV
DATE		PROJECT
	SHEET	NEW CONSTRUCTION
	Roof Plan	

ISSUE DATE 3/8/2021 9:12:37 AM

PINNACLE DESIGN

A-2.70

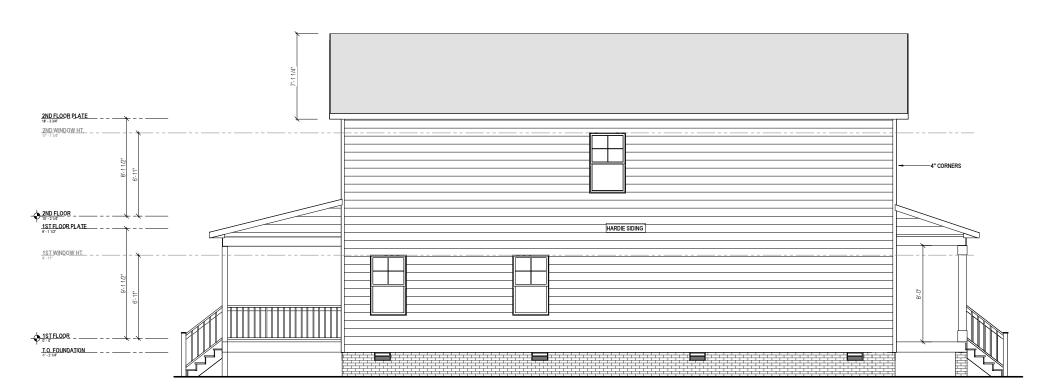


1 FRONT VIEW

A 3.00 1/8" = 1'-0'WHEN PRINTED ON 11"x17" / ANSI B PAPER SIZE

3 FRONT VIEW - ELEVATION B


1/8" = 1'-0WHEN PRINTED ON 11"×17" / ANSI B PAPER SIZE



© Copyright 2021

This Drawings and Design inwhole or in-part shall not be reproduced or copied





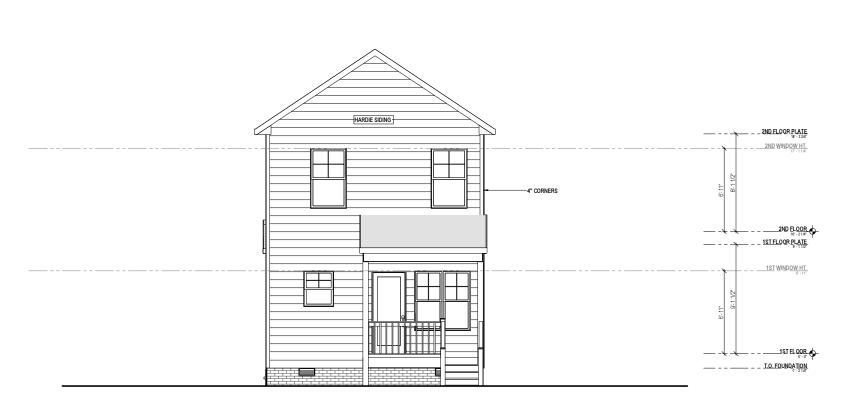
LINCOLN AVE ROLET NEW CONSTRUCTION NEW

ISSUE DATE 3/8/2021 9:12:38 AM

511

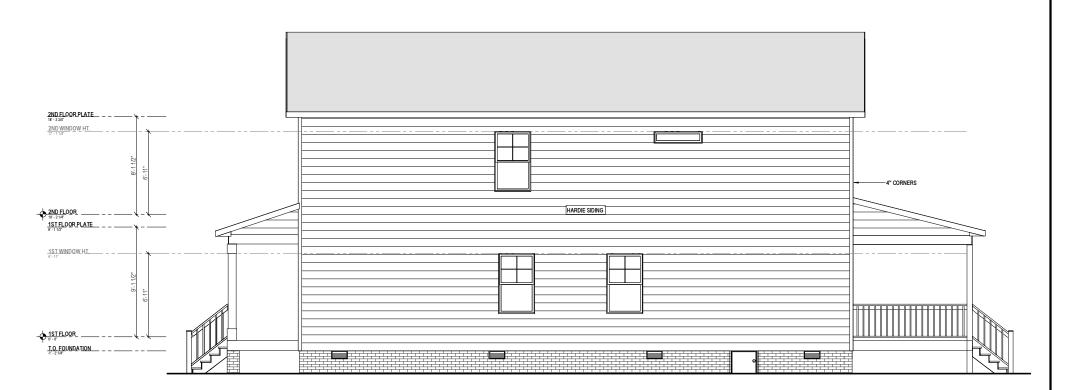
PINNACLE DESIGN
SHEET NUMBER

A-3.00



1 REAR VIEW

1/8" = 1'-0'WHEN PRINTED ON 11"x17" / ANSI B PAPER SIZE



© Copyright 2021

This Drawings and Design inwhole or in-part shall not be reproduced or copied

2 RIGHT VIEW
1/8" = 1"-0"WHEN PRINTED ON 11"x17" / ANSI B PAPER SIZE



511 LINCOLN AVE

PROJECT

NEW CONSTRUCTION

ISSUE DATE 3/8/2021 9:12:38 AM

PINNACLE DESIGN

A-3.10