

PLANS MANIFESTED FOR THE CITY OF RICHMOND'S SPECIAL USE PERMIT REVIEW ONLY. NOT FOR CONSTRUCTION OR SUBMITTAL FOR CONSTRUCTION PERMIT ACQUISITION. CEILING: 9' 10" A.F.F. - ROOF ACCESS LADDER & HATCH RESTROOM CEILING: 9' 10" A.F.F. EXISTING BRICK VENEER WALL (TYPICAL UN.O.) EXISTING BRICK VENEER WALL (TYPICAL UN.O.) — FULL HEIGHT WALLS (TYPICAL UN.O.) 8'-0" HIGH PARTITION WALL CLOSET CEILING: 9' 10" A.F.F. —8'-Ø" HIGH PARTITION WALL OFFICE CEILING: 9' 10" AFF. OPEN SPACE CEILING: 9' 10" A.F.F. r-----______ 4'-0" HIGH — EXISTING MILLWORK ---8'-0" HIGH Partition Wall UTILITY — EXISTING CONCRETE CURB EXISTING ELECTRICAL SERVICE METER ELEC. BOXES CEILING: EXPOSED STRUCTURE CONCRETE RAMP DOWN - EXISTING ALUMINUM STOREFRONT SYSTEM & DOORS — SOFFIT HEIGHT: 9' 10" A.F.F. 9' 10" AFF. — — EDGE OF OVERHANG (ABOVE) SHOWN DASHED EXISTING 4x4 H.S.S. (TYPICAL U.N.O.) - CONCRETE SIDEWALK -**GRAPHIC SCALE** EXISTING FLOOR PLAN

9CALE: 1/4" = 1'-@" (IN FEET) 1/4 inch = 1 ft.

PERMIT USE SPECI,

6424 ELKHARDT ROAD RICHMOND, VIRGINIA 23225

Revisions

Job Number 21002

Issued Date

2 | 08 | 2021

Sheet Name

EXISTING FLOOR PLAN

Sheet Number

| of 3

PLANS MANIFESTED FOR THE CITY OF RICHMOND'S SPECIAL USE PERMIT REVIEW ONLY. NOT FOR CONSTRUCTION OR SUBMITTAL FOR CONSTRUCTION PERMIT ACQUISITION. EXISTING BRICK VENEER WALL (TYPICAL U.N.O.) -- EXISTING BRICK VENEER WALL (TYPICAL U.N.O.) CEILING: 9' 10" A.F.F. PRODUCE DISPLAY PRODUCE STAND FREEZER WALK-IN COOLER ACCESS DOOR RESTROOM - ROOF CEILING: 9' 10" A.F.F. 4'-Ø" 5'-Ø" 4'-Ø" 5'-Ø" ACCESS COOLER LADDER # HATCH SHELVING SHELVING SHELVING COOLER UNIT UNIT UNIT CLOSET COOLER COOLER (3) COMPARTMENT COOLER — HAND SINK COOLER CEILING: 9' 10" A.F.F. COOLER SHELVING SHELVING SHELVING COOLER - SEE SHEET "AI" FOR SITE FEATURES & DELINEATIONS —10'-0" VENT-11'-4" HOOD (ABOVE) COOLER KIOSK — MEAT CASE OPEN SALES CEILING: 9' 10" A.F.F. COOLER UTILITY
CEILING:
EXPOSED
STRUCTURE SALES KIOSK ACCESS — COOLER EXISTING ELECTRICAL SERVICE METER — DELI-ACCESS DOOR / GATE COOLER SEE SHEET "AI" FOR SITE FEATURES & DELINEATIONS — EDGE OF OVERHANG ABOVE SHOWN DASHED — SEE SHEET "AI" FOR SITE FEATURES & DELINEATIONS —— GRAPHIC SCALE PROPOSED FIXTURE PLAN

9CALE: 1/4" = 1'-0" (IN FEET) 1/4 inch = 1 ft.

Revisions

Job Number 21002

Issued Date

2 | 08 | 2021

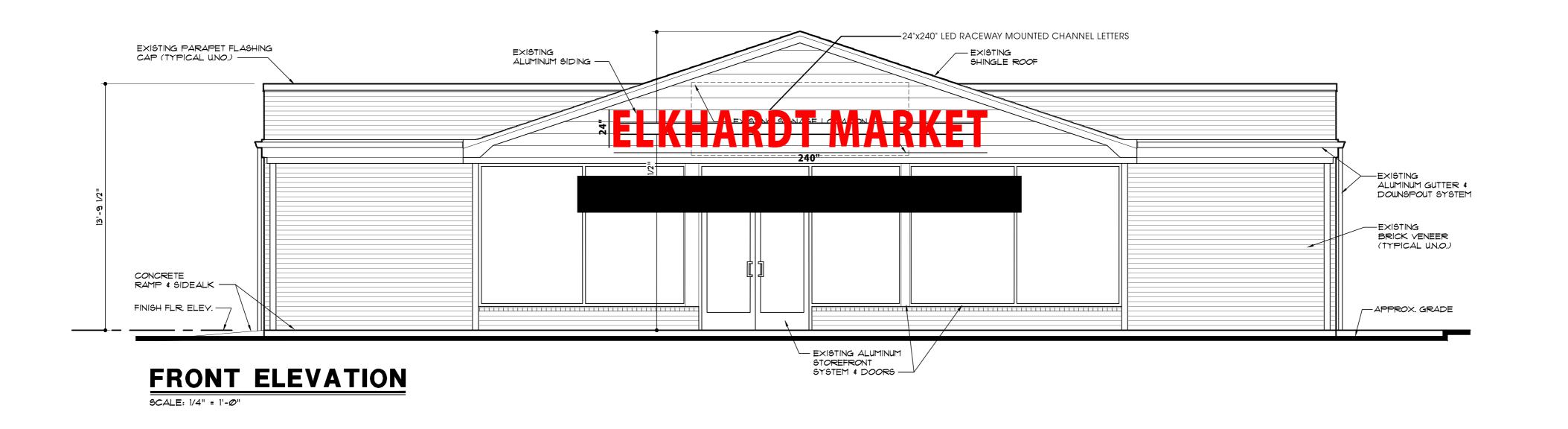
PERMIT 6424 ELKHARDT ROAD RICHMOND, VIRGINIA 23225 USE SPECI,

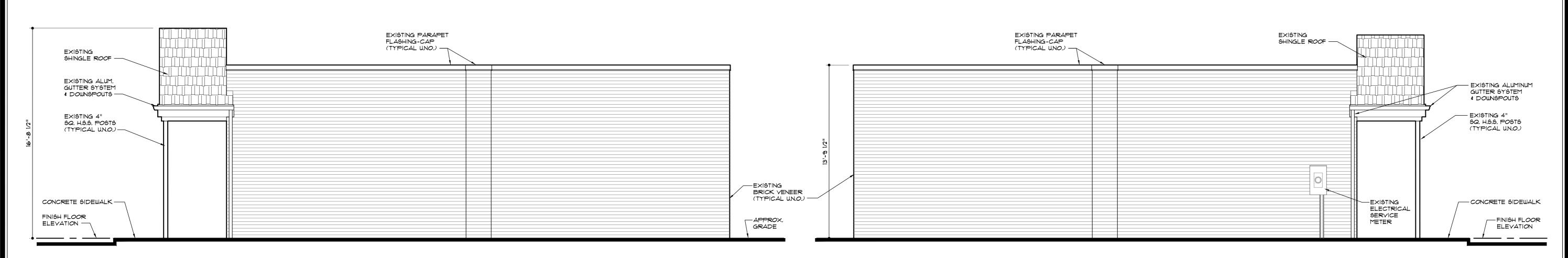
Sheet Name

PROPOSED FIXTURE PLAN

Sheet Number

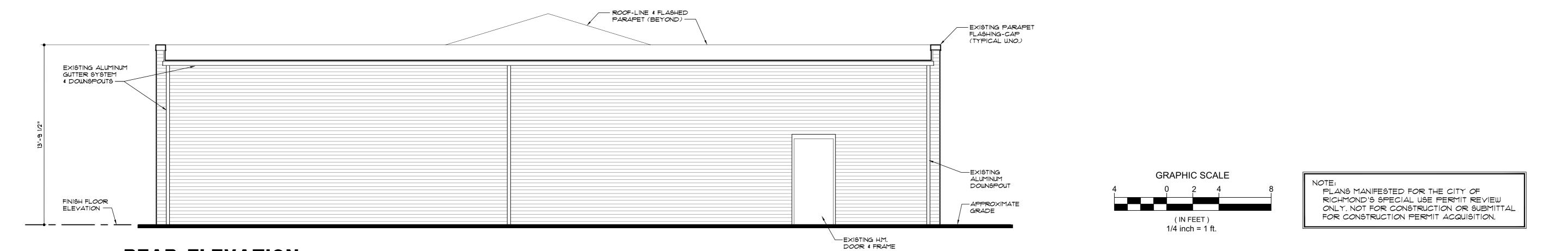
2 of 3





RIGHT ELEVATION SCALE: 1/4" = 1'-0"

LEFT ELEVATION SCALE: 1/4" = 1'-0"



REAR ELEVATION SCALE: 1/4" = 1'-0"

Job Number

Issued Date

21002

2 | 08 | 202 |

PERM

23225 6424 ELKHARDT ROAD RICHMOND, VIRGINIA USE SPECIAL

EXISTING EXTERIOR ELEVATIONS

3 of 3