06/28/2019
THIS IS A BASIC SET OF INSTRUCTIONS TO HELP GUIDE THE SET

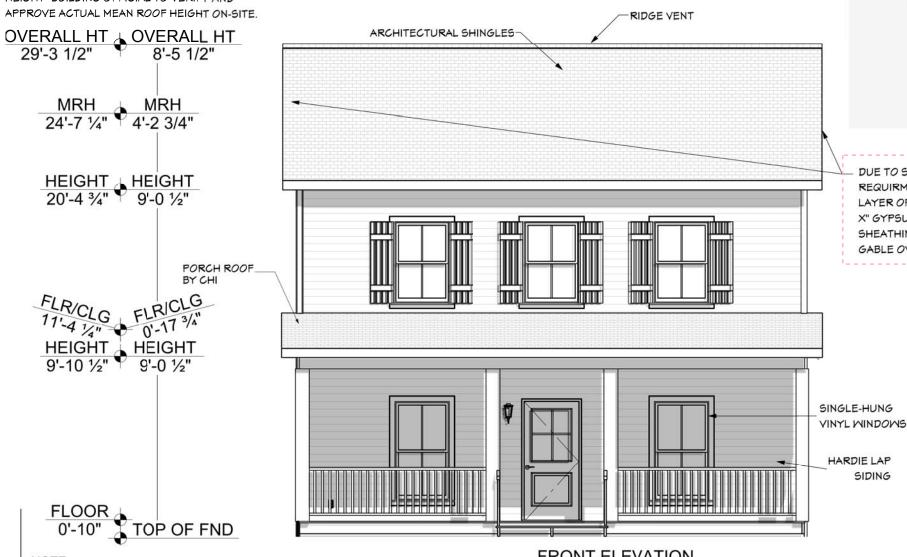
THOROUGHLY PRIOR TO SET DAY. THESE SET INSTRUCTIONS COVER THE SET ORDER AND ANY MAJOR POINTS THAT MAY NEED TO BE ADDRESSED, PROPER MODULE CONNECTIONS AND FASTENING IS NOT PART OF THESE INSTRUCTIONS. SET CREW TO FOLLOW INDUSTRY STANDARD SAFETY PRACTICES AND OSHA REQUIREMENTS.

BASIC TWO-STORY/ FINISHED CAPE

FINISH DRYING IN

SET FIRST FLOOR MODULES INSTALL 2X ACROSS MARRIAGE LINE DIVIDED EQUALLY SET 2ND FLOOR MODULES RAISE ROOF AND PULL THE KNEEWALL INTO POSITION SET GABLE WALLS FLIP THE UPPER PANELS INSTALL TURN GABLES/DORMERS AS PER PLAN IF APPLICABLE

ADD FOUNDATION EXPOSURE TO OVERALL DIMENSIONS FOR AN ACCURATE ASSESSMENT OF THE OVERALL HEIGHT AND MEAN ROOF HEIGHT- BUILDING OFFICIAL TO VERIFY AND



DATE 4/4/19 PFS CORPORATION Cottage Grove, WI

PORCHES, DECKS AND/OR GARAGE TO BE THE DECISION OF THE BUILDER OR OWNER PER LOCAL CODES & REQUIREMENTS.



DUE TO SETBACK REQUIRMENTS, (1) LAYER OF 5/8" "TYPE X" GYPSUM SHEATHING UNDER GABLE OVERHANGS

> MINCHESTER MODIFIED 784 SQ. FT. FIRST FLOOR 784 SQ. FT. SECOND FLOOR 1568 TOTAL SQ. FT. BUILDER-CAVA CAPITAL LLC

> > 28' X 28'

CARDINAL HOMES ®

> PROJECT NO. 3764

FP. NUMBER

PRINT NO. 219111

> DATE 1/16/19

DRAWN BY: GKW

SCALE:

3/16" = 1'-0"

REVISIONS 1/24/19 GKW 2-5-19 PPB 2-14-19 DAA

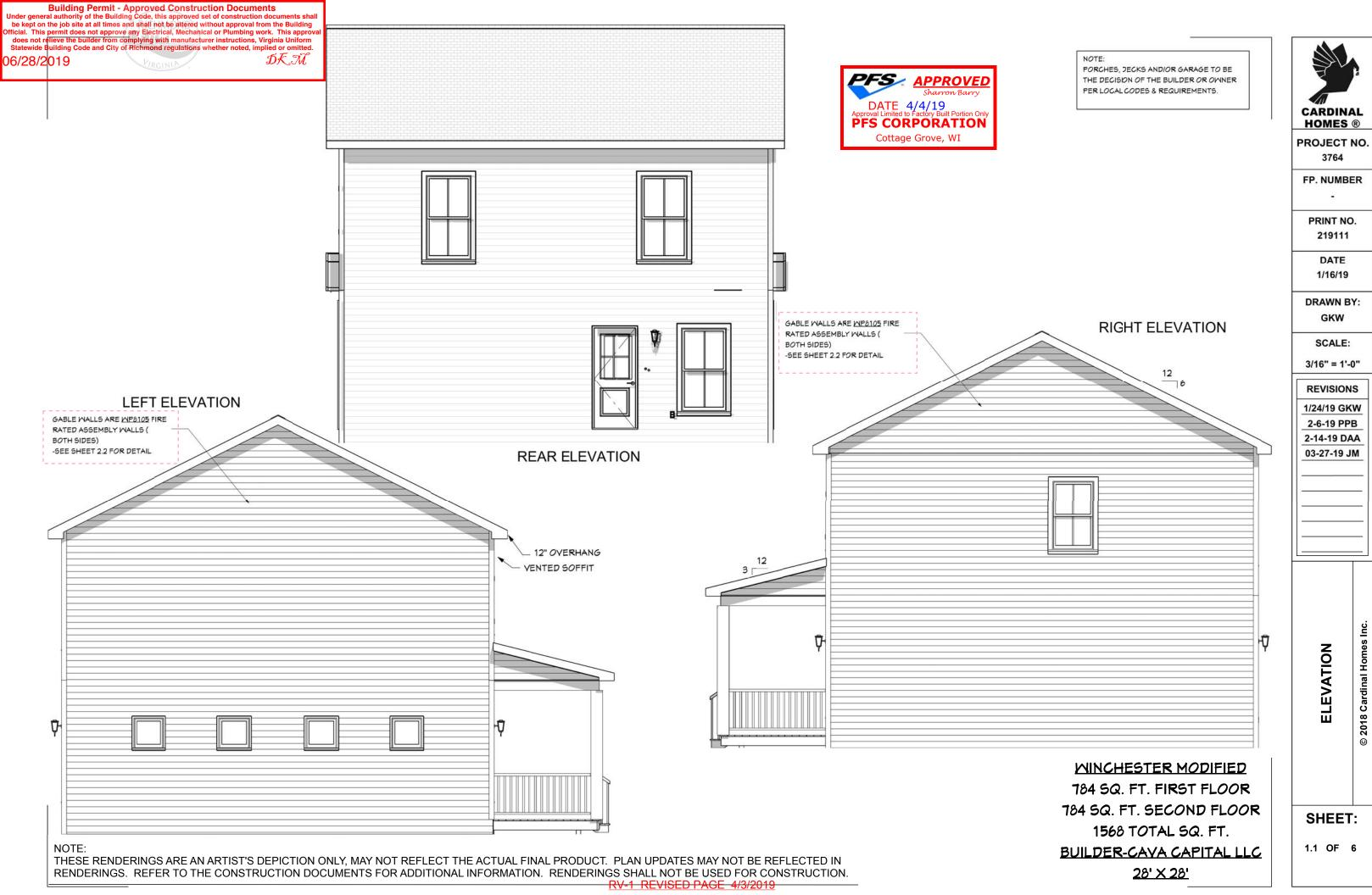
ELEVATION

SHEET:

1.0 OF 6

FRONT ELEVATION

THESE RENDERINGS ARE AN ARTIST'S DEPICTION ONLY, MAY NOT REFLECT THE ACTUAL FINAL PRODUCT. PLAN UPDATES MAY NOT BE REFLECTED IN RENDERINGS. REFER TO THE CONSTRUCTION DOCUMENTS FOR ADDITIONAL INFORMATION. RENDERINGS SHALL NOT BE USED FOR CONSTRUCTION.



Building Permit - Approved Construction Documents

Under general authority of the Building Code, this approved set of construction documents shall be kept on the job site at all times and shall not be altered without approval from the Building This permit does not approve any Electrical. Mechanical or Plumbing work. This approval does not relieve the builder from complying with manufacturer instructions, Virginia Uniform Statewide Building Code and City of Richmond regulations whether noted, implied or omitted.

06/28/2019 IRE-RESISTANT CONSTRUCTION- EXTERIOR WALLS TABLE R302.1(1)

WALLS- MINIMUM RATING OF 1 HOUR WITH A MINIMUM FIRE SEPARATION DISTANCE <5 FEET.

PROJECTIONS - FIRE-RESISTANCE RATED 1 HR ON THE UNDERSIDE ≥ 2 FEET TO <5 FEET-

OPENING IN WALLS- UNLIMITED WITH A 0 HOUR RATING WITH A MINIMUM FIRE SEPARATION DISTANCE OF 5 FEET.

PENETRATIONS- PENETRATIONS ARE NOT REQUIRED TO BE FIRE RATED WITH A MINIMUM FIRE SEPARATION DISTANCE OF 5 FEET.

ATTENTION Local Building Official Additional Review and Approval Required

Third Party approval based on stated distances from lot lines and existing adjacent construction. Local Building Official to verify and approve fire ratings as stated on plans in field with actual conditions.

NOTE:
ALL MATELINE DOOR HEADERS TO
BE (2) 2X4 SPF#2 HEADER
-PER MODULE! NO SPLICE
-UNLESS OTHERWISE NOTED

-PG 92. BEAM SPANS

NOTE:

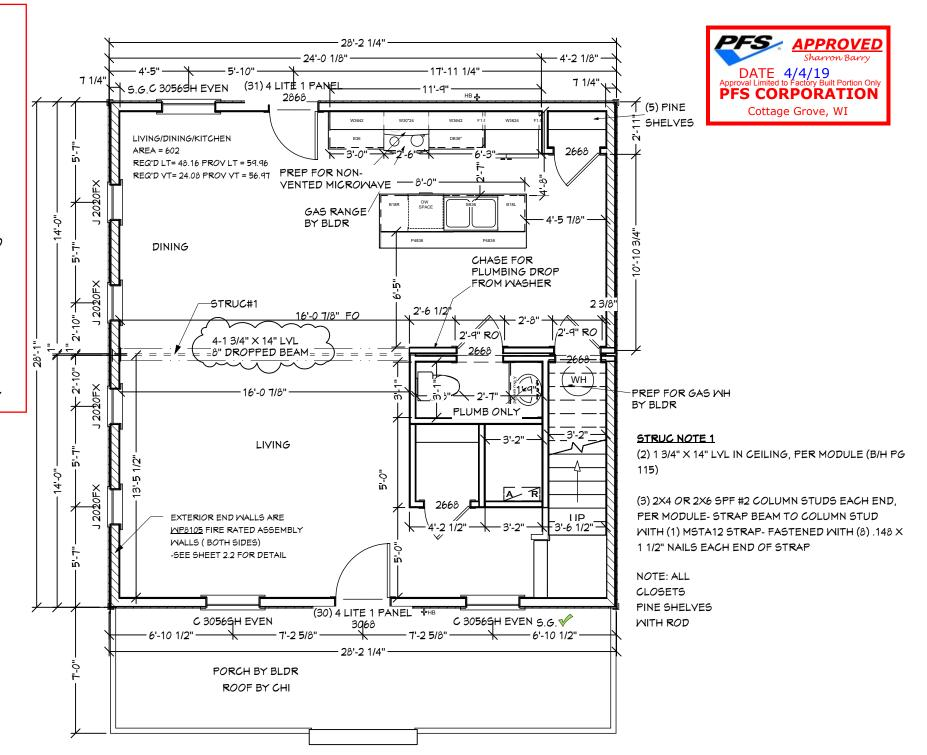
INTERIOR DOORS NOT ON A MARRIAGE LINE HAVE A 2X4 FLAT HEADER OTHER HEADER STRUCTURAL SUPPORT OPTIONS MAYBE LISTED ON FLOOR PLAN

NOTE:

ALL EXTERIOR WINDOW & DOOR HEADERS TO BE (3) 2X6 SPF#2 HEADER UNLESS OTHERWISE NOTED -PG 63, BEAM SPANS

WINDOW SCHEDULE 1ST FLOOR							
LABEL	QTY	FLOOR	WIDTH	HEIGHT	R/O	DESCRIPTION	
C 3056SH EVEN	3	1	36 "	66 "	38 1/2"X69 3/4"	SINGLE HUNG	
J 2020FX	4	1	24 "	24 "	26 1/2"X27 3/4"	FIXED GLASS	

DOOR SCHEDULE 1ST FLOOR								
LABEL	QTY	FLOOR	SIZE	WIDTH	HEIGHT	R/O	DESCRIPTION	
(31) 4 LITE 1 PANEL 2868	1	1	2868 L EX	32 "	80 "	34 1/2"X83"	EXT. HINGED-DOOR E01	
2668	1	1	2668 L IN	30 "	80 "	33"X82 1/2"	HINGED-PER ORDER	
2668	1	1	2668 R IN	30 "	80 "	33"X82 1/2"	HINGED-PER ORDER	
2668	2	1	2668 L IN	30 "	80 "	32"X82 1/2"	HINGED-PER ORDER	
(30) 4 LITE 1 PANEL 3068	1	1	3068 R EX	36 "	80 "	38 1/2"X83"	EXT. HINGED-DOOR E01	



WINCHESTER MODIFIED

784 SQ. FT. FIRST FLOOR

784 SQ. FT. SECOND FLOOR

1568 TOTAL SQ. FT.

BUILDER-CAYA CAPITAL LLC

28' X 28'

CARDINAL HOMES ®

PROJECT NO 3764

FP. NUMBER

PRINT NO. 219111

> DATE 1/16/19

DRAWN BY:

GKW

SCALE:

3/16" = 1'-0"

2-6-19 PPB 2-14-19 DAA 2-27-19 PPB 03-21-19 JM 03-28-19 JM

FLOOR PLAN

SHEET:

2.0 OF 6

Building Permit - Approved Construction Documents

Under general authority of the Building Code, this approved set of construction documents shall
be kept on the job site at all times and shall not be altered without approval from the Building

Official. This permit does not approve any Electrical, Mechanical or Plumbing work. This approval
does not relieve the builder from complying with manufacturer instructions, Virginia Uniform

Statewide Building Code and City of Blahmond regulations whether noted implied or omitted

FIRE-RESISTANT CONSTRUCTION - EXTERIOR WALLS TABLE R302.1(1)

WALLS- MINIMUM RATING OF 1 HOUR WITH A MINIMUM FIRE SEPARATION DISTANCE <5 FEET.

PROJECTIONS - FIRE-RESISTANCE RATED 1 HR ON THE UNDERSIDE ≥ 2 FEET TO <5 FEET-

OPENING IN WALLS- UNLIMITED WITH A 0 HOUR RATING WITH A MINIMUM FIRE SEPARATION DISTANCE OF 5 FEET.

PENETRATIONS- PENETRATIONS ARE NOT REQUIRED TO BE FIRE RATED WITH A MINIMUM FIRE SEPARATION DISTANCE OF 5 FEET.

NOTE: ALL
CLOSETS
PINE SHELVES
WITH ROD

NOTE:

06/28/2019

ALL EXTERIOR WINDOW & DOOR HEADERS TO BE (3) 2X4 SPF#2 HEADER UNLESS OTHERWISE NOTED -PG 32, BEAM SPANS

NOTE:

NOTE: ALL MATELINE DOOR HEADERS TO

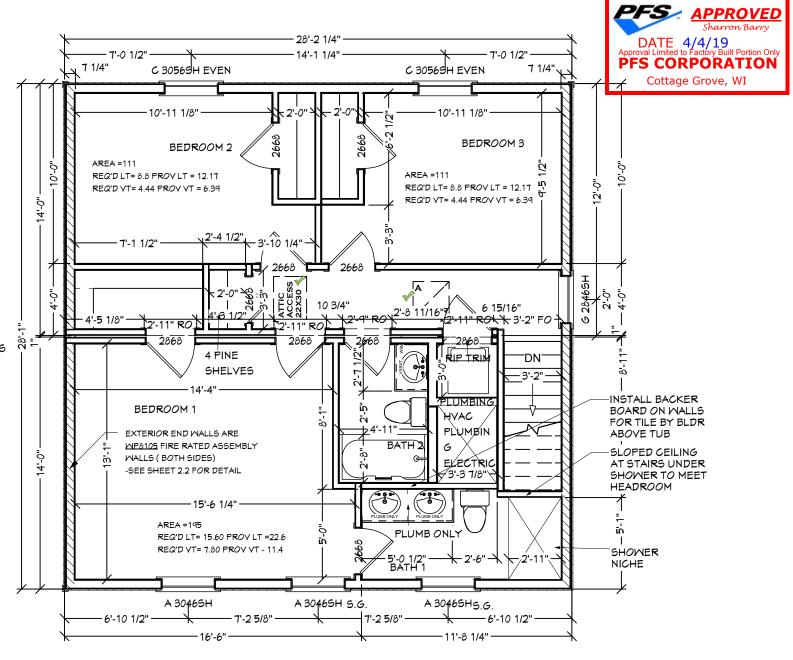
INTERIOR DOORS NOT ON A MARRIAGE LINE BE (2) 2X4 SPF#2 HEADER

HAVE A 2X4 FLAT HEADER -PER MODULE/ NO SPLICE

OTHER HEADER STRUCTURAL SUPPORT -UNLESS OTHERWISE NOTED
OPTIONS MAYBE LISTED ON FLOOR PLAN -PG 2. BEAM SPANS

WINDOW SCHEDULE 2ND FLOOR							
LABEL	QTY	FLOOR	WIDTH	HEIGHT	R/O	DESCRIPTION	
A 3046SH	3	2	36 "	54 "	38 1/2"X57 3/4"	SINGLE HUNG	
C 3056SH EVEN	2	2	36 "	66 "	38 1/2"X69 3/4"	SINGLE HUNG	
G 2846SH	1	2	32 "	54 "	34 1/2"X57 3/4"	SINGLE HUNG	

DOOR SCHEDULE 2ND FLOOR								
LABEL	QTY	FLOOR	SIZE	WIDTH	HEIGHT	R/O	DESCRIPTION	
2868	1	2	2868 L IN	32 "	80 "	35"X82 1/2"	HINGED-PER ORDER	
2668	2	2	2668 L IN	30 "	80 "	32"X82 1/2"	HINGED-PER ORDER	
2668	1	2	2668 R IN	30 "	80 "	33"X82 1/2"	HINGED-PER ORDER	
2668	3	2	2668 R IN	30 "	80 "	32"X82 1/2"	HINGED-PER ORDER	
2668	1	2	2668 R	30 "	80 "	32"X82 1/2"	2 DR. BIFOLD-PER ORDER	
2868	2	2	2868 R IN	32 "	80 "	35"X82 1/2"	HINGED-PER ORDER	



WINCHESTER MODIFIED

784 SQ. FT. FIRST FLOOR

784 SQ. FT. SECOND FLOOR

1568 TOTAL SQ. FT.

BUILDER-CAYA CAPITAL LLC

28' X 28'

CARDINAL HOMES ®

PROJECT NO. 3764

FP. NUMBER

PRINT NO. 219111

> DATE 1/16/19

DRAWN BY: GKW

SCALE:

3/16" = 1'-0"

REVISIONS

1/24/19 GKW

2-7-19 PPB

2-14-19 DAA

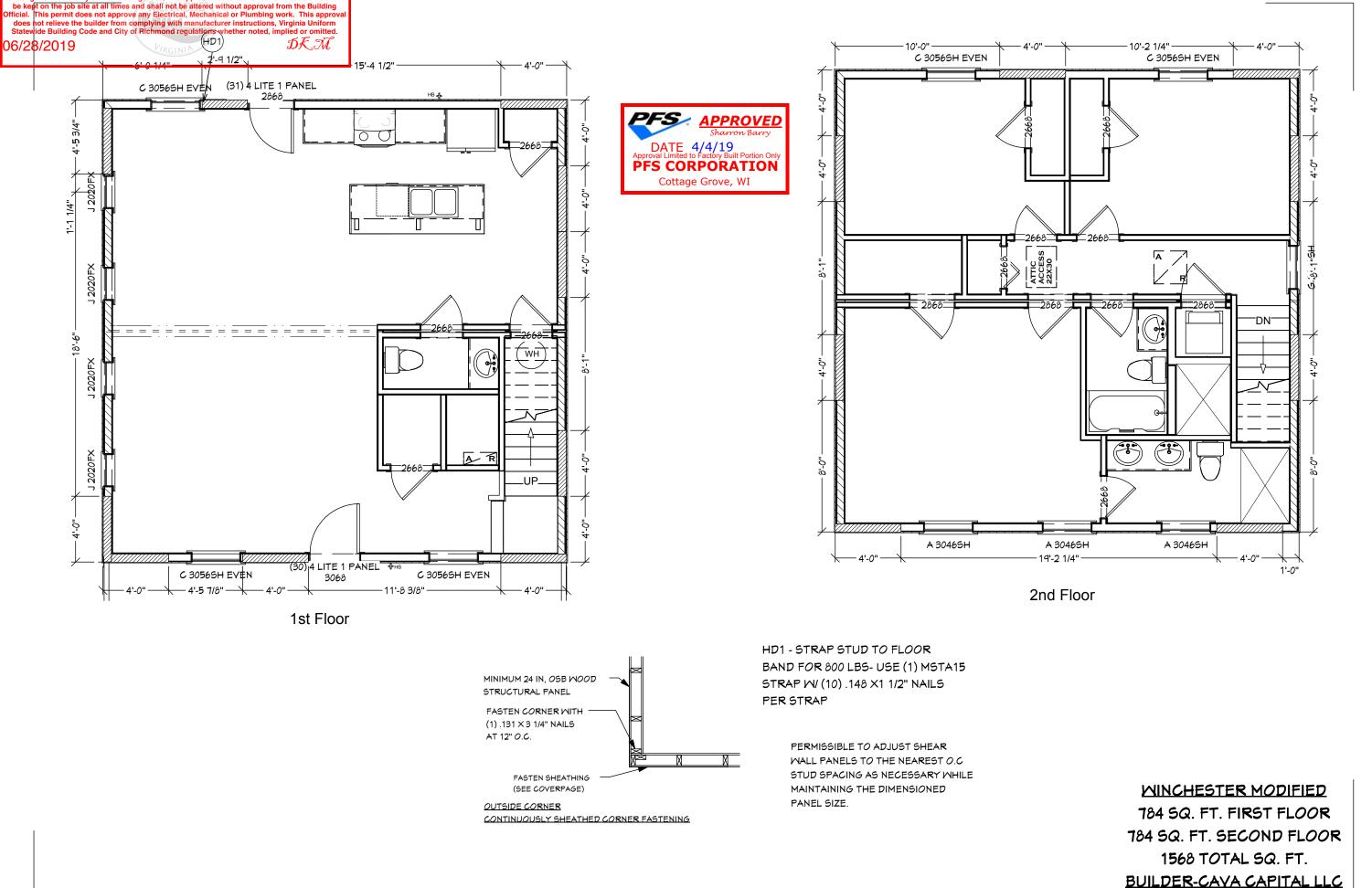
2-27-19 PPB

03-20-19 JM

FLOOR PLAN

SHEET:

2.1 OF 6



CARDINAL HOMES ®

PROJECT NO. 3764

FP. NUMBER

PRINT NO. 219111

DATE 03-21-2019

DRAWN BY:

J. MCCORMICK

SCALE:

3/16" = 1'-0"

REVISIONS

BRACED WALLS

SHEET:

2.3 OF 6

28' X 28'

