INTRODUCED: August 5, 2019

AN ORDINANCE No. 2019-213

To declare surplus and direct the conveyance of a portion of the City-owned real estate known as 601 East Leigh Street, consisting of $171,906\pm$ square feet, for nominal consideration to the Economic Development Authority of the City of Richmond.

Patron – Mayor Stoney

Approved as to form and legality by the City Attorney

PUBLIC HEARING: NOV 12 2019 AT 6 P.M.

THE CITY OF RICHMOND HEREBY ORDAINS:

§ 1. That a portion of the City-owned real estate known as 601 East Leigh Street and identified as Tax Parcel No. N000-0007/001 in the 2019 records of the City Assessor, such portion being hereinafter referred to as the "Property" and being more particularly described as follows: commencing at a set lead hub in the south line of East Leigh Street at its intersection with the east line of North 5th Street; thence following the south right-of-way line

of the said East Leigh Street along a curve to the right having a radius of 708.80

feet for an arc distance of 56.46 feet, a delta of 4°33'49" with a chord bearing

S76°46'21"E for a chord distance of 56.44 feet to a point; thence leaving the south

AYES:	5	NOES:	4	ABSTAIN:	
ADOPTED:		REJECTED:		STRICKEN:	FEB 10 2020

right-of-way line of the said East Leigh Street, S57°20'51"E for a distance of 73.72 feet to a point, said point being the true point and place of beginning; thence \$57°20'51"E for a distance of 3.49 feet to a point; thence along a curve to the right having a radius of 4,934.00 feet for an arc distance of 315.45 feet, a delta of 3°39'47" with a chord bearing S55°30'57"E for a chord distance of 315.40 feet to a point; thence S53°41'04"E for a distance of 30.65 feet to a point along the south right-of-way line of the said East Leigh Street; thence continuing along the south right-of-way of the said East Leigh Street along a curve to the right having a radius of 2,119.25 feet for an arc distance of 20.32 feet, a delta of 0°32'58" with a chord bearing S48°24'43" E for a chord distance of 20.32 feet to a point; thence leaving the south right-of-way line of the said East Leigh Street, S35°49'54"W for a distance of 364.13 feet to a point; thence N54°10'06"W for a distance of 55.83 feet to a point; thence S35°49'54"W for a distance of 60.21 feet to a point; thence N53°37'47"W for a distance of 442.98 feet to a point; thence N36°20'09"E for a distance of 145.05 feet to a point; thence S54°10'06"E for a distance of 127.85 feet to a point; thence N35°49'54"E for a distance of 269.82 feet to the true point and place of beginning, containing 171,906 square feet, more or less,

is hereby declared surplus real estate and directed to be conveyed to the Economic Development Authority of the City of Richmond for nominal consideration for the purpose of facilitating the redevelopment of the area bounded generally by East Leigh Street on the north, North 10th Street on the east, East Marshall Street on the south, and North 5th Street on the west, notwithstanding any provision to the contrary of Chapter 8 of the Code of the City of Richmond (2015), as amended, but otherwise in accordance with Chapter 8 of the Code of the City of Richmond (2015), as amended, the Charter of the City of Richmond (2019), as amended, and the Constitution of Virginia.

§ 2. That the conveyance of the Property shall be conditioned on the satisfaction of all conditions precedent and other conditions applicable thereto set forth in a development agreement authorized by Ordinance No. 2019-____, adopted ______, 20__, hereinafter referred to as the "Development Agreement," and any document referred to in such Development Agreement.

§ 3. That, pursuant to section 8-65(b) of the Code of the City of Richmond (2015), as amended, the Chief Administrative Officer is hereby directed to execute, on behalf of the City, the deed and such documents, all of which must first be approved as to form by the City Attorney, as may be necessary to consummate the conveyance of the Property upon the satisfaction of all conditions for which section 2 of this ordinance provides.

§ 4. This ordinance shall be in force and effect upon adoption.

A TRUE COPY: TESTE: melin D. Ril

City Clerk



CITY OF RICHMOND

O & R REQUEST 4 - 9006 JUL 31 2019

Office of the Chief Administrative Officer

1 2	O&R REQUEST		
DATE:	July 30, 2019	EDITION: 1	RECEIVED
TO:	The Honorable Members of City Council	J M/a lia	JUL 3 1 2019
THROUGH:	The Honorable Levar M. Stoney, Mayor Selena Cuffee-Glenn, Chief Administrative (5- (130/19 00000 510	OFFICE OF THE CITY ATTORNEY
	Sharon Ebert, Deputy CAO, Economic and C		oment
THROUGH:	Lenora G. Reid, Deputy CAO, Finance and A	Administration	
THROUGH:	Jay A. Brown, Director of Budget & Strategi	ic Planning 549	
FROM:	John B. Wack, Director of Finance 9300		
RE:	Ordinances and Resolution Needed for Navy	⁷ Hill Project	
ORD. OR RI	CS. No.		

PURPOSE: To approve a series of ordinances and a resolution associated with the Navy Hill project, in support of the transactions and terms and conditions negotiated with the respective developer. These ordinances and resolutions include the following:

- 1. An ordinance authorizing the execution of the Development Agreement and its attachments, which include, among other things, a Cooperation Agreement concerning the bond financing of public improvements, ground leases for the operation of those public improvements, a Grant Agreement, and a Purchase and Sale Agreement concerning those parcels intended for private development.
- 2. An ordinance creating a City special revenue fund for the incremental City revenues to pay bond and other obligations associated with certain public improvements.
- 3. An ordinance to convey currently City-owned real estate to the City of Richmond Economic Development Authority (EDA).
- 4. An ordinance to convey currently City-owned real estate to the NH District Corporation.
- 5. An ordinance closing or "reconfiguring" portions of rights-of-way for the development.

Page 2 of 4

- 6. An ordinance authorizing the necessary encroachments for the development.
- 7. An ordinance for a zoning text amendment to change the zoning regulations for the CM Coliseum Mall District.
- 8. An ordinance for a zoning map amendment to change the zoning classification of certain parcels in the development.
- 9. An ordinance to designate certain streets associated with the CM Coliseum Mail District as either priority streets or street-oriented commercial streets on the official zoning map.
- 10. A resolution establishing the key funding priorities for the project's revenue surplus.

REASON: The Navy Hill project, as outlined in a series of companion papers and consistent with analyses performed by City staff, the City's financial advisors, and their subcontractors, is anticipated to result in significant community benefits over the course of the next three decades. The City Administration has worked extensively with the City Attorney's Office, the City's outside counsel, and the developer's legal counsel to negotiate positive terms for the City, to be articulated in the related ordinances and agreements.

RECOMMENDATION: The City Administration recommends approval.

BACKGROUND: Staff (along with the City's financial advisors) has reviewed the expected outcomes of the Navy Hill project. Consistent with Sections 2-303 and 2-304 of the City Code, this project is being proposed with significant community benefits that are outlined in the attached Fiscal and Economic Impact Statements. Briefly, the major benefits of the project include the following:

- Creation of thousands of jobs in addition to workforce training opportunities
- Access to more than \$300 million in contracts for emerging small businesses and minority business enterprises
- Establishment of 480 units of affordable housing, with a pathway towards hundreds more
- Creation of a new GRTC transit center in the heart of downtown
- Construction of a new state-of-the art arena (to replace the Coliseum, which opened in 1971) with expanded seat capacity to support tourism
- Preservation and restoration of the historic Blues Armory as a centerpiece of the newly revitalized neighborhood, providing a fresh food market and entertainment opportunities
- Reconnection of the area's street grid, to establish a walkable and vibrant neighborhood linked to a resurgent Jackson Ward
- Development of an estimated 541-room luxury hotel that will complement the larger arena and provide more opportunities for the Greater Richmond Convention Center with a room block agreement
- Creation of new retail and restaurant establishments that will generate tax revenue and provide more shopping options downtown

O&R Request

Page 3 of 4

- Revenue generation and enhanced functionality for the City's parking enterprise, through greater demand, particularly during evenings and weekends
- Receipt of \$15.8 million for publicly owned real estate that will initially be held in escrow and later directed to the City's capital reserve for permanent public improvements after the respective parcels are developed
- Growth in the City's debt capacity through the issuance of non-recourse revenue bonds that will involve neither a general nor a moral obligation of the City for the repayment of principal and interest from other than incremental revenues and the expansion of the annual budget

The Navy Hill project will have an unprecedented positive economic and financial impact on the City and counter the recent decline in activity in the City's core, particularly with the Coliseum being closed and the Blues Armory and Sixth Street Marketplace having been shuttered. The project is expected to have a positive impact on the surrounding areas and support long term growth in real estate values. In order to provide some scope of the project:

- The City has averaged approximately \$30 million per year in minority business participation in recent years, so this project alone is expected to generate 10 years' worth
- The project represents the largest public-private partnership in the City's history, involving an initial private investment of approximately \$900 million, much more significant than any recent year economic development project
- The 480 affordable housing units represent the greatest influx of units in recent years, about double the quantity anticipated from the entire Public Housing Transformation project included in the City's Capital Improvement Program

The surplus from the incremental City revenues from the area defined in the transaction documents are expected to be very significant for the City's general fund budget, particularly after the public-related non-recourse revenue bonds are retired. Accordingly, the City Administration would like to dedicate significant portions of the surplus to key priorities. The Administration proposes the following allocation of the surplus:

- 50% to support Richmond Public Schools;
- 34% for investments in public safety, public works, and other core City services;
- 15% to support housing opportunities and homeless services; and
- 1% for art, history and cultural opportunities.

The allocation of these surplus funds will be incorporated into the annual budgets proposed by the Mayor and adopted by City Council in future years.

FISCAL IMPACT / COST: Incremental City and Navy Hill project revenues are anticipated to approximate \$1.535 billion over the next 30 years.

Page 4 of 4

FISCAL IMPLICATIONS: This series of ordinances and resolution related to the Navy Hill project will dedicate future incremental City revenues for the repayment of non-recourse revenue bond debt issued to fund the public portions of the project, and the requested resolution expresses the intent, non-binding due to constitutional limitations, to use future surpluses from these revenues to fund key priorities of the City.

BUDGET AMENDMENT NECESSARY: No - will impact future year budgets.

REVENUE TO CITY: Approximately \$1.535 billion over the next 30 years.

DESIRED EFFECTIVE DATE: Upon adoption

REQUESTED INTRODUCTION DATE: August 5, 2019

CITY COUNCIL PUBLIC HEARING DATE: September 9, 2019

REQUESTED AGENDA: Regular

RECOMMENDED COUNCIL COMMITTEE: Organizational Development and Planning Commission

CONSIDERATION BY OTHER GOVERNMENTAL ENTITIES: The non-recourse revenue bonds associated with public improvements are to be issued by the EDA, which would also be the recipient of certain properties. In addition, it will be necessary for the Richmond Redevelopment and Housing Authority to transfer certain properties to the City before the City can transfer them to the EDA. Four of the ordinances will require review by the Planning Commission. The Navy Hill Development Advisory Commission will also be reviewing these papers.

AFFECTED AGENCIES: Department of Finance, Economic Development, Planning and Development Review, and other agencies

RELATIONSHIP TO EXISTING ORD. OR RES.: N/A

REQUIRED CHANGES TO WORK PROGRAM(S): Additional volume for Planning and Development Review, verification of incremental revenues by the Department of Finance, oversight of demolition work and installation of new infrastructure by the Departments of Public Works and Public Utilities, debt management by the Economic Development Authority, etc.

ATTACHMENTS: (1) Fiscal and Economic Impact Statement & Related Analysis prepared by Davenport & Company and (2) Staff Report prepared by the Department of Planning and Development Review.

STAFF:	John Wack, Director of Finance	646-5776
	Matthew Welch, Senior Policy Advisor	646-5874



Member NYSE | FINRA | SIPC

North of Broad/Downtown Neighborhood Redevelopment Project Fiscal and Economic Impact Statement & Related Analysis





July 30. 2019

_
2
÷
UT I
Ē
σ
Ō
t
_
-



required by City Code to be submitted to City Council upon the introduction of Ordinances for The enclosed information provides the Fiscal and Economic Impact Statements that are the North of Broad Project/Downtown Neighborhood Redevelopment Project.

- Contains the Fiscal Impact Statement required by City Code Section 2-303 and related financial analysis. Section A:
- Contains the Economic Impact Statement required by City Code Section 2-304 and related financial analysis. Section B

DAVENPORT & COMPANY -

July 50, 2019

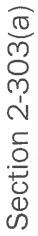
-1





DAVENPORT & COMPANY

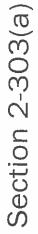
CI.





- The sources of information, assumptions and methodologies used to reach the conclusions set forth in the fiscal impact statement. a
- The primary sources of the information within this statement include:
- Financial projections and analyses for the North of Broad Project (the "Project") provided by the Respondent in the initial proposal and as modified during the course of negotiations;
- Independent third party review by Hunden Strategic Partners and their Analysis dated October 31, 2018; and
- Analysis performed by City staff; and
- Analysis performed by Davenport & Company LLC, Financial Advisors to the City of Richmond enclosed herein.

DAVENPORT & COMPANY ---





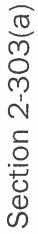
- The sources of information, assumptions and methodologies used to reach the conclusions set forth in the fiscal impact statement. (e
- Based on the Financial projections and analyses for the North of Broad Project (the "Project") provided by the Respondent in the initial proposal and as modified during the course of negotiations and the Hunden Analysis, the proposed project is anticipated to generate the following revenues to the City:
- <u>Conservative estimate of change to Total Revenue Estimates based on Revised Development Plan as of July</u> As Presented 2019.

	AS Presented	CULTENT as of
	Nov-18	Jul-19
	Project @ 100%	Project @ 100%
	Amount (\$ Millions)	Amount (\$ Millions)
Increment/Project Revenues	\$1,233.0	\$1,086.0
<u>Hunden Uplift Revenues</u>	459.4	404.6 (2)
Subtotal Increment/Project Revenue	\$1,692.4	\$1,490.6
1.5% Meals Tax to RPS	34.4	28.2
Sale Proceeds from Land	<u>0.0</u>	<u>15.8</u>
Total Revenues	\$1,726.8	\$1,534.6

- revenue produced in the Development Area from meal taxes (excluding 1.5% set aside to school investment), retail sales and use taxes, Increment/Project Revenues consist of the following 1) incremental real estate taxes in the Increment Financing Area; 2) incremental limited lodging taxes, license taxes, and admission taxes; 3) limited Net Parking Revenues from parking meters in the Increment Financing Area and certain off-street parking facilities; and 4) Sponsorship Revenues. I
- (1) Changes are a result of revised Project components, exclusion of Block P, and towered Dominion Tower valuation of \$245 Million per new tower from Developer.
 - Pro rota estimate based on 88.1% (\$1,086/\$1.233) of Hunden Uplift calculated by Hunden in its Analysis dated October 31, 2018. 6
- Except as noted all revenue estimates are from Municap/Developer.

DAVENPORT & COMPANY -

0107 OF 2010





- a) The sources of information, assumptions and methodologies used to reach the conclusions set forth in the fiscal impact statement.
- The table below shows Surplus to the City (Total Revenues after repayment of Revenue Bond Debt Service):
- Conservative estimate of change to Surplus based on Revised Development Plan as of July 2019.

Current as of

As Presented

	Nov-18	Jul-19 (1)
	Project @ 100%	Project @ 100%
	Amount (\$ Millions)	Amount (\$ Millions)
Increment/Project Revenues	\$1,233.0	\$1,086.0
<u>Hunden Uplift Revenues</u>	459.4	<u>404.6</u> ⁽²⁾
Subtotal Increment/Project Revenue	\$1,692.4	\$1,490.6
1.5% Meals Tax to RPS	34.4	28.2
Sale Proceeds from Land	<u>0.0</u>	<u>15.8</u>
Total Revenues	\$1,726.8	\$1,534.6
acc. Daht Cantina	(E24 6) (3)	
Less. L'eul Jei Vice		14/0.01

(1) Changes are a result of revised Project components, exclusion of Block P, and lowered Dominion Tower valuation of \$245 Million per new tower from Developer.

\$1,058.6

\$1.205.2

Surplus to the City

12) Pro-rata estimate based on 88.1% (\$1,086/\$1,233) of Hunden Uplift calculated by Hunden in its Analysis dated October 31, 2018,

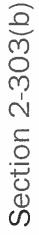
(3) Assumes acceleration of the Revenue Bonds (repaid in approximately 18 years).

(4) Assumes acceleration of the Revenue Bonds (repaid in approximately 21 years).

- Except as noted all revenue estimates are from Municap/Developer.

DAVENPORT & COMPANY -

hih .40, 2019





- City's current debt capacity and how the City's current debt capacity is expected to change if the Council approves A debt capacity schedule, if debt is a funding mechanism. In addition, the debt capacity schedule shall show the the proposed ordinance to which the fiscal impact statement relates for adoption or amendment. (q
- of the Project. The City will have no obligation, affiliation or commitment with respect to the funding and The Private Investment in the Project approximates \$1,300,000,000 and will be raised by the Developer repayment of the Private Investment.
- contemporaneously with the New Arena construction that will be used to build affordable and market-The Developer has programmed an approximately \$900,000,000 Private Investment to be funded rate residential units, a new convention center hotel, and retail & office space. T
- These investments, as outlined on the next page will only add to the City's taxable real estate assessed valuation, which in turn, will add to the City's overall Debt Capacity. I


July 30, 2019

(cont.)
$\widetilde{\mathbf{O}}$
\mathbb{X}
$\tilde{\mathbf{O}}$
Ő
က္
ς'
ection
S

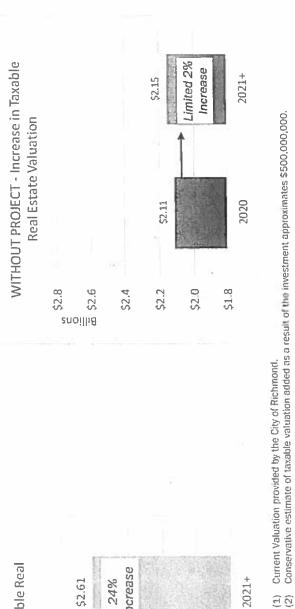


ਜ਼.
õ
0,000(0
Č.
ğ
Ő,
Q
9
2
6
Ś
fe
Ŋ
ci n
ô
d
de
rea
A
1
ē
Ε
9
Ö
-
_Б
Ŧ
<u> </u>
C
.0
<u>o</u>
lu
Ś
fe
tat
St
1.1
al
ð
le Real E
- He
ac
X
Taxable
The .
ЧЦ
8

- WITH THE PROJECT:
- The initial \$900,000,000 Private Investment⁽²⁾ in the Increment Area conservatively increases the Taxable Real Estate by approximately 24% to upwards of \$2,600,000,000.
- Immediate benefits of Private Investment include:
- New neighborhood with affordable housing;
 - New Convention Center Hotel;
- New retail and commercial space;
- New Office space;
- New Arena, renovated Blues Armory and Infrastructure improvements.



- WITHOUT THE PROJECT:
- The growth of the \$2,100,000,000 taxable Real Estate Valuation in the Increment Area may be expected to approximate 2% or lower due to blighted areas that may need direct City investment in the future.
- No immediate benefits of Private Investment.
- If Private Investment is done on a piecemeal basis, direct City incentives for individual components may be required.



DAVENPORT & COMPANY -


0102-02 AHE

ţ-





The Taxable Real Estate Valuation in the Increment Area approximates 41% of the total acreage in the Increment Area.



DAVENPORT & COMPANY ----

Web. 40. 2019



millions of recurring annual revenues that will be incorporated into the City's recurring Operating Budget. Approval of the Project is expected to increase the City's debt capacity through the addition of tens of

- Davenport's analysis of the impact of the Project on the City's Cumulative Debt Capacity over 30 Years incorporates the following Scenarios:
- 1. No Project (Base Case).
- Total Project approximating \$1,300,000,000 of Private Investment is completed and the Project performs as projected. с.
- Note: Depending on the fund accounting of the recurring revenues that will come to the City as a result of the Project, the City's Debt Policy Guidelines may need to be adjusted to appropriately incorporate the surplus revenues into the City's policy calculations. 1

0102 JON 7019



		<u>Scenario 1</u>	Scenario 2
		No Project	Project Completed
	\$Millions	(Base Case)	projected
	Real Estate Tax Revenue		
	Taxable Project Components	\$0.0	\$281.2
	Expanded Increment District	308.4	308.4
· · ·	Subtotal Real Estate Tax Revenue	\$308.4	\$589.6
The table on this page shows the	Sales Tax Revenue	0.0	59.3
total 30 year revenue estimates for	Meals Tax Revenue (6.0%)	0.0	112.7
	Lodging Tax Revenue	0.0	84.8
uie Fiuject alla illorentent Area as	BPOL Tax Revenue	0.0	12.2
well as total estimated debt	Admissions Tax	0.0	35.4
service related Non-Recourse	Arena Revenue(1)	0.0	122.1
	Other Revenue(2)	0.0	69.9
Reveilue Duria Debl Service IUI	Estimated Hunden Uplift(3)	0'0	404.6
Scenarios 1 and 2.	Subtotal Increment/Project Revenues	\$308.4	\$1,490.6
	Additional 1.5% Meals Tax for Schools	0.0	28.2
Except as noted all revenue estimates are from	Sale Proceeds from Land	0.0	15.8
MURICARY DREVERSIBLE.	Total Revenue	\$308.4	\$1,534.6
	Less : Total Revenue Bond Debt Service	0.0	(476.0)
	Surplus (Net Revenue to the City after Debt Service)	\$308.4	\$1,058.5

(1) Source: Municap/Developer: Comprised of Arena generated tax revenues and sponsorships.

(2) Source: Municap/Developer: Armory generated tax revenues and parking revenue.


(3) Pro-rata estimate based on 88.1% (\$1,086/\$1,233) of Hunden Uplift calculated by Hunden in its Analysis dated October 31, 2018.

DAVENPORT & COMPANY -

July 30, 2019



The graph shows the impact of the Project on the City's Cumulative Debt Capacity over 30 Years under the following Scenarios:



Based on City's 10% Debt Service vs. Budget Policy and 2% Growth assumption.

Cumulative Debt Capacity over 30 Years represents the amount of debt that can be borrowed by the City over the projected time frame of 30 years and still be in compliance with all City Debt Management Policies.

NR. SOL2019



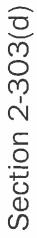
- Key Observations:
- The City has approximately \$1,970,000,000 of Cumulative Debt Capacity over the 30 year time frame with no Project Base Case (Scenario 1).
- If the Project's total \$1,300,000,000 Private Investment is completed as proposed and performs as projected, then the City's Cumulative Debt Capacity is estimated to increase by \$50,000,000 (or 2.5%) over 30 years (Scenario 2).





- A comparison of funding and financing options available, including, but not limited to, expenditures from City funds, the issuance of general obligation bonds, and the issuance of revenue bonds. 6
- Recourse Revenue Bonds that will be supported and repaid by incremental revenues generated from the The Public Portion (i.e. Arena) of the Project will be funded from approximately \$350 Million of Nondesignated Increment Financing Area (the "Increment Area"), which will be subject to appropriation.
- repayment of principal and interest from other than incremental revenues. As a result, in the event that incremental revenues of the Increment Area are insufficient, the City will have no obligation to repay the debt service. The risk of repayment will be borne by the investors (i.e. purchasers of the Non-Recourse Revenue Bonds will not involve a general nor moral obligation of the City for the Non-Recourse Revenue Bonds). I.
- The issuance and repayment of the Non-Recourse Revenue Bonds will not affect the City's debt capacity.
- The Public Portion of the Project will be undertaken contemporaneously with the programmed \$900,000,000 of Private Investment by the Developer.
- and will not be undertaken, as either of those approaches would have a significantly negative impact on The issuance of bonds with the general obligation or moral obligation of the City is not recommended the City's debt capacity for schools and other facilities and operational budget.

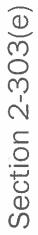
Mile 30 2019





- property values of any real estate transferred, incentives provided, or infrastructure improvements made to facilitate amount, value and source, as applicable, of each public and private investment, including, but not limited to, any A detailed cost analysis, including, but not limited to, costs to the City and private funding, and a listing of the the economic development project. 6
- The Public Portion of the Project will be funded from Non-Recourse Revenue Bonds that will be secured by and repaid from incremental revenues of the Increment Area.
- In the event that incremental revenues of the Increment Area are insufficient, the City will have no obligation to repay the Non-Recourse Revenue Bond debt service from any other sources.
- The City is not undertaking any other public infrastructure improvements or providing any other equity or cash incentives associated with the Project.

July 30, 2019



6

D

Scenario 2

Scenario 1

A Projected revenue and expenditure	
estimates attributable to the City, as a	
result of the proposed ordinance for	
adoption or amendment, if it is approved,	\$Millions
covering at least the next ten fiscal years,	Taxable Pr
including, but not limited to, debt	Expanded
repayment, new tax revenue, ownership,	Sales Tax Re
management, and maintenance costs, and	Meals Tax R
additional service delivery costs for police	Lodging 10X BPOL Tax Ri
and fire protection services and refuse	Admissions
	Arena Revel
conection services.	Other Reven
	Estimated H
	Subtotal Inc
The table on this page shows the	Additional

- The table on this page shows the projected revenue estimates generated as a result of the Project, related Non-Recourse Revenue Bond debt service related to the Public Portion of the Project and other revenue/expenditure estimates over 30 years.
- Except as noted all revenue estimates are from Municap/Developer.

\$Millions	No Project (Base Case)	Project Completed and performs as projected
Real Estate Tax Revenue		
Taxable Project Components	\$0.0	\$281.2
Expanded Increment District	308.4	308.4
Subtotal Real Estate Tax Revenue	\$308.4	\$589,6
Sales Tax Revenue	0.0	29,3
Meals Tax Revenue (6.0%)	0.0	112.7
Lodging Tax Revenue	0.0	84.8
BPOL Tax Revenue	0.0	12.2
Admissions Tax	0'0	35.4
Arena Revenue(1)	0.0	122.1
Other Revenue(2)	0.0	6.9.0
Estimated Hunden Uplitt(3)	0.0	404.6
Subtotal Increment/Project Revenues	\$308.4	\$1,490.6
Additional 1.5 Meals Tax for Schools	0 0	28.2
Sale Proceeds from Land	0.0	15.8
Total Revenue	\$308.4	\$1,534.6
Less Total Revenue Bond Debt Service	0.0	(476.0)
Surplus (Net Revenue to the City after Debt Service)	\$308.4	\$1.058.5
Less: Incremental Costs(4)		
Public Works		(\$0.4)
Police		(21.0)
Fire,/Emergency		(1.1.1)
Richmond Public Schools		*
Community Wealth Building		(0.2)
Justice Services		(3.9)
Finance		(3.6)
Economic Development		(1.4)
Planning and Development		(2.0)
Net Revenue to the City After Debt Service/Incremental Costs		\$984.9

(1) Source: Municap/Developer, Comprised of Arena generated tax revenues and sponsorships.

(2) Source: Municap/Developer: Armory generated tax revenues and parking revenue.

(3) Pro-rata estimate based on 88.1% (\$1,086/\$1,233) of Hunden Uplift calculated by Hunden

in its Analysis dated October 31, 2018.

(4) Source: City of Richmond.

** Dependent on number of students attributable to the Project.

넑





- The New Arena and Blues Armory will be managed by third party operators and the City is not going to be responsible for any construction cost overruns or subsidies for operations.
- Public Works: \$400,000 One-time Costs / \$0 Recurring Annual Costs
- The Department of Public Works (DPW) attributes \$300,000 in additional demolition inspection services related to the project, which would be spread out over multiple years.
- equipment and supplies from the Public Safety building, and potentially additional recurring costs for DPW would also incur one-time costs of approximately \$100,000 related to moving facilities storage if rented space is needed. I
- DPW anticipates that refuse collection services wouldn't be significantly impacted, as the new businesses and apartment buildings wouldn't be receiving that service from the City. I
- DPW expects the project to generate significant additional net revenues for the Parking Enterprise fund. I
- dramatically with the closing of the Coliseum, the project will have a positive long term impact. Given that special event revenues (typically in the evenings and on weekends) have declined

hdv 30, 2019





- Police Department: \$0 One-time Costs / \$700,000 Recurring Annual Costs
- Richmond Police Department (RPD) indicates that approximately 10 additional Police Officers will need to be added incrementally over the course of the project's development (over several years).
- The RPD estimate for 10 total positions is based on projected call and service volume related to residential and commercial development, along with the new arena.
- The total RPD service cost impact, once the project is completed, is approximately \$700,000 in recurring annual expenses.
- Fire and Emergency Services: \$5,550,000 One-time Costs / \$1,186,000 Recurring Annual Costs
- While the Navy Hill project wouldn't be the sole driver of a need for a fire station in the downtown area, it would increase and accelerate that need.
- The Fire and Emergency Services Department estimates the one-time cost for a new fire station at \$5,000,000, plus \$550,000 for apparatus.
- In order to staff a new fire station, the annual recurring costs for 18 additional FTEs are estimated at \$1,186,000

MAN 30, 2019





- Richmond Public Schools: \$0 One-time Costs / Per Student Recurring Annual Costs Depending on Number of Students attributable to Project
- Based on the FY2020 budget, RPS has indicated that the approximate local cost per enrolled student for operations is \$7,088.
- As an example, if the project results in 300 additional students being enrolled, the annual cost would be \$2,126,400 at completion of the Project.
- The additional students would be enrolled incrementally as housing units are completed over the course of multiple years.
- Community Wealth Building: \$200,000 One-time Costs / \$0 Recurring Annual Costs
- It would be beneficial to City residents living in poverty to be trained in hospitality and construction trades careers so that they are prepared to obtain the new jobs that will be available due to the Project.
- To facilitate an economic development training project the City would need to provide \$50,000 per year for four years.





- Justice Services: \$1,000,000 One-time Costs / \$95,000 Recurring Annual Costs
- Justice Services Day Reporting staff would need to vacate the Public Safety building prior to demolition and construction occurring on that parcel.
- In order to cover moving expenses and retrofit/renovate another facility for their operations, Justice Services estimates the first year costs at approximately \$1 million, with recurring rent and utilities expenses of \$95,000 per year in subsequent years.
- Social Services: To be Determined
- The Department of Social Services (DSS) would need to vacate the Marshall Plaza facility during the latter years of the Project construction. T
- Prior to and separate from the project, DSS has been working on a long-term solution to consolidate customer services.
- Given that the long term debt for the Marshall Plaza facility will be paid off in October 2020, a solution will be needed to mitigate potential State revenue loss to the City. I

Mdv 10, 2019

(cont)
(e)
3
303
1
\sim
U
cti
S O O



- Finance: \$0 One-time Costs / \$120,000 Recurring Annual Costs
- Increment Area Financing revenues and manage the debt service reporting requirements for the non-The Finance Department would need an estimated 1.5 FIEs to assist in tracking/verifying the recourse revenue bonds issued by the Economic Development Authority. T
- These new positions would cost approximately \$120,000 per year
- Economic Development: \$0 One-time Costs / \$47,000 Recurring Annual Costs
- The Department of Economic Development would need an additional .5 FTE to monitor compliance to matters related to the issuance of the non-recourse revenue bonds, and provide business attraction the development agreement, serve as the liaison to the Economic Development Authority for all marketing support for the project. I.
- This new position would cost approximately \$47,000 per year. ŀ
- Planning and Development: \$510,000 Recurring Annual Costs for 4 years.
- The Department of Planning and Development would need an additional 6 FTEs to handle the number of large scale projects all underway at the same time. l
- Each new position would cost approximately \$85,000.

DAVENPORT & COMPANY





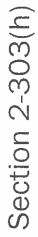
- Subsequent actions that may affect future revenue and expenditures if the proposed ordinance authorizes spending, including, but not limited to, the City's full fiscal obligation, ownership, management and maintenance. Ð
- As this project is anticipated to have a significant impact over the next thirty years, incremental changes will need to be incorporated into the annual budgets adopted by City Council, as revenues grow, new housing units are established, etc.
- The Arena and Blues Armory are expected to be owned by the Economic Development Authority and managed by (private) third parties.
- Arena: the tenant is responsible for maintenance and upkeep of the facility. Such maintenance will be paid from funds provided by the tenant and incremental revenues generated by the Project.
- Blues Armory: the tenant will be responsible for maintenance of the facility from its own funds.

July 30. 2019





- A description of any variables that may affect revenue and cost estimates. 3
- Variables that may affect revenue and cost estimates include:
- Interest rates in effect when the public revenue bonds are sold;
- The timing of the completion of construction of public and private improvements; and
- Major changes in the national and/or local economy, which impact the ultimate cost of the various capital improvements and anticipated revenues.
- As a safeguard against uncertainty of the cost of capital improvements, there will be Guaranteed Maximum Price contracts for construction of the Public Portion of the Projects (New Arena and Infrastructure).





h) An estimate of the staff time and staff costs needed to implement the proposed ordinance.

Development Review, among others, will be needed to assist with the issuance of public revenue bonds, tracking and disbursement of Increment Area Financing revenues, permitting, etc. Minor increases are Staff time from the City Attorney's Office, Economic Development, Finance, and Planning and anticipated for future years above baseline service levels.

MANUTES, 2019





- An explanation of how the addition of new staff, if any, and responsibilities would increase costs and affect other duties. 0
- See response to Section 2-303(e) for estimated staffing impact and cost.

Section 2-303(j) Davenport Sensitivity Analysis of Impact on **Cumulative Debt Capacity**



- Ranges of revenue or expenditures that are uncertain or difficult to project. 2
- Davenport's Sensitivity Analysis of the impact of the Project on the City's Cumulative Debt Capacity over 30 Years incorporates the following Scenarios:
- As previously presented under 2-303(b):
- 1. No Project (Base Case).
- Total Project approximating \$1,300,000,000 of Private Investment is completed and the Project performs as projected. ц И
- Sensitivity Scenarios shown under this section:
- 3. Project performs at two-thirds of projections.
- Project performs at break even or approximately 46% of projections. 4.

Section 2-303(j)(cont.) Davenport Sensitivity Analysis of Impact on Cumulative Debt Capacity



- Ranges of revenue or expenditures that are uncertain or difficult to project. 3
- The table on this page shows sensitivity scenarios on the total 30 year revenue estimates for the Project and Increment Area as well as total estimated debt service related Non-Recourse Revenue Bond Debt Service.

Scenario 4

Scenario 3

Scenario 2

Scenario 1

No Project and performs as two-thirds (i.e. 67%) (Base Case) projected of projections \$0.0 \$281.2 \$188.4 \$0.0 \$281.2 \$188.4 \$0.0 \$281.2 \$188.4 \$308.4 \$308.4 \$308.4 \$308.4 \$308.4 \$308.4 \$308.4 \$559.6 \$496.8 0.0 \$112.7 75.5 0.0 \$112.7 75.5 0.0 \$112.7 70.1 0.0 \$122.1 70.1 0.0 \$122.1 70.1 0.0 \$122.1 70.1 0.0 \$122.1 70.1 0.0 \$122.1 70.1 0.0 \$122.1 70.1 0.0 \$122.1 70.1 \$35.4 \$1.00.5 146.8 0.0 \$122.1 70.1 \$308.4 \$1.490.6 \$1.1.00.5 0.0 \$28.2 18.8 0.0 \$15.8		3	Project Completed	Project performs at	Project performs at Breakeven (i.e.
(Base Case) projected of projections \$0.0 \$281.2 \$188.4 \$0.0 \$281.2 \$188.4 \$308.4 \$308.4 \$308.4 \$50.0 \$589.6 \$496.8 \$50.0 \$112.7 75.5 0.0 \$112.7 75.5 0.0 \$112.7 75.5 0.0 \$112.7 75.5 0.0 \$12.2 \$149.6 0.0 \$12.2 \$1.70.1 0.0 \$12.2.1 70.1 0.0 \$12.2.1 70.1 0.0 \$12.2.1 70.1 0.0 \$12.2.1 70.1 0.0 \$28.9 \$1.490.6 \$12.8 \$1.22.1 70.1 0.0 \$28.2 \$1.490.6 0.0 \$28.2 \$1.53.4 0.0 \$28.2 \$1.53.4 \$35.4 \$1.5.8 \$1.5.8 \$35.4 \$1.5.8 \$1.5.8 \$35.4 \$1.22.1 \$1.22.1 \$35.4 \$1.22.1 \$1.22.1 \$35.4 \$1.22.1 \$1.22.1 \$35.4 \$1.22.1 \$1.5.3 \$35.4 \$1.5.8 \$1.5.8 \$35.4 \$1.5.8 \$1.5.8<		No Project	and performs as	two-thirds (i.e. 67%)	46%)
\$0.0 \$281.2 308.4 \$281.2 308.4 \$589.6 \$308.4 \$589.6 0.0 59.3 0.0 112.7 0.0 84.8 0.0 112.2 0.0 122.1 0.0 122.1 0.0 404.6 \$1.490.6 \$1.490.6 \$1.530.8 \$1,534.6 \$1.534.6\\ \$1.534	\$Millions	(Base Case)	projected	of projections	of projections
\$0.0 \$281.2 308.4 308.4 308.4 308.4 308.4 308.4 308.4 308.4 308.4 5589.6 0.0 59.3 0.0 112.7 0.0 84.8 0.0 84.8 0.0 112.2 0.0 84.8 0.0 35.4 0.0 35.4 0.0 35.4 0.0 35.4 0.0 122.1 0.0 404.6 514 51.490.6 \$10.0 122.1 0.0 122.1 0.0 122.1 0.0 122.1 0.0 122.1 0.0 122.1 0.0 125.4 51.5 \$105.5 * 10	Real Estate Tax Revenue				
308.4 308.4 308.4 308.4 \$589.6 30.0 59.3 0.0 59.3 0.0 59.3 0.0 112.7 0.0 84.8 0.0 112.7 0.0 35.4 0.0 35.4 0.0 35.4 0.0 35.4 0.0 122.1 0.0 404.6 \$35.4 0.0 69.9 0.0 404.6 \$31.7 0.0 122.1 0.0 404.6 \$31.7 0.0 122.1 0.0 125.8 0.0 404.6 \$31.5 30.8 4 \$31.5 34.6 \$31 \$30.8 4 \$31.5 34.6 \$31.5 \$31.5 \$31.	Taxable Project Components	\$0.0	\$281.2	\$188.4	\$127.9
\$308.4 \$589.6 0.0 59.3 0.0 59.3 0.0 112.7 0.0 84.8 0.0 84.8 0.0 112.7 0.0 34.8 0.0 122.1 0.0 122.1 0.0 69.9 0.0 404.6 \$35.4 90.0 0.0 28.2 0.0 28.2 0.0 15.8 0.0 15.8 0.0 15.8 0.0 15.8 0.0 15.8 0.0 15.8 0.0 15.8 0.0 15.8 0.0 15.8	Expanded Increment District	308.4	308.4	308.4	308.4
0.0 59.3 0.0 112.7 0.0 84.8 0.0 84.8 0.0 35.4 0.0 122.1 0.0 122.1 0.0 69.9 0.0 404.6 \$1,490.6 \$1 0.0 15.8 0.0 15.8 0.0 15.8 0.0 15.8 0.0 15.8 0.0 15.8	Subtolal Real Estate Tax Revenue	\$308.4	\$589.6	\$496.8	\$436.4
0.0 112.7 0.0 84.8 0.0 84.8 0.0 35.4 0.0 122.1 0.0 404.6 0.0 404.6 5308.4 \$1,490.6 \$1 0.0 15.8 0.0 15.8 0.0 15.8 0.0 (476.0) \$308.4 \$1,534.6 \$1 \$308.4 \$1,534.6 \$1\\ \$308.4 \$1,534.6 \$1\\ \$300.6 \$1,534.6 \$1\\ \$300.6 \$1,534.6 \$1\\ \$300.6 \$1,534.6 \$1\\ \$300.6 \$1\\ \$400.6 \$1\\ \$40	Sale, Tax Revenue	0.0	59.3	39.8	27.0
0.0 84.8 0.0 12.2 0.0 35.4 0.0 35.4 0.0 122.1 0.0 404.6 \$308.4 \$1,490.6 \$1 0.0 404.6 5308.4 \$1,490.6 \$1 0.0 15.8 0.0 15.8 0.0 15.8 0.0 (476.0)	Meets Tax Revenue (6.0%)	0.0	112.7	75.5	51.3
0.0 12.2 0.0 35.4 0.0 122.1 0.0 69.9 0.0 404.6 \$308.4 \$1,490.6 \$1 0.0 28.2 0.0 15.8 0.0 15.8 0.0 15.8 \$1,534.6 \$1 \$208.4 \$1,534.6 \$1 \$208.4 \$1,534.6 \$1 \$208.4 \$1,534.6 \$1 \$208.4 \$1,534.6 \$1 \$208.4 \$1,534.6 \$1 \$20.6 \$1 \$2 \$20.6 \$20.6 \$2 \$20.6	Ludging Tax Revenue	0.0	84.8	56.8	38.6
0.0 35.4 0.0 122.1 0.0 69.9 0.0 404.6 \$308.4 \$1,490.6 \$1 0.0 28.2 0.0 15.8 0.0 15.8 0.0 (476.0) \$308.4 \$1,534.6 \$1 \$308.4 \$1,534.6 \$1 \$308.4 \$1,534.6 \$1	ВРОС Тах Веvenue	0.0	12.2	8.1	5.5
0.0 122.1 0.0 69.9 0.0 404.6 \$308.4 \$1,490.6 \$1 0.0 15.8 0.0 15.8 0.0 15.8 0.0 (476.0) \$308.4 \$1,534.6 \$1 \$308.4 \$1,534.6 \$1 \$308.4 \$1,534.6 \$1	Administons Tax	0'0	35.4	35.4	35.4
0.0 69.9 0.0 404.6 \$1 \$308.4 \$1,490.6 \$1 0.0 28.2 0.0 15.8 \$308.4 \$1,534.6 \$1 \$308.4 \$1,534.6 \$1 \$308.4 \$1,534.6 \$1	Arma Revenue(1)	0.0	122.1	70.1	36.3
0.0 404.6 \$308.4 \$1,490.6 \$1 0.0 28.2 0.0 15.8 \$308.4 \$1,534.6 \$1 \$308.4 \$1,534.6 \$1 \$308.4 \$1,534.6 \$1 \$308.4 \$1,534.6 \$1	Other Revenue(2)	0.0	69.9	46.8	31.8
\$308.4 \$1,490.6 \$1 0.0 28.2 0.0 15.8 \$308.4 \$1,534.6 \$1 \$308.4 \$1,534.6 \$1 *308.4 \$1,534.6 \$1	Estimated Hunden Uplift(3)	0.0	404.6	271.1	184.1
0.0 28.2 0.0 15.8 \$308.4 \$1,534.6 \$1 0.0 (476.0) *308.4 *1058.5	Subtotal Increment/Project Revenues	\$308.4	\$1,490.6	\$1,100.5	\$846.3
0.0 15.8 \$308.4 \$1,534.6 \$1 0.0 (476.0) *308.4 \$1 058.5	Additional 1.5% Meals Tax for Schools	0.0	28.2	18.9	12.8
\$308.4 \$1,534.6 \$1 0.0 (476.0) *308.4 \$1.058.5	Sale Proceeds from Land	0.0	15.8	15.8	15.8
0.0 (476.0) #308 A #1058 5	Total Revenue	\$308.4	\$1,534.6	\$1,135.2	\$874.9
# 308 A # 1058 5	Less :Total Revenue Bond Debt Service	0.0	(476.0)	(530.6)	(566.1)
C'0CO'TA +'0COA	Surplus (Net Revenue to the City after Debt Service)	\$308,4	\$1,058.5	\$604.5	\$308.8

(1) Source: Municap/Developer: Comprised of Arena generated tax revenues and sponsorships.

(2) Source: Municap/Developer: Armory generated tax revenues and parking revenue.

(4) Pro-rate estimate based on 88.1% (\$1,086/\$1,233) of Hunden Uplift calculated by Hunden

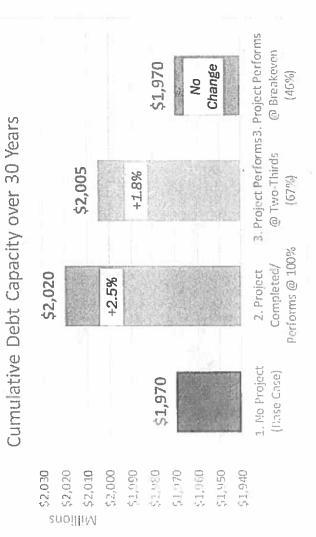
in its Analysis dated October 31, 2018.

■ Except as noted all revenue estimates are from Municap/Developer. DAVENPORT & COMPANY ______

DAVENPORT & COMPANY

Section 2-303(j)(cont.) Davenport Sensitivity Analysis of Impact on Cumulative Debt Capacity





Based on City's 10% Debt Service vs. Budget Policy and 2% Growth assumption.

Cumulative Debt Capacity over 30 Years represents the amount of debt that can be borrowed by the City over the projected time frame of 30 years and still be in compliance with all City Debt Management. Policies. Section 2-303(j)(cont.) Davenport Sensitivity Analysis of Impact on Cumulative Debt Capacity



- Key Observations:
- The City has approximately \$1,970,000,000 of Cumulative Debt Capacity over the 30 year time frame with no Project Base Case (Scenario 1).
- projected, then the City's Cumulative Debt Capacity is estimated to increase by \$50,000,000 (or 2.5%) - If the Project's total \$1,300,000,000 Private Investment is completed as proposed and performs as over 30 years (Scenario 2).
- Assuming the Project's Private Investment is limited to the initial \$900,000,000 investment and the Project performs at 67% of projections, then the City's Cumulative Debt Capacity is estimated to increase by \$35,000,000 (or 1.8%) over 30 years (Scenario 3).
- The Project would have to perform at 46% of projections (Scenario 4) to be break even with Scenario 1.
- If the Project is break even, then the revenues to the City and the City's Cumulative Debt Capacity is projected to remain the same as doing no Project under Scenario 1.

GTOU DE NH

Section 2-303(j)(cont.) Davenport Sensitivity Analysis of Projected	Revenue and Expenditure estimates attributable to the City	
Section 2-30	Revenue and	A DESCRIPTION OF A DESC



ŧ

		Cronario 1	Cronsrin 9	Construction D	Conneria A
		***			Project performs at
			Project Completed	Project performs at	Breakeven (i.e.
		No Project	and performs as	two-thirds (i.e. 67%)	46%)
	\$Millions	(Base Case)	projected	of projections	of projections
	Reat Estate Tax Revenue				
	Taxable Project Components	\$0.0	\$281.2	\$188.4	\$127.9
	Expanded Increment District	308.4	308.4	308.4	308.4
The table on this page	Subtotal Real Estate Tax Revenue	\$308.4	\$589.6	\$496.8	\$436.4
	Sales Tax Revenue	0.0	59,3	39,8	27.0
shows the projected	Meals Tax Revenue (6.0%)	0.0	112.7	75.5	51.3
revenue estimates	Lodging Tax Revenue	0.0	84.8	56.8	38.6
	BPOL Tax Revenue	0.0	12.2	81	5,5
generated as a result of	Admissions Tax	0'0	35,4	35.4	35 4
the Droiont rolated Non	Arena Revenue(1)	0.0	122.1	101	36.3
LITE L'IUJECL, TELATEU INULT	Other Revenue(2)	0.0	69.9	46.8	31.8
Recourse Revenue Bond	Estimated Hunden Uplift(3)	0.0	404.6	271.1	184.1
	Subtotal Increment/Project Revenues	\$308,4	\$1,490.6	\$1,100.5	\$846.3
debt service related to the	Additional 1.5 % Meals Tax for Schools	0.0	28.2	18.9	12,8
Dublic Dortion of the	Sale Proceeds from Land	0.0	15.8	15.3	15.8
	Total Revenue	\$308.4	\$1,534,6	\$1,135.2	\$874.9
Project and other	Less Total Revenue Bond Debt Service	0.0	(476.0)	(530,6)	(566.1)
	Surplus (Net Revenue to the City after Debt Service)	\$308.4	\$1.058.5	\$604.5	\$308.8
revenue/expenditure	Less; Incremental Costs(4)				
actimatae ovar 30 vaare	Public Works		(\$0.4)	(\$0.4)	(\$0.4)
caulitatica and an Acala.	Police		(21.0)	(21.0)	(21.0)
	Fire/Emergency		(41.1)	(41.1)	(41.1)
 Except as noted all revenue estimates are 	Richmond Public Schools		* *	*	**
from Municap. Developer.	Community Wealth Building		(0.2)	. (0.2)	(0.2)
	Justice Services		(3.9)	(3.9)	(3.9)
	Finance		(3.6)	(3.6)	(3.6)
	Economic Development		(1:4)	(1:4)	(1.4)
	Planning and Development	-	(2.0)	(2,0)	(2,0)
	Net Revenue to the City After Debt Service/Incremental Costs		\$984.9	\$530.9	\$235.2
	(1) Source: Municap/Developer: Comprised of Arena generated tax revenues and sponsorships.	d tax revenues and s	ponsorships.		
	(2) Source: Municap/Developer: Armory generated tax revenues and parking revenue.	es and parking reven	no.		

(3) Pro-rata estimate based on 86.1% (\$1,086/\$1,233) of Hunden Uplift calculated by Hunden

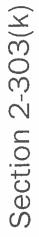
in its Analysis dated October 31, 2018.

(4) Source: City of Richmond.

** Dependent on number of students attributable to the Project.

DAVENPORT & COMPANY

HIV 30, 2019





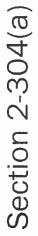
- If it is determined that the proposed ordinance, or any proposed amendments thereto, is not likely to have a fiscal impact, the basis for such a determination. (x)
- Davenport's analysis demonstrates that the Project is anticipated to have a positive fiscal and economic impact to the City.



B: Economic Impact Statement per City Code Section 2-304

DAVENPORT & COMPANY -

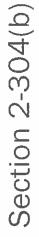
MAC 00 2019





- The sources of information, assumptions and methodologies used to reach the conclusions set forth in the economic impact statement. (e
- The primary sources of the information within this statement include:
- Financial projections and analyses for the North of Broad Project (the "Project") provided by the Respondent in the initial proposal and as modified during the course of negotiations;
- Independent third party review by Hunden Strategic Partners and their Analysis dated October 31, 2018;
- Analysis performed by City staff; and
- Analysis performed by Davenport & Company LLC, Financial Advisors to the City of Richmond enclosed herein.

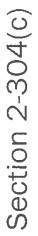
0107.00 Mill





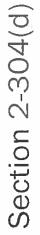
- An outline that lists all ordinances, resolutions or actions that are required to be completed related to and for the economic development project, with an associated timeline for each. q
- The ordinances and resolutions that are to be considered companion papers as related to the Project include:
- An ordinance authorizing the execution of the development agreement and its attachments.
- An ordinance creating a City special revenue fund for the incremental revenues.
- An ordinance to convey currently City-owned real estate to the EDA.
- An ordinance to convey currently City-owned real estate to NHDC.
- An ordinance closing or "reconfiguring" portions of rights-of-way for the development.
- An ordinance authorizing the necessary encroachments for the development.
- -- An ordinance for a zoning text amendment to change the zoning regulations for an arena-specific district.
- An ordinance for a zoning map amendment to change the zoning classification of the parcels in the development.
- Other ordinances and resolutions necessary for various aspects of the development, but ready with the above eight ordinances:
- A resolution to approve the EDA's bond issuance.
- An ordinance to acquire property from RRHA.
- An ordinance to convey property acquired from RRHA to the EDA.
- An ordinance to convey property acquired from RRHA to NHDC.

Davenport & Company —





- A description of any variables that could affect economic impact estimates. 6
- Variables that may affect revenue and cost estimates include:
- Interest rates in effect when the public revenue bonds are sold;
- The timing of the completion of construction of public and private improvements; and
- Major changes in the national and/or local economy, which impact the ultimate cost of the various capital improvements and anticipated revenues. I
- As a safeguard against uncertainty of the cost of capital improvements, there will be Guaranteed Maximum Price contracts for construction of the Public Portion of the Projects (New Arena and Infrastructure).



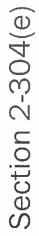


- The partnerships, corporations, businesses, boards, commissions, nonprofit organizations and other entities that the ordinance and the level and nature of their involvement with the economic development project to be authorized by Mayor anticipates will be stakeholders in the economic development project to be authorized by the proposed the proposed ordinance. 6
- The NH District Corporation
- NH District Corporation is a Virginia non-stock corporation structured to take advantage of tax-exempt revenues to secure and be the source of repayment of the Project Revenue Bonds issued to fund the new development components in the NOB Project and necessary for the realization of sufficient new Corporation was created to serve as a vehicle for 1) raising investment equity necessary for various and other public financing options available for the public portion of the NOB Project. NH District arena, 2) providing operational oversight of the New Arena and renovated Blues Armory, and 3) providing oversight of the private-sector development process.
- NH Foundation
- responsible for electing board members of NH District Corporation and oversight of such board. NH NH Foundation is a non-profit entity whose board is composed of local community leaders and is Foundation will play a significant and ongoing stewardship role over the development of the NOB Project and the public assets that will continue to be owned by the City. T





- Capital City Development, LLC
- execute the Project with respect to the private development of residential, retail, research, office and Capital City Development is a Virginia limited liability company formed to source private capital and hospitality spaces pursuant to the Master Development Agreement.
- Other stakeholders of the Project are expected to include:
- The Economic Development Authority, as the issuer of the Project Revenue Bonds for the public portions of the Project;
- Nonprofit organizations focused on affordable housing;
- Construction companies that will work on the development, including a significant portion of minority owned businesses;
- The Greater Richmond Convention Center Authority; and
- New and existing businesses in the area.





e) Any anticipated positive or negative impact, if any, on employment.

The project is expected to have a major positive impact on employment, as noted in item 2-304(g).

DAVENPORT & COMPANY -

July 30, 2019

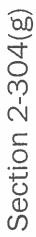




f) A range of economic impact factors that are uncertain or difficult to project.

Please see response to Section 2-303(j) for Davenport's analysis of revenues and expenditures as a result of the Project and related sensitivity scenarios assuming various revenue levels.

DAVENPORT & COMPANY -





- The number of permanent or temporary jobs that are anticipated to be created as a result of the economic development project to be authorized by the proposed ordinance. 60
- The Project is anticipated to create approximately 21,000 jobs, including more than 9,000 permanent jobs and workforce training opportunities.

July 30, 2019



- include the benchmarks used to determine the revenue projections. An annual progress report concerning the actual failed to meet the revenue projections and benchmarks shall be provided to the Council no later than December 31 An analysis and timeline showing the projected revenues that are expected to be generated as a result of the City's Project Completed expenditure of public funds, if the proposed ordinance is approved by the Council. The analysis and timeline shall revenues collected as a result of the City's expenditure of public funds and how such revenues exceeded, met or of each year for ten years and as may be requested by the Council for any subsequent year beyond the initial ten vears 9
- The construction of the Public Portion of the Project funded from \$350 Million of nonrecourse Revenue Bonds will approximate 24 to 36 months.
- The Projected revenues generated by the Increment Area and expenditures attributable to the Non-Recourse Revenue Bond Debt issued to finance the Public Portion of the Project over the course of 30 years are shown to the right.
- It is anticipated that the Surplus to the City for General Purpose will begin after the completion of the Project and approximately 6 years after the issuance of the Revenue Bonds.

	and performs as
\$Millions	projected
Real Estate Tax Revenue	
Taxable Project Components	\$281.2
Expanded Increment District	308.4
Subtotal Real Estate Tax Revenue	\$589.6
Sales Tax Revenue	59.3
Meals Tax Revenue (6.0%)	112.7
Lodging Tax Revenue	84.8
BPOL Tax Revenue	12.2
Admissions Tax	35.4
Arena Revenue(1)	122.1
Other Revenue(2)	69.9
Estimated Hunden Uplift(3)	404.6
Subtotal Increment/Project Revenues	\$1,490.6
Additional 1.5% Meals Tax for Schools	28.2
Sale Proceeds from Land	15.8
Total Revenue	\$1,534.6
Less : Total Revenue Bond Debt Service	(476.0)
Surplus (Net Revenue to the City after Debt Service)	\$1,058.5

Source: Municap/Developer: Comprised of Arena generated tax revenues and sponsorships.
 Source: Municap/Developer: Armory generated tax revenues and parking revenue.

(3) Pro-rata estimate based on 88.1% (\$1,086/\$1,233) of Hunden Uplift calculated by Hunden in its Analysis dated October 31, 2018.





- ordinance. complies with any guidelines, policies or best practices that help to achieve or maintain the goal of being An explanation of how the expenditure of any public funds by the City, as may be indicated in the proposed a AAA bond rated locality. :
- The costs and benefits of the project are expected to remain in compliance with Council's adopted debt policy guidelines, ultimately growing the annual general fund budget by tens of millions per year and expanding the City's debt capacity. Through the allocation of surplus revenues for key priorities, the project is consistent with the goal of being an AAA bond rated locality.

Jun 30, 2019

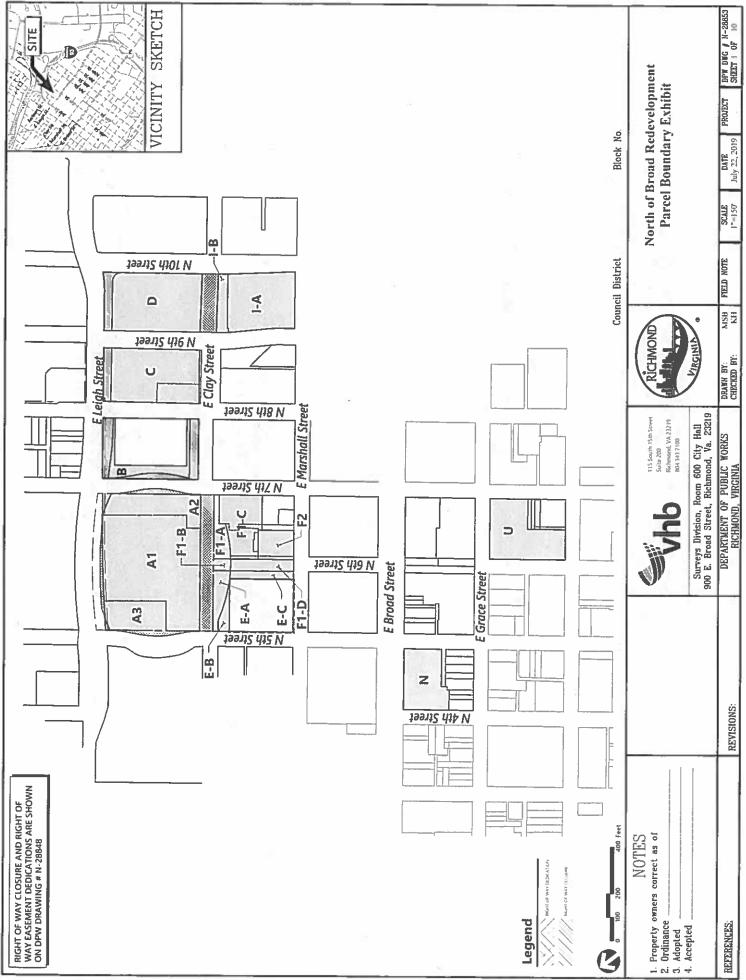




- If it is determined that the proposed ordinance, or any proposed amendments thereto, is not likely to have an economic impact, the basis for such a determination. 1
- Davenport's analysis demonstrates that the Project is anticipated to have a positive fiscal and economic impact to the City.

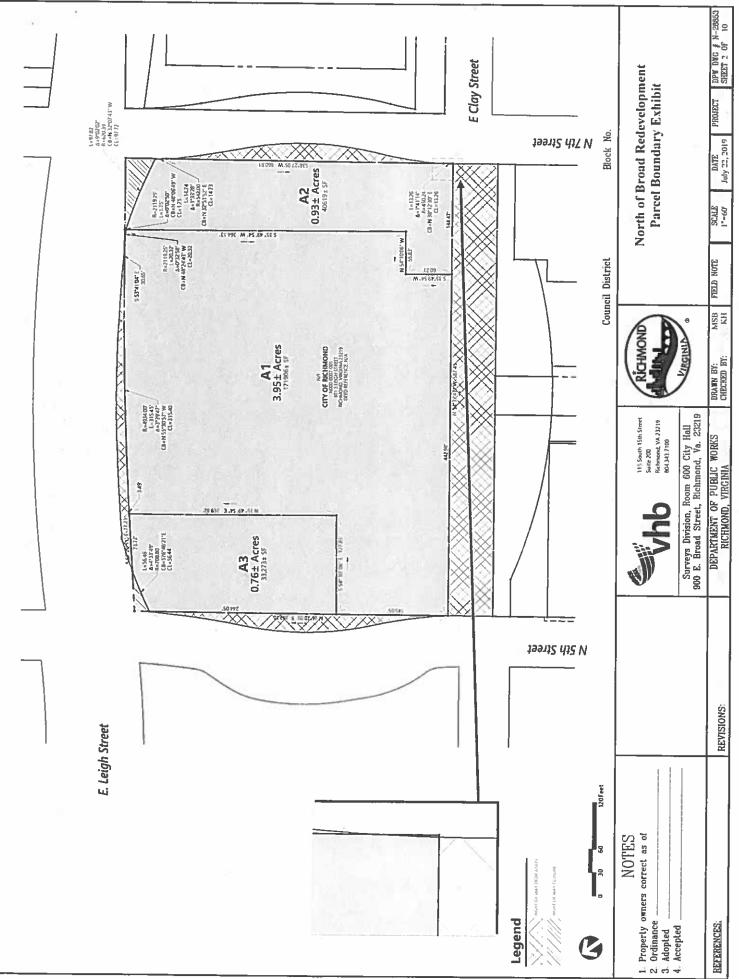
hely 20, 2019

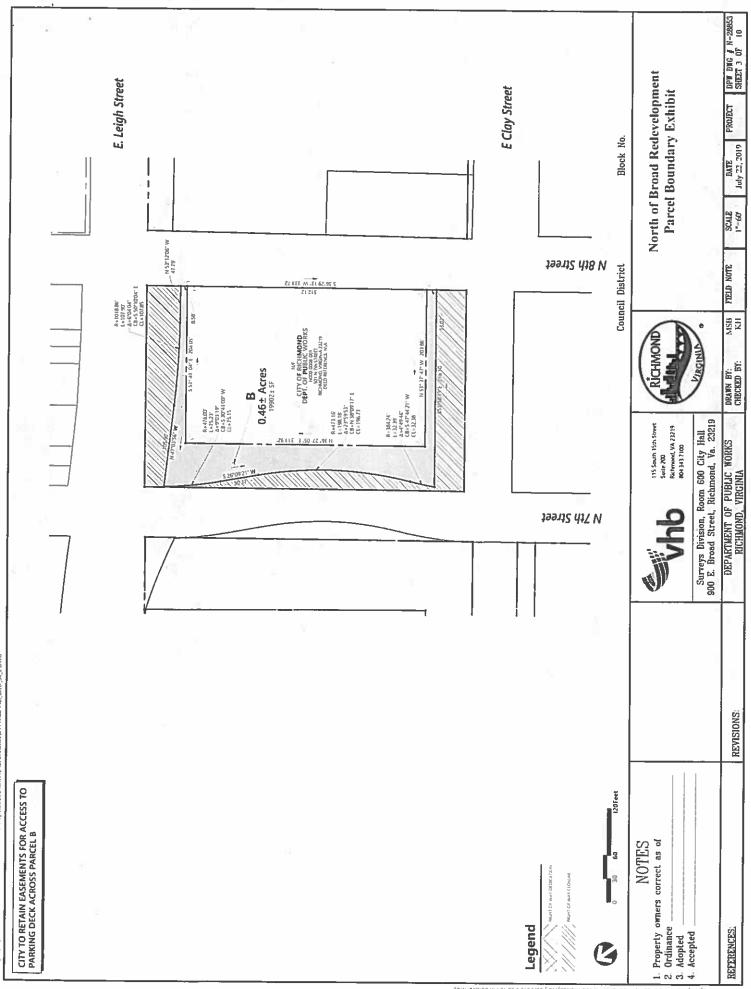
The U.S. Secon rises and Exchange Communication the SECT-base daring a factored definer of more particle of the registry of more and index y eschware particle the accord of more written a more particle by the SEC. As a particle of more particle	The U.S. Server late and Enchange Commercian the "SEC1 has efailed or manipal securities derive elegang in munipal and/or selver an another table and munipal and/or selver and another selver and another and another table and/or selver and another another and another and another and another and another anot	Disclaimer	
After nactor grait a registroof municipal advisor Daverport is a fiduality required by federal text to be activities and indexented, incurpt is required to dear fially with such particular activities and incurrent advisor grait or and founder without regard to fits explored to the advisor grant advisor grant my differ to a founder the public finance, or other merceases) persons, when a advisor grant advis	More acting us a regrated immergial advacer (beorghoff us and advacer) when advaced by federal law to act, in the best interast of a municipal entry when t (acts as a regurated meetament advacer, when advaced person, or when acting as an underwriter, ihough it is required to deal felity whit such account or research interpret advacer (beorghoff and the advacer) and the set interact advacer (beorghoff advacer) and the set interact advacer (beorghoff advacer) and the set interact advacer (beorghoff advacer) and the advacer) (both when it data as a regurated used) and the advacer advace	The U.S. Securities and Exchange Commission (the "SEC") has clarified that a broker, dealer or municipal securities dealer engagin a particular issuance of municipal securities should be subject to municipal advisor registration. Davenport & Company LLC ("Dave egistered municipal advisor Davenport may provide advice to a municipal entity or obligated person. An obligated person is an enti- corporation, that has commenced an application or negotiation with an entity to issue municipal securities on its behalf and for whi Davenport to provide financial advisory or consultant services with respect to the issuance of municipal securities. Davenport is obl written agreement.	in municipal advisory activities outside the scope of underwritin port") has registered as a municipal advisor with the SEC. As a y other than a municipal entity, such as a not for profit in it will provide support. If and when an issuer engages gated to evidence such a financial advisory relationship with a
This material was propared by public finance, or other mon-research personnel of Davenport. This material was nucl produced by a research analyst, atthough it may refer to a Doverport research analyst or research room, these otherwase undeated, there were (if any part to be authors and metal cult makes of the bay personnel or analyst or research analyst, atthough it may refer to a Doverport research analyst or research room, these otherwase undeated, there are not a calculation of any offer to bay or sell any security/instruments or to participate in any trading strategy. Any auch offer and the make on vegored for information purposed only and is not a calculation of any offer to bay or sell any security/instrument, or to participate in any trading strategy. Any auch offer and metal track, and to which properties participated is own independent investigation of the securities, instruments or transacted and and the securities of the specific data and may be and may be and may be and may be and the securities and the securities instruments. The internation would compare interview of any offering actualor or watering with research and the securities instruments or transactions and research and any metal and the securities instruments are transactions and research analyst. The interview of any offering actualor or watering with interview of any offering actualor or watering with research and the securities instruments are advected and and the securities instruments. The interview of any offering actualor or other and	The material was propored by public financia, or other non-research personnel of Deverport. This material was not produced by a research analyst, although it may refer to a Deverport research analyster or research regulation prodram immates indexection of any offer to buy or stall any security instruments removed and personnel or research department or observed in the firm. The material has here un approved to porternation particles and may differ to buy or stall any security instruments or instanced in anomation prodrem and explored on the security and material where un adding any differ to buy or stall any buy or stall and personnel or research department or observed in the firm. The material has here un adding any burgets the spaces only and offening circular or medicarial transmiss or instances or instances and the analytic of any offening circular or medicarial transmiss or instances of the specific data and any stall in compared of instances of the material information were interesting any investment factor. The second science and advisor produce approach or compared to a material with any legal or control with a	When acting as a registered municipal advisor Davenport is a fiduciary required by federal law to act in the best interest of a munici Davenport is not a fiduciary when it acts as a registered investment advisor, when advising an obligated person, or when acting as a persons,	oal entity without regard to its own financial or other interests. In underwriter, though it is required to deal fairly with such
It is instructual that known proposes only and is not a solicitation of any offer to buy or sell any security/instrument or to participate in any trading strategy. Any such offer available mack-awn, incloring, where applicable, a review of any offer to buy or sell any security or instrument. That information would compare trading to make awn meestimes that to which prospective participants are reviewed any offer to buy or sell any such accumity or instrument. That information would compare trading to any normal information in the prospective participants are required to comply with any legal or contrabutal freshing. Second the intervention of any propriet and effort worm information been may presentation or warrany. With respect to the completeness of this restrict. We have no obligation if of normation or not the accumics/instruments mentioned herein. Respect to the completeness of this restrict. Bearpoint thas no obligation is contransition or into accumics/instruments mentioned herein. Respect to the completeness of this restrict. Dear part thas noticing the accumutes of the accumits in accumites/instruments transaction. The securities/instruments mentioned herein. Respect to the completeness of this restrict. The instrument thas no obligation to componess strond domains and the construments transaction. The securities/instruments mentioned herein. Respect to the completeness of the restrict. The instrument accumits in a securities/instrument accounting cana securities/instruments transaction. The securities/instruments mentioned index and accounting restrict. The instance and accumutes in the legit this, regulatory and accounting cana securities/instruments and the rest of funce presented information and and metric presents. Instance accounting cana securities/instruments and the rest of the presentation and/or enstance and accumutes and accumites/instrument accounting cana securitis and accounting and a	It is natural tas lear propertie for information purposes only and is not a solicitation of any offer to buy or sell any security/instrument or to participate in any trading startegy. Any auch offer and the nonsection proton market in advocument participate is and market in any trading startegy. Any auch offer any measurem decision, including where approaches a review of any offering grander or monocomment, including where approaches a principate in any trading startegy. Any auch offer any measurem decision, including where approaches a review of any offering grander or monocomment, including such security interactions and review of any offering grander or monocomment, including such security interactions and review of any offering. Any ensurity of interactions on the propriet or participate in any security interactions and review of any offering grander or monocomment, including such security interactions and review of any offering grander or monocomment. The information would contain material and on containation mercinic methods and any and such and any advocument of a propriet and an objection or any experiment. The information are offering grander are required to any and and mation on the contained before of more interactions on secure and and any angle interactions on their pubmes, interactions on the proprint any experiment and examines the and and any angle factor in making and metho, are well as the legitla in regulatory and accounting on a decision and one and proved interactions and	This material was prepared by public finance, or other non-research personnel of Davenport. This material was not produced by a r analyst or research report. Unless otherwise indicated, these views (if any) are the author's and may differ from those of the Daven Davenport may perform or seek to perform financial advisory services for the issuers of the securities and instruments mentioned h	search analyst, although it may refer to a Davenport research bort fixed income or research department or others in the firm. srein.
The securities/instruments discussed in this material may not be suitable for all investors or issuers. Recipients should seek independent financial advice prior to making any investment decision based on this material. This initiaterial does not provide individuality tailored investment advice or offer tax, regulatory, accounting or legal advice. Prior to entering into any proposed transaction, ecophenes should determine, in consultation with their own investment. Jegal, tax, regulatory and accounting orticas and mericia, as well as the legal, tax, regulatory and accounting characteristics and consequences, of the transaction. You should consider this material as only a single factor in making an investment decision accounting characteristics and consequences, of the transaction. You should consider this material as only a single factor in making an investment decision accounting characteristics and consequences, of the transaction. You should consider this material as only a single factor in making an investment decision accounting characteristics and consequences, of the transaction and the cost of benefactor. Fights in securities/instrument interaction and income from investments and the cost of benefactors. There may be find indiations on the exercise of politons of the analytic material and the cost of their factors in making an investment decision interaction construction and changes to any action may be find indiations on the exercise of politons of the reparting intervention and/or capteres intervention and/or canonic and the cost of the made on any policedons or estimates and intervention, material within the analytic from those estimated actual indiations on the rights in securities/instruments and encome that any such assumptions will reflect actual future events. Accordingly, then events not taken into account may occur and may significantly affect the projections or estimated therein. This material may not be sold or redistuibuted returns or projections will be realized or that actual	The securites, instruments drocussed in the material may not be suitable for all investions or issues. Recipients should seek independent financial advice prior to making any investment decision based on the material does not provide individually tailored investment advices or offer tax, regulatory, accounting or legal advice. Prior to ontering into any proposed transaction, constrained in a consultation with their own investment. Tays material advice prior to making any investment decision accounting or legal advice. Prior to ontering into any proposed transaction, accounting or legal advice. Prior to making any investment decision accounting or legal advice. Prior to making any investment decision accounting or legal advice. Prior the material prior and advice prior to making any investment decision accounting or landows. Or the material prior and advice prior to making any investment decision accounting and income from investments and the constant and and constant advice. Prior the making any advisors, the economic risks and ments, as well as the legal, lax, regulatory and accounting advisors. Prior the making any investment advice prior to making an investment decision. Fast performance is not reconstantly advisor to making any investment advice prior to making any investment advice prior to making any investment advice prior process. Prior participation and the material primate on any projections on the evertismes. Advint and the right in socurites/instrument priors, market indeves, operational or finaneral compact on any projections on the evertismes. Advint and the right in socurites/instruments and the receivent and indeves prior to making any indevention and prior to making any index the prior and advice prior or making any advice and and advice prior and advice prior or any projections on the evertismes. Advice trans accountes are advice that a securites/instruments are avoir represent that any such assumptions may have been made for madeling prioress or cellinates. Other events and orearis advice and	this matchal has been prepared for information purposes only and is not a solicitation of any offer to buy or sell any security/instru- would be made only after a prospective participant had completed its own independent investigation of the securities, instruments own investment decrement, including, where applicable, a review of any offering circular or memorandum describing such security or not contained herein and to which prospective participants are referred. This material is based on public information as of the spec rell you when information herein may change. We make no representation or warranty with respect to the completeness of this mat information on the securities/instruments mentioned herein. Recipients are required to comply with any legal or contractual restrict performance of obligations under any securities/instruments transaction.	nent or to participate in any trading strategy. Any such offer ir transactions and received all information it required to make instrument. That information would contain material informatio fied date, and may be stale thereafter. We have no obligation arial. Davenport has no obligation to continue to publish ons on their purchase, holding, sale, exercise of rights or
The value of and income from investments and the cost of borrowing may vary because of changes in interest rates, foreign exchange rates, default rates, prepayment rates, securities/instruments prices, market indeves, operational or financial conditions or companies or other factors. There may be time limitations on the exercise of options or other rights in securities/instruments ransactions. Past performance is not necessarily a guide to future performance and estimates of future performance are based on assumptions that may not be realized. Actual events may differ ransactions. Past performance is not necessarily a guide to future performance and estimates of future performance are based on assumptions that may not be realized. Actual events may differ ransactions. Cartain assumptions may have been made for modeling purposes or to simplify the presentation and/or calculation of any projections or estimates. Cartain assumptions will reflect actual future events. Accordingly, there can be no service that estimated returns or projections or estimates, and Davenport does or represent that any such assumptions will reflect actual future events. Accordingly, there can be no assumed to rank in the material returns or projections or estimates, and Davenport does nortormance re-rule. will not materially differ from those estimated herein. This material may not be sold or redistributed without the prior written consent of Davenport. Version 01/13/2014 RK/ISIDR	The value of and income from nivestments and the cost of borrowing may vary because of changes in interest rates, forcign exchange rates, default rates, securities/instrument prices, market indexes, operational or financial conditions or companies or other factors. There may be time limitations on the exercise of options or other rights in securities/instruments ransoctions. Past performance is not necessarily a guide to future performance and estimates of future performance are based on assumptions that may not be realized. Actual events may differ ransoctions: or extirmates. Contain assumptions may have a material impact on any projections or estimates. Other events not taken into account may eguificantly affect the projections or estimates. Contain assumptions will reflect actual future events. Accordingly, there can be no assumed on taken into account may exercised or that actual events may or represent that any such assumptions will reflect actual future events. Accordingly, there can be no assumated neturns or projections will be realized or that actual vector performance results will not internally differ from those estimated therein. This material may not be sold or redistributed without the prior written consent of Davenport. Version 01/13/2014 RtV/ISIDR	The securities/instruments discussed in this material may not be suitable for all investors or issuers. Recipients should seek indep based on this material. This inaterial does not provide individually tailored investment advice or offer tax, regulatory, accounting or ecipients should determine, in consultation with their own investment, legal, tax, regulatory and accounting advisors, the economic accounting characteristics and consequences, of the transaction. You should consider this material as only a single factor in makin	indent financial advice prior to making any investment decision egal advice. Prior to entering into any proposed transaction, risks and merits, as well as the legal, tax, regulatory and g an investment decision.
Version 01/13/2014 HK/ IS DR		The value of and income from investments and the cost of borrowing may vary because of changes in interest rates, foreign exchan prices, market indexes, operational or financial conditions or companies or other factors. There may be time limitations on the exer- transactions. Past performance is not necessarily a guide to future performance and estimates of future performance are based or from those assumed and changes to any assumptions may have a material impact on any projections or estimates. Other events no projections er estimates. Certain assumptions may have been made for modeling purposes or to simplify the presentation and/or c projections erestimates. Certain assumptions will reflect actual future events. Accordingly, there can be no assurance that estimated re performance result, will not materially differ from those estimated herein. This material may not be sold or redistributed without th	je rates, default rates, prepayment rates, securities/instrument cise of options or other rights in securities/instruments assumptions that may not be realized. Actual events may diffe t taken into account may occur and may significantly affect the alculation of any projections or estimates, and Davenport does urns or projections will be realized or that actual returns or prior written consent of Davonport.
		Version 01/13/2014 HK/3S DR	



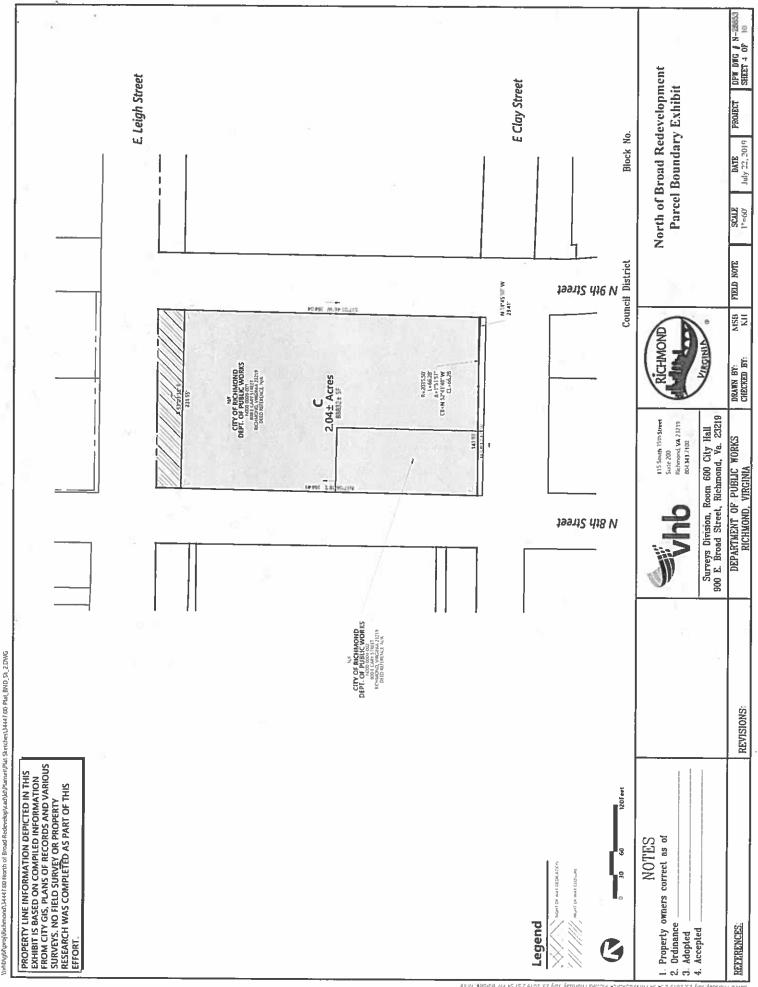
as Mi Appind Mid 6272.5 6105.25 Vut. (ebxind battola Apit2808A) Md 65.62 6105.25 Vut. Vebrudt bavež

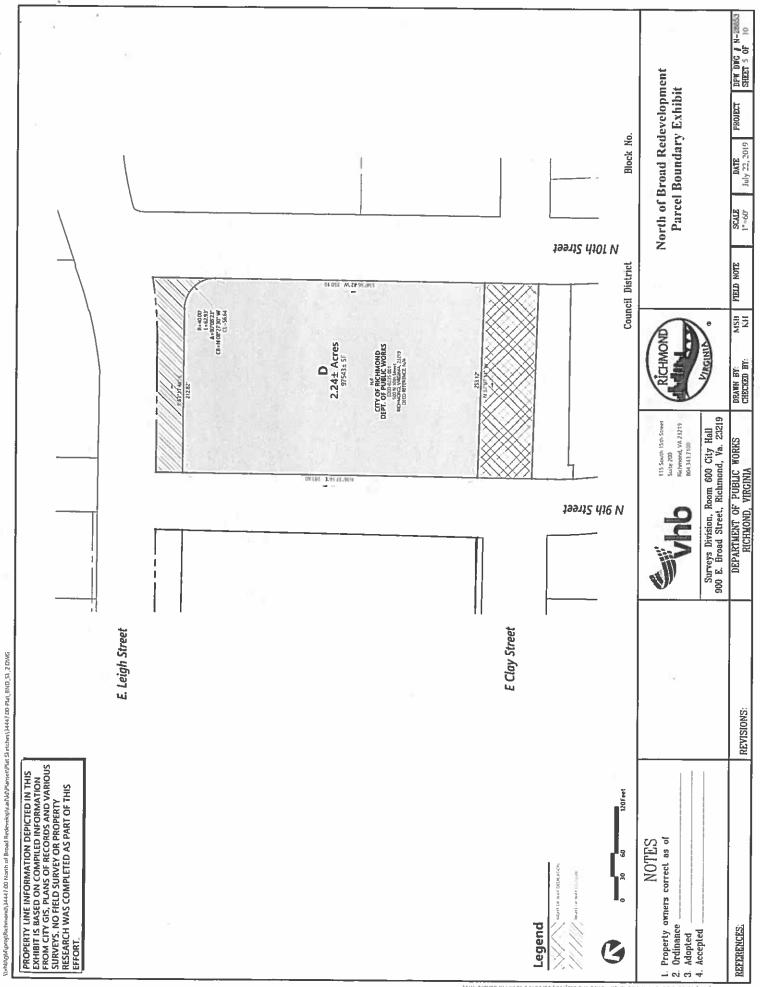
(i/mb/gb/proj/Burbmonu).34447.00 Morth of Broad Recievedop/cad/dt/Plane(1/Plat Sketches).14447.00-Plat_BND_Si,_2.0/WG

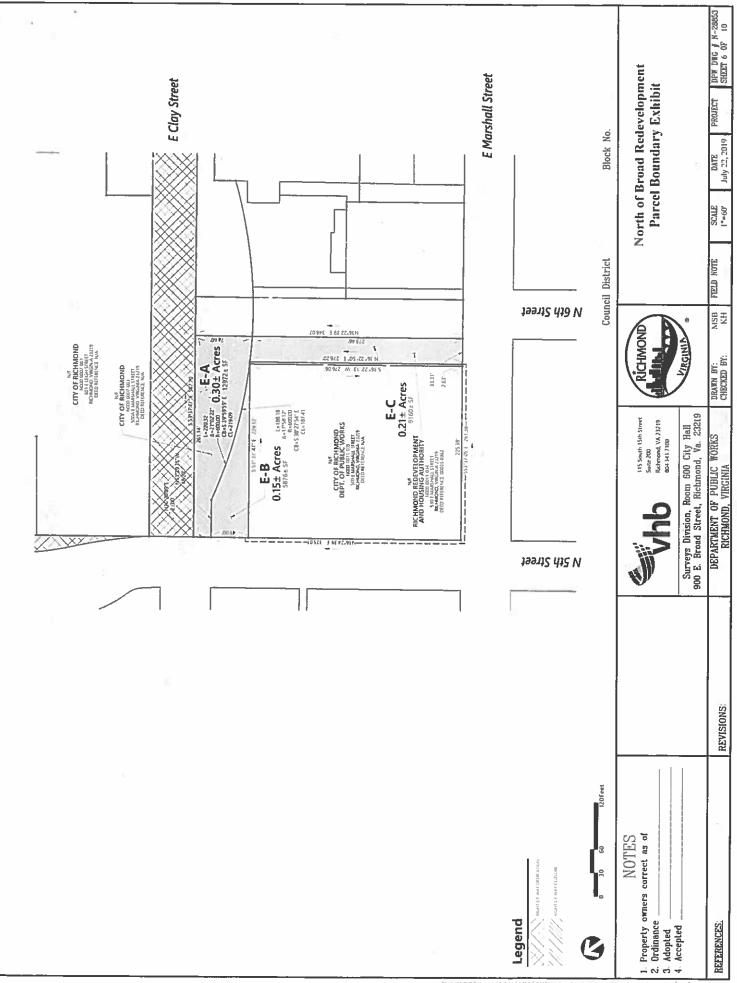




Juperay Rechmon di 1444 / DD North of Broad Redevolop Kad Vahlanser, Plat Sterches 13444 / DD Plat, BND, Sk. 2 DWG

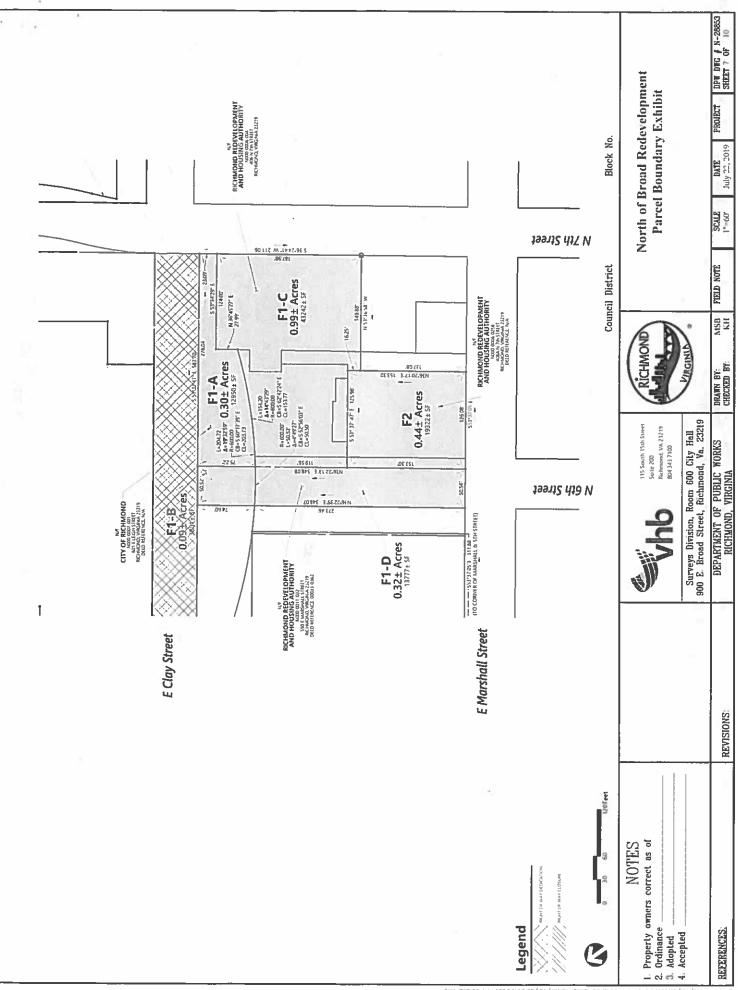






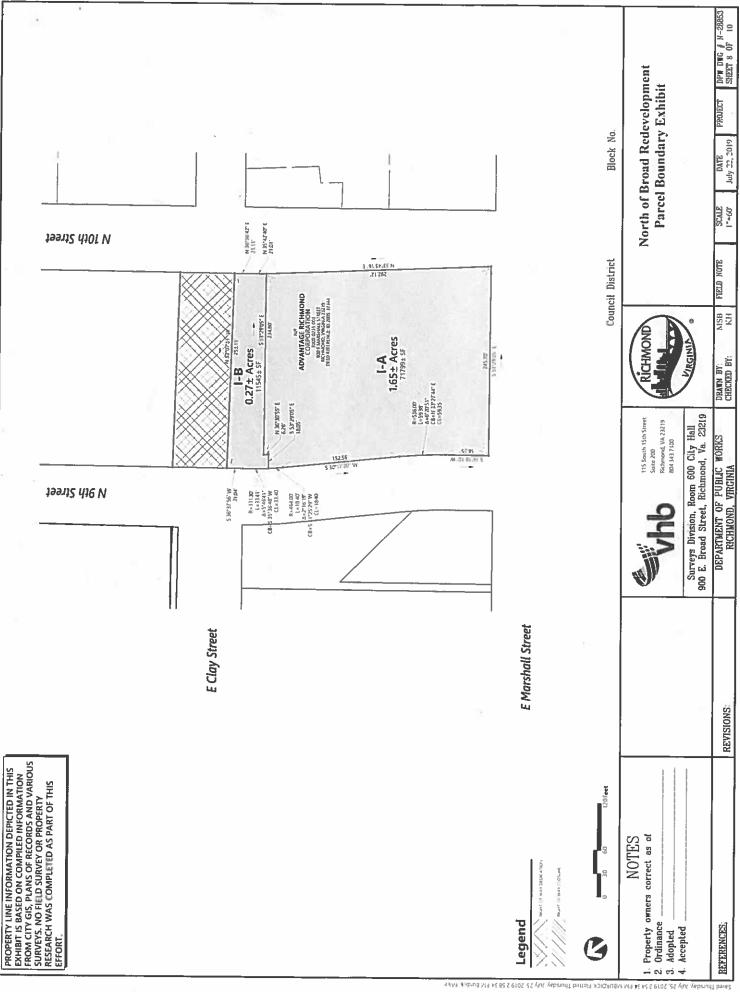
Nichtigbligeroj/kuchmond134447.00 Nurth of Broad Redevelop)(zat)40/Planset/Planset/Planset/Planset/Planset/Plan

aum unbin a Mit 85 S 200 S.S. Aut. yebruit benote a bideutin Mit 85 S 200 S.S. Yut. yebruit bevez

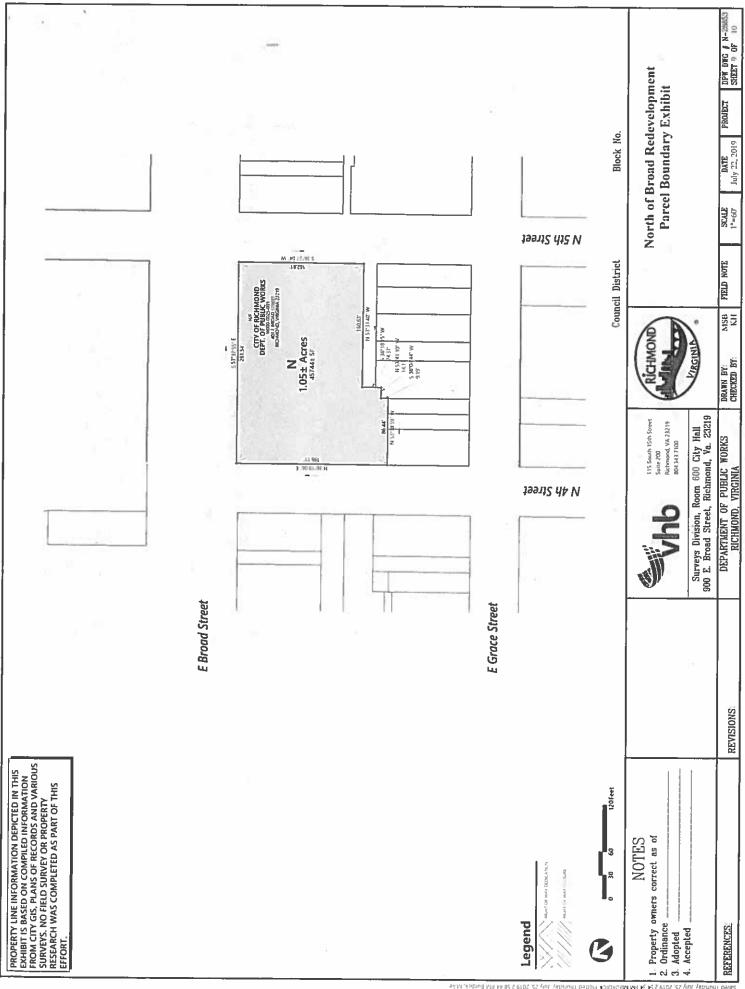


Websigktyrrojskehmond:14447.00 North of Broad Redevelopicadut/Plancts/Plat Stetches134447.00-Plat_END_St_2DWG

asimi, jinibing MR 95.82.5 PDS, 25 you, yebruirt bartori pitchugai MR 96.62.9 PDS, 25 you, yebruirt bave2



entral Stetches/34447.00 Plat BND_St_2 DMG D14447.001 \vhbydd/proj/Red



(whickgb/sproj/summend)34447.0014arth of Broad F

dopkrad/df/PlansenPhat Stetches(34447.00-Plat_BND_St_2.0WG

