

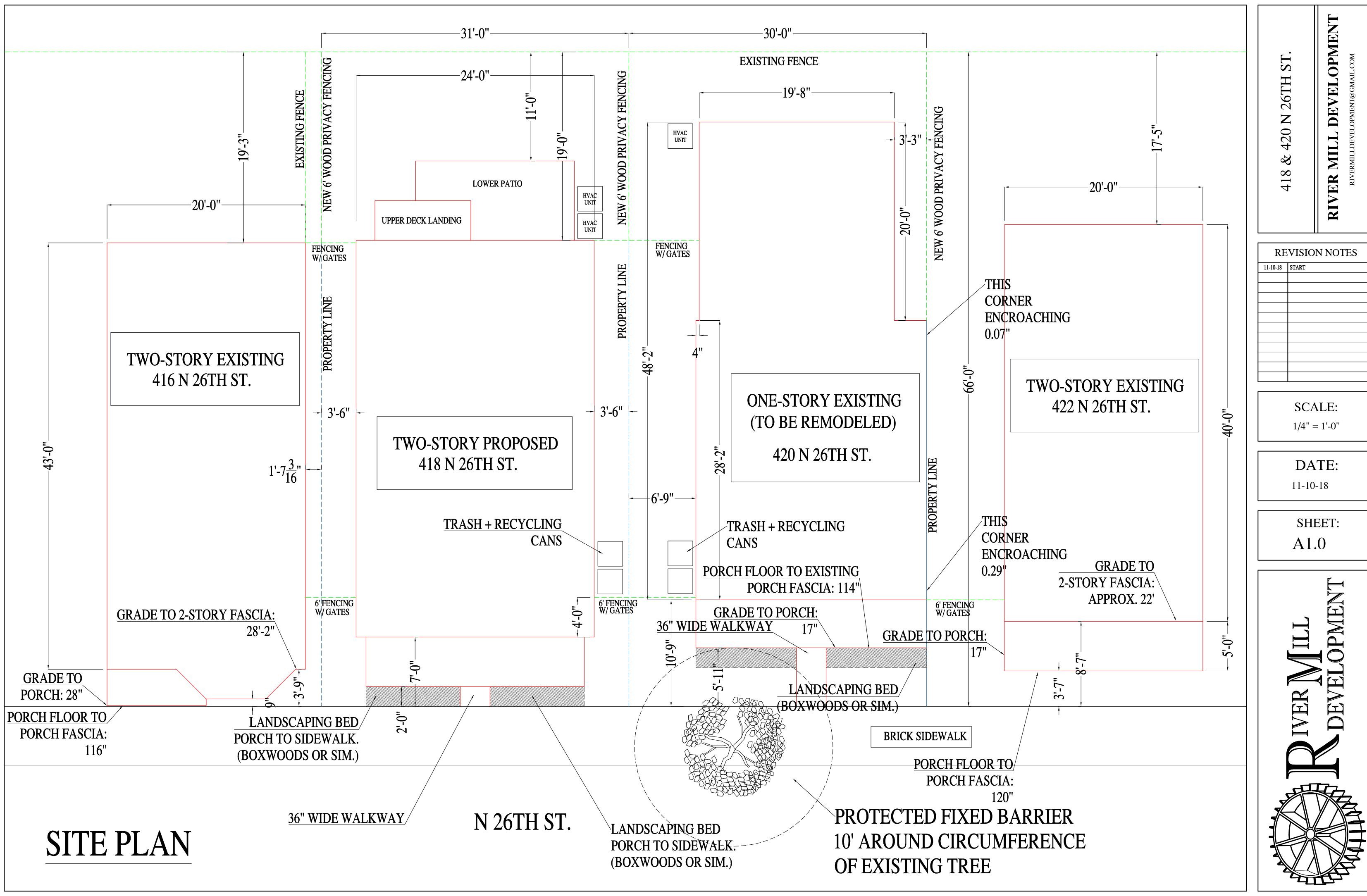
Signature of Owner

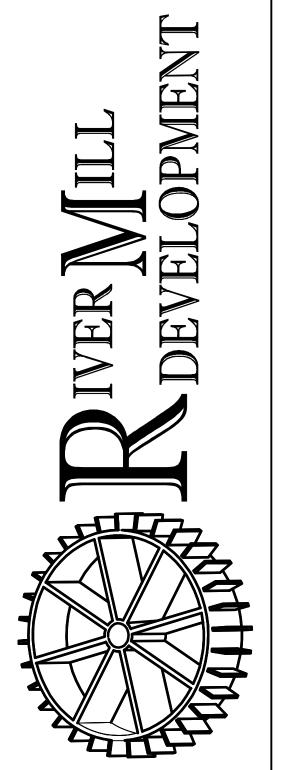
COMMISSION OF ARCHITECTURAL REVIEW

APPLICATION FOR CERTIFICATE OF APPROPRIATENESS

PROPERTY (location of work) 420 N. 26th St. (E0000384007) Address Church Hill North Historic district	Date/time rec'd: Rec'd by: Application #: Hearing date:		
APPLICANT INFORMATION			
Name Mark Baker / Charlie Wilson	Phone (804)874-6275		
Company Baker Development Resources	Email markbaker@bakerdevelopmentresources.com		
Mailing Address 1519 Summit Ave., Suite 102	Applicant Type: Owner Agent		
Richmond, VA 23230	☐ Lessee ☐ Architect ☐ Contractor☐ Other (please specify):		
OWNER INFORMATION (if different from above)			
Name Kyle H. Johnston	Company		
Mailing Address P.O. Box 4917	Phone (270)779-8468		
Richmond, VA 23220	Email kylehjohnston@gmail.co		
Project Description: (attach additional sheets if needed) Please see the attached letter for the nature of thi This proposal is subject to the issuance of a Spec	Marie MIN Goods on the Control of th		
THE REST OF THE REST OF THE PARTY OF THE PAR	THE THOU IN THE WITHOUT THE THOUGHT		
ACKNOWLEDGEMENT OF RESPONSIBILITY			
Compliance: If granted, you agree to comply with all conditions of approved work require staff review and may require a new applica Review (CAR). Failure to comply with the COA may result in project and may be extended for an additional year, upon written request.	tion and approval from the Commission of Architectural t delays or legal action. The COA is valid for one (1) year		
Requirements: A complete application includes all applicable informand accurate description of existing and proposed conditions. Appliadditions, should meet with Staff to review the application and required to recomplete a contact information and signature is required. Late or incomplete a	licants proposing major new construction, including quirements prior to submitting an application. Owner		

Date





- 28" - 116" APPROX. 28'-2" - 18" - 116" APPROX. 28'-2" - 116" -





GRADE TO PORCH FLOOR MEASUREMENT, (MATCHING 416 N 26TH)

CONCEPTUAL STREET VIEW PLAN

.18 & 420 N 26TH ST.


RIVER MILL DI

REVISION NOTES		
11-10-18	START	

SCALE: 1/4" = 1'-0"

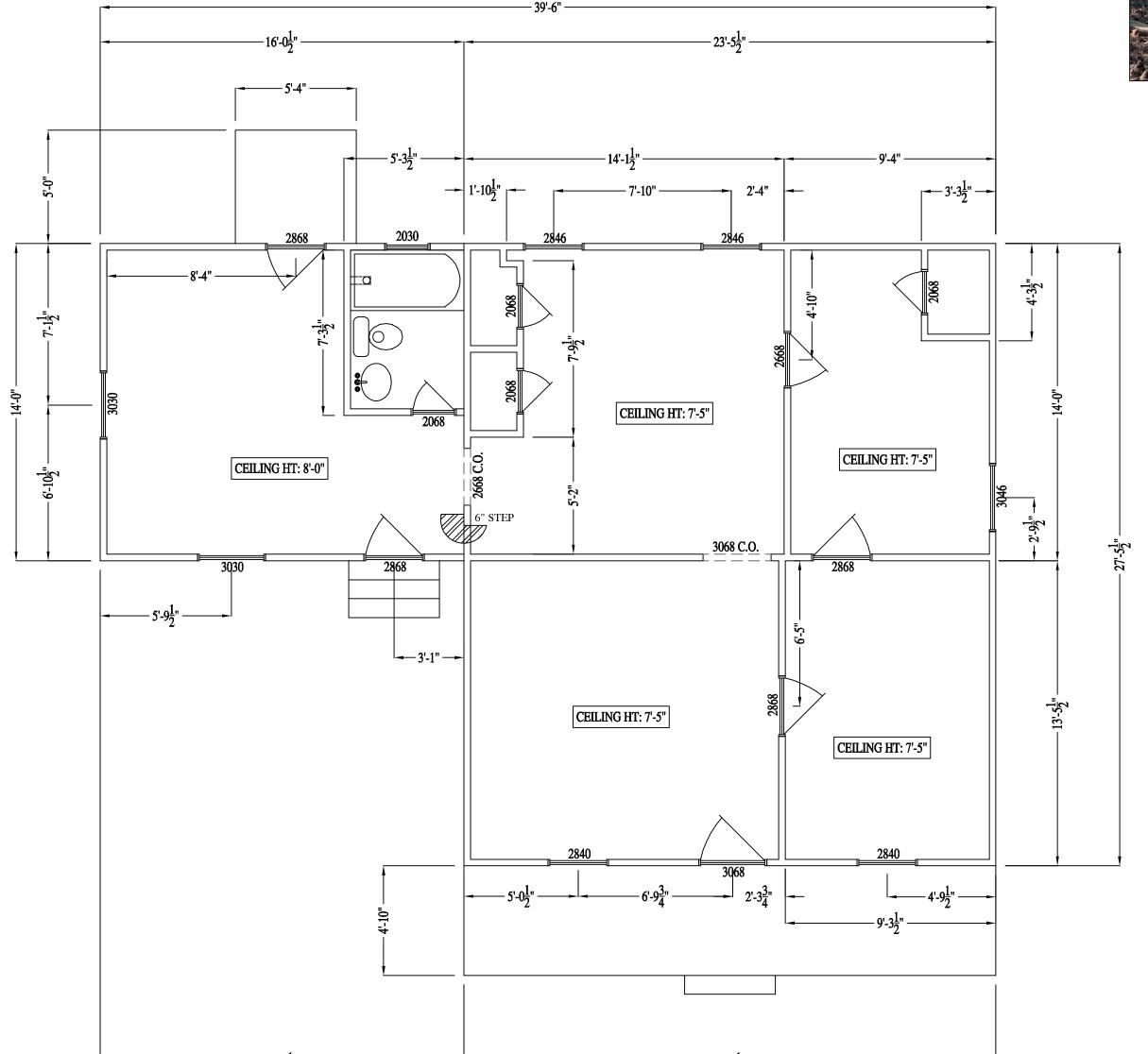
DATE: 11-10-18

SHEET: A1.1

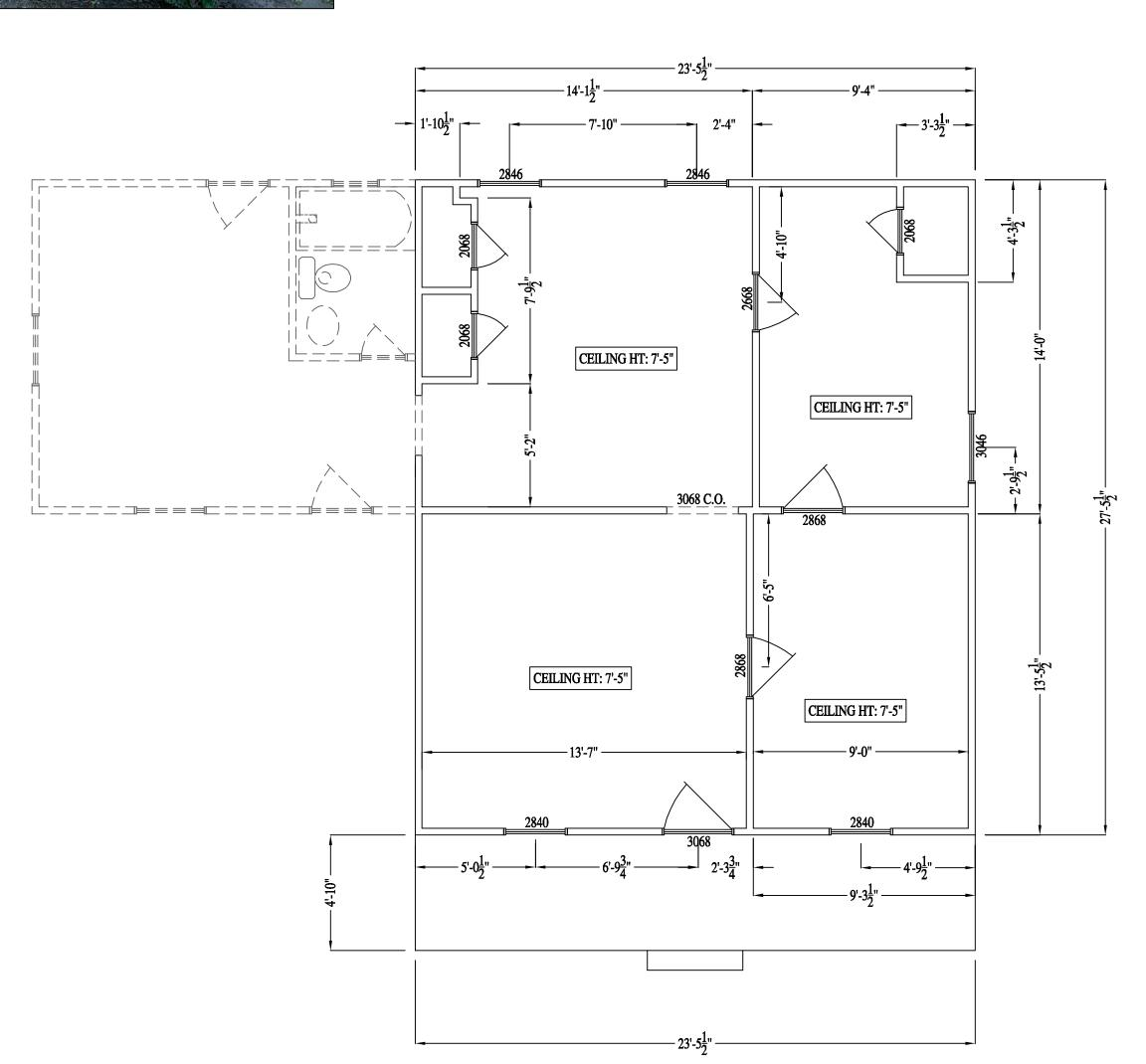












DEMOLITION PLAN

.20 N 26TH ST.


VED MILL DEV


RE	REVISION NOTES			
11-10-18	START			


SCALE: 1/4" = 1'-0"

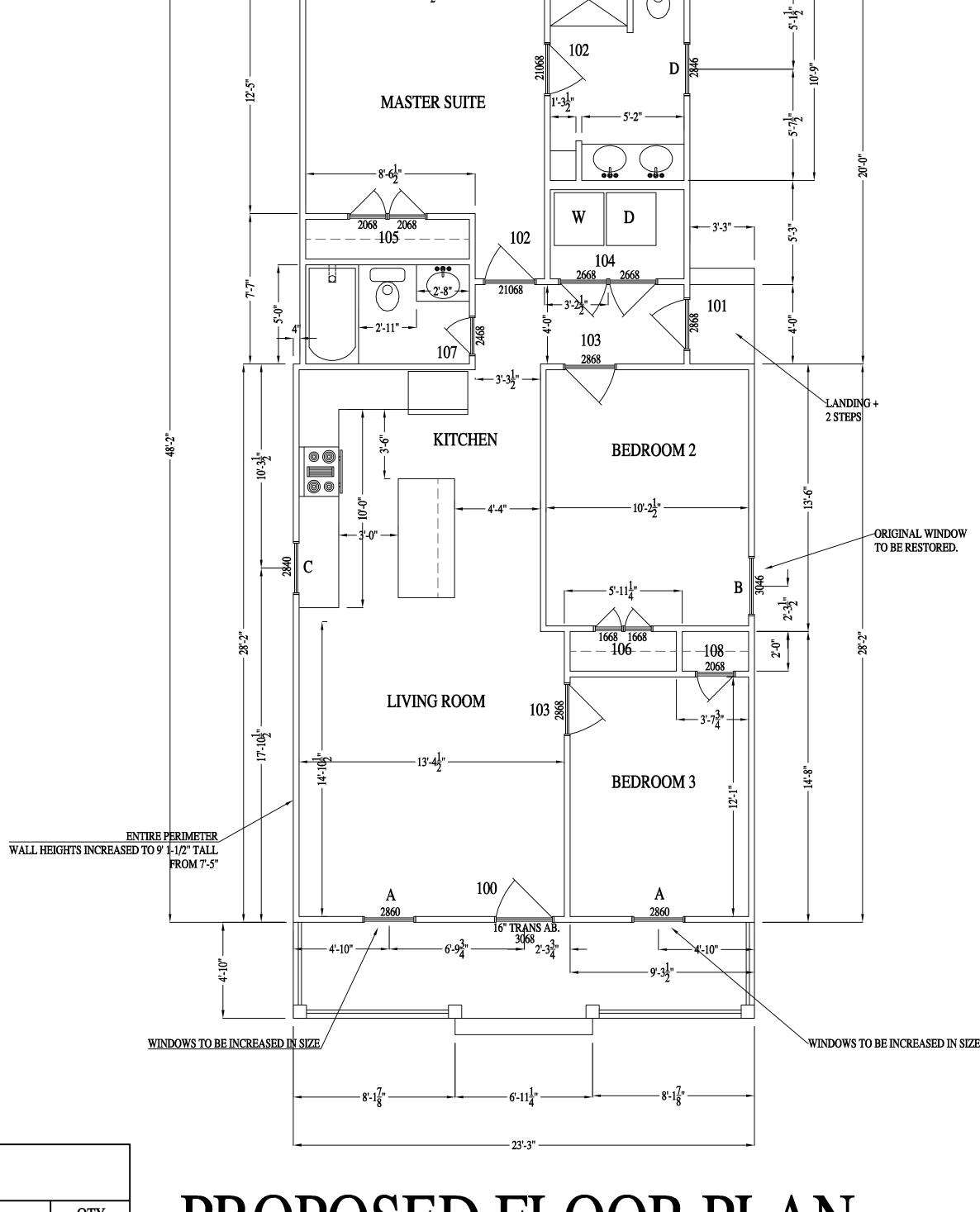
DATE: 11-10-18

SHEET: A2.1









D	OOR	SCH	EDULE		
ID	WIDTH	HEIGHT	TYPE	DECRIPTION	QTY.
100	3'-0"	8'-0"	EXTERIOR	HALF-LITE FIBERGLASS + 16" TRANS	1
101	2'-8"	6'-8"	EXTERIOR	HALF-LITE FIBERGLASS	1
102	2'-10"	6'-8"	INTERIOR	WOOD	2
103	2'-8"	6'-8"	INTERIOR	WOOD	2
104	2'-6"	6'-8"	INTERIOR TWIN	WOOD	1
105	2'-0"	6'-8"	INTERIOR TWIN	WOOD	1
106	1'-6"	6'-8"	INTERIOR TWIN	WOOD	1
107	2'-4"	6'-8"	INTERIOR	WOOD	1
108	2'-0"	6'-8"	INTERIOR	WOOD	1

W	/IND	OW S	CHEDULE			
ID	WIDTH	HEIGHT	ТҮРЕ	TOP SASH	BOT. SASH	QTY.
A	2'-8"	6'-0"	SINGLE D.H.	CLEAR	CLEAR	2
В	3'-0"	4'-6"	EX. SINGLE D.H.	6 LITE	6 LITE	1
С	2'-8"	4'-0"	SINGLE D.H.	CLEAR	CLEAR	1
D	2'-8"	4'-6"	SINGLE D.H.	CLEAR	CLEAR	1
Е	2'-8"	6'-0"	SINGLE D.H.	CLEAR	CLEAR	2

PROPOSED FLOOR PLAN

1ST FLOOR HEATED SQ. FOOTAGE: 1055 S.F.

420 N 26TH ST.


RIVER MILL DEVEI

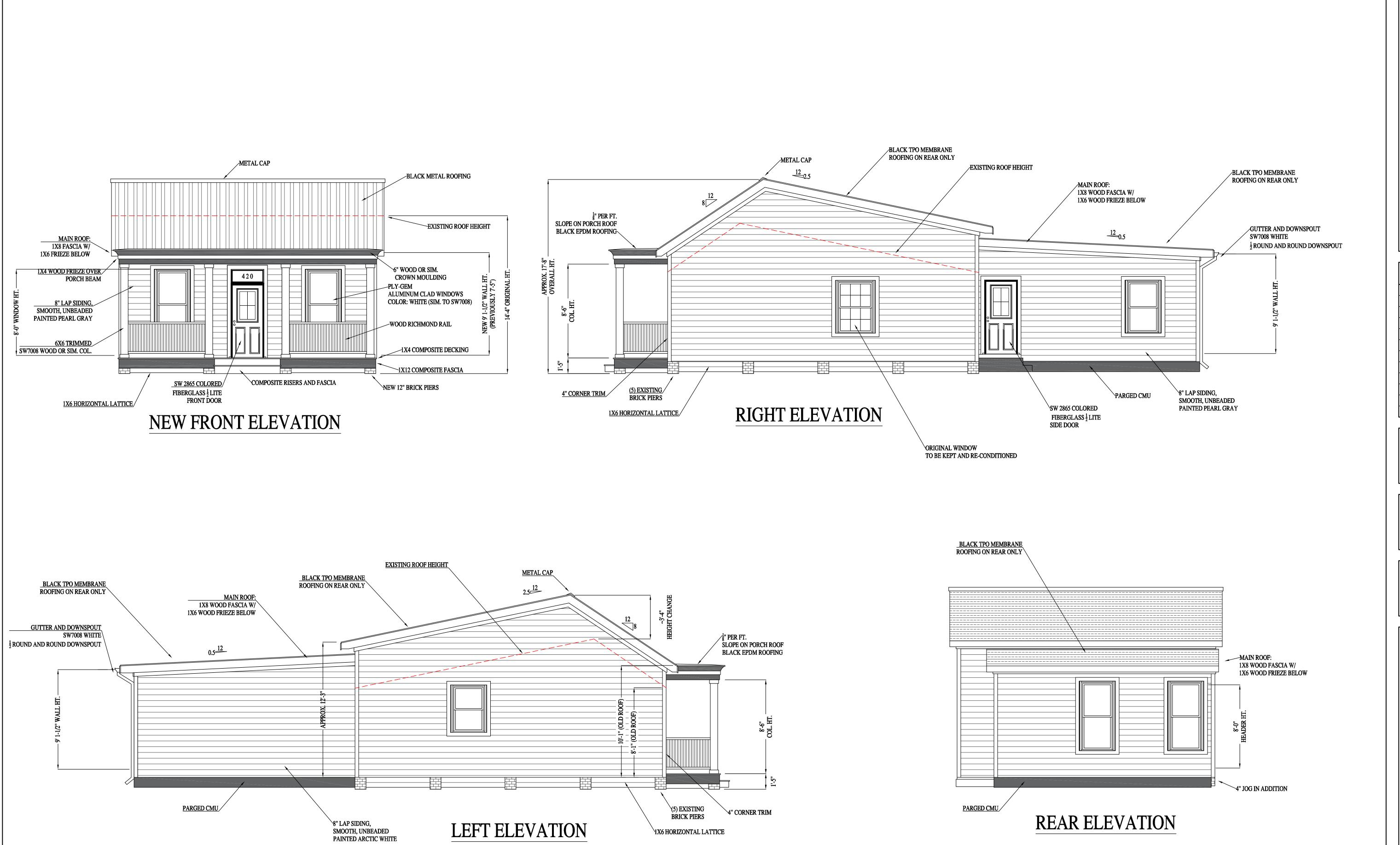
REVISION NOTES			
11-10-18	START		

SCALE: 1/4" = 1'-0"

DATE: 11-10-18

SHEET: A2.2





420 N 26TH ST.

RIVER MILL DEVELOPMENT

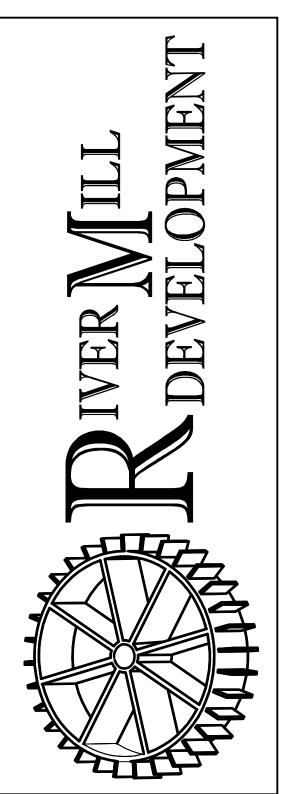
REVISION NOTES

11-10-18 START

SCALE: 1/4" = 1'-0"

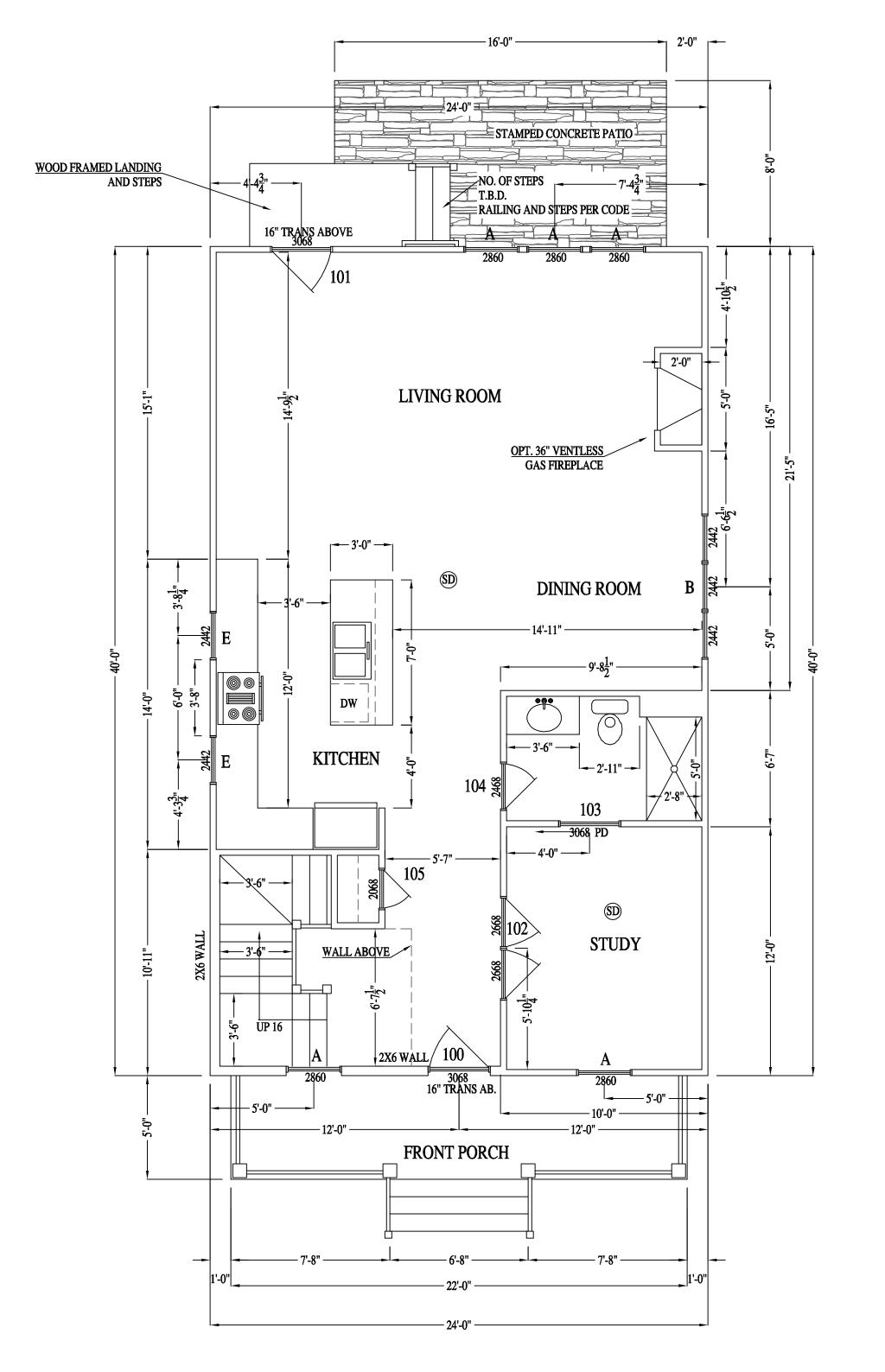
DATE: 11-10-18

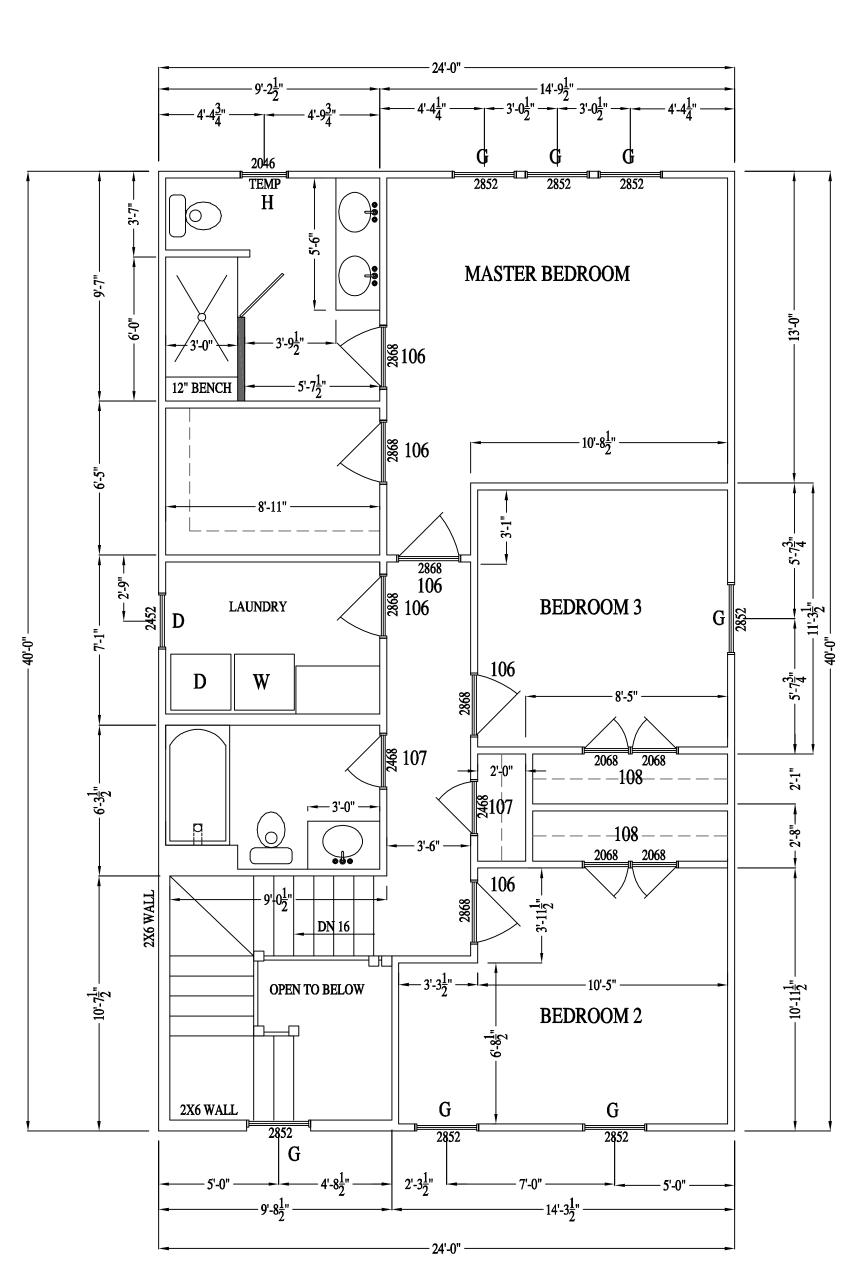
SHEET: A2.3



ALL SINGLE WINDOW AND DOOR HEADERS TO BE (2) 2X8 MIN. UNLESS OTHERWISE NOTED.

1ST FLOOR HEATED SQ. FOOTAGE: 960 S.F. 2ND FLOOR HEATED SQ. FOOTAGE: 854 S.F.





ID	WIDTH	HEIGHT	TYPE	TOP SASH	BOT. SASH	QTY
A	2'-8"	6'-0"	SINGLE D.H.	CLEAR	CLEAR	5
В	2'-4"	4'-2"	TRIPLE FIXED	CLEAR	CLEAR	1
С	9'-0"	9'-0"	TRIPLE FIXED	CLEAR	CLEAR	1
D	2'-4"	5'-2"	SINGLE D.H. TEMP.	CLEAR	CLEAR	1
Е	2'-4"	4'-2"	SINGLE D.H.	CLEAR	CLEAR	2
F	9'-0"	9'-0"	TRIPLE FIXED	CLEAR	CLEAR	1
G	2'-8"	5'-2"	SINGLE D.H.	CLEAR	CLEAR	7
Н	2'-0"	4'-6"	SINGLE D.H. TEMP.	CLEAR	CLEAR	1

ID	WIDTH	HEIGHT	TYPE	DECRIPTION	QTY.
100	3'-0"	8'-0"	EXTERIOR	HALF-LITE FIBERGLASS + 16" TRANS	1
101	3'-0"	6'-8"	EXTERIOR	FULL-LITE FIBERGLASS + 16" TRANS	1
102	2'-6"	6'-8"	INTERIOR TWIN	WOOD	1
103	3'-0"	6'-8"	INTERIOR POCKET	WOOD	1
104	2'-4"	6'-8"	INTERIOR	WOOD	1
105	2'-0"	6'-8"	INTERIOR	WOOD	1
106	2'-8"	6'-8"	INTERIOR	WOOD	6
107	2'-4"	6'-8"	INTERIOR	WOOD	2
108	2'-0"	6'-8"	INTERIOR TWIN	WOOD	2

418 N 26TH ST.


REVISION NOTES

7-16-19 START

SCALE: 1/4" = 1'-0"

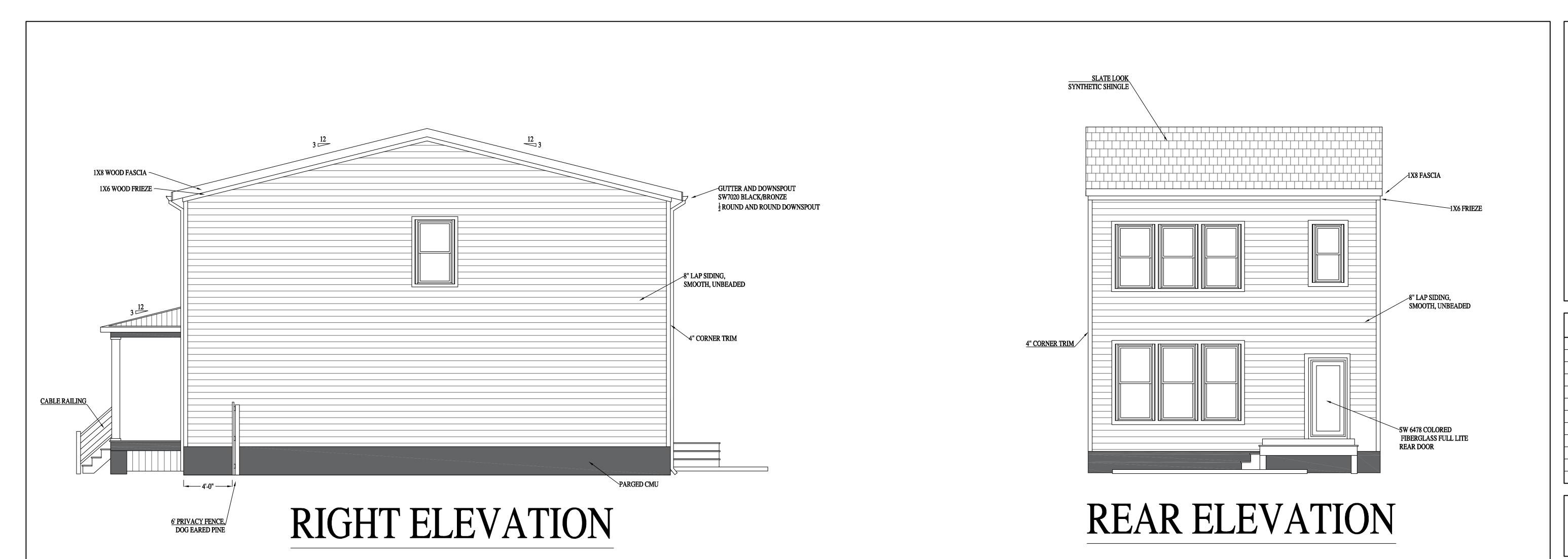
DATE: 7-16-19

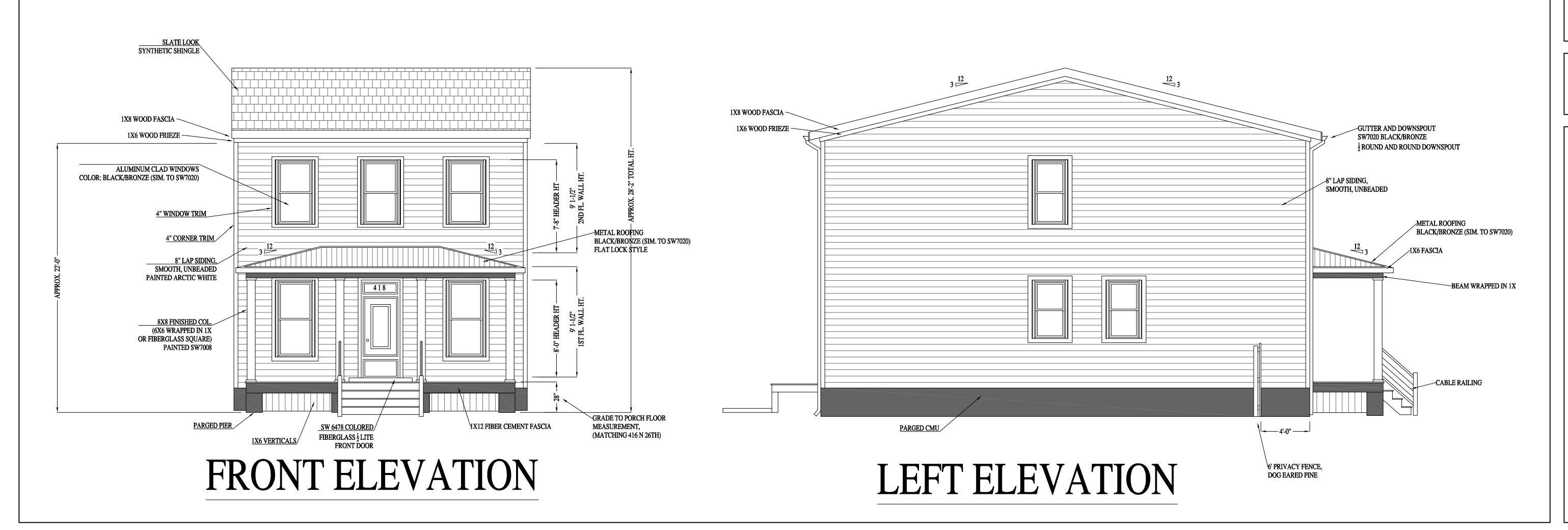
SHEET: A3.1



FIRST FLOOR PLAN

SECOND FLOOR PLAN





MILL DEVELOPME

26TH

REVISION NOTES

7-16-19 START

SCALE: 1/4" = 1'-0"

DATE: 7-16-19

SHEET: A3.2

