

COMMISSION OF ARCHITECTURAL REVIEW **APPLICATION / CERTIFICATE OF APPROPRIATENESS**

	PROPERTY (Location of Work)	
4	Address 2701 W.	GRACE STREET
ļ	Historic District FAN AREA	(?)
	PROPOSED ACTION	
	Alteration (including paint colors)	Rehabilitation Demolition
	Addition	New Construction (Conceptual Review required)
REMO EXIST	NE & REPLACE NE & REPLACE NG FRONT PORCH	Conceptual Review Final Review
	OWNER	APPLICANT (if other than owner)
	Name ECHOL MARSHALL	Name
9	Company GRACE ST 2701 LIC	Company
<u> </u>	Mailing Address 4749 SYLVAN RD	Mailing Address
-	RICHMOND, VA Z3225	
J	Phone 804-398-8209	Phone
1	Email Echolo Mayshall gmail.	com Email
2	Signature Elect Manabello	Signature
<u> </u>	Date 6-9-17-	Date

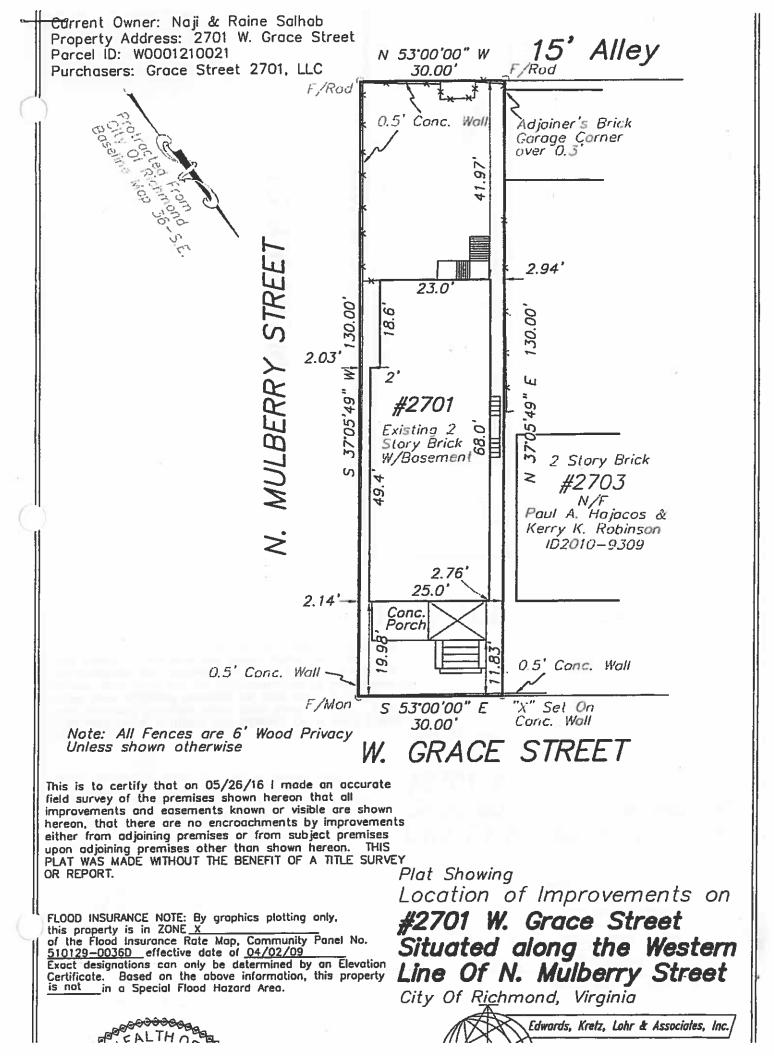
ACKNOWLEDGEMENT OF RESPONSIBILITY

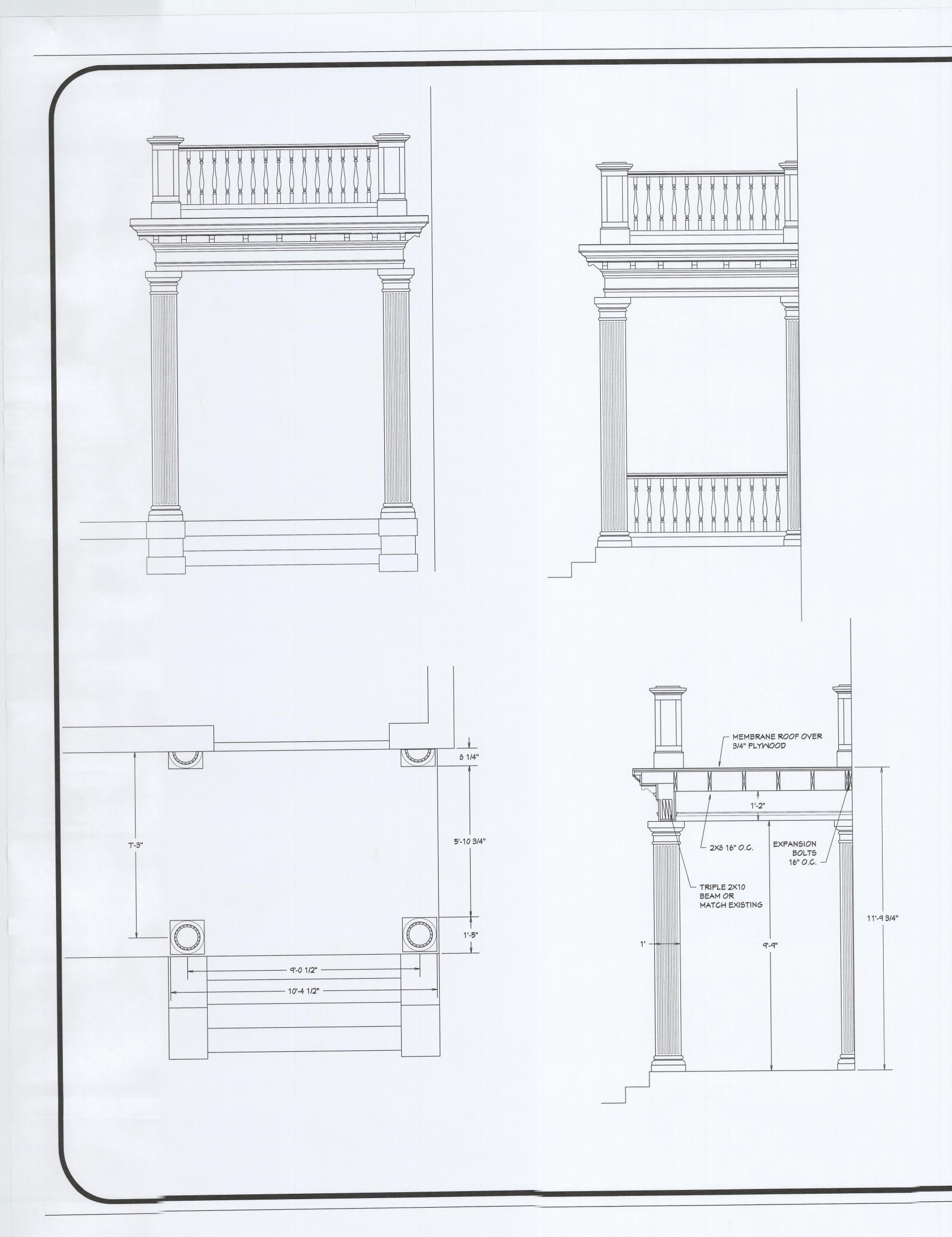
Requirements: A complete application includes all applicable information requested on checklists to provide a complete and accurate description of existing and proposed conditions. Preliminary review meeting or site visit with staff may be necessary to process the application. Owner contact information and signature is required. Late or incomplete applications will not be considered.


Zoning Requirements: Prior to CAR review, it is the responsibility of the applicant to determine if zoning approval is required and application materials should be prepared in compliance with zoning.

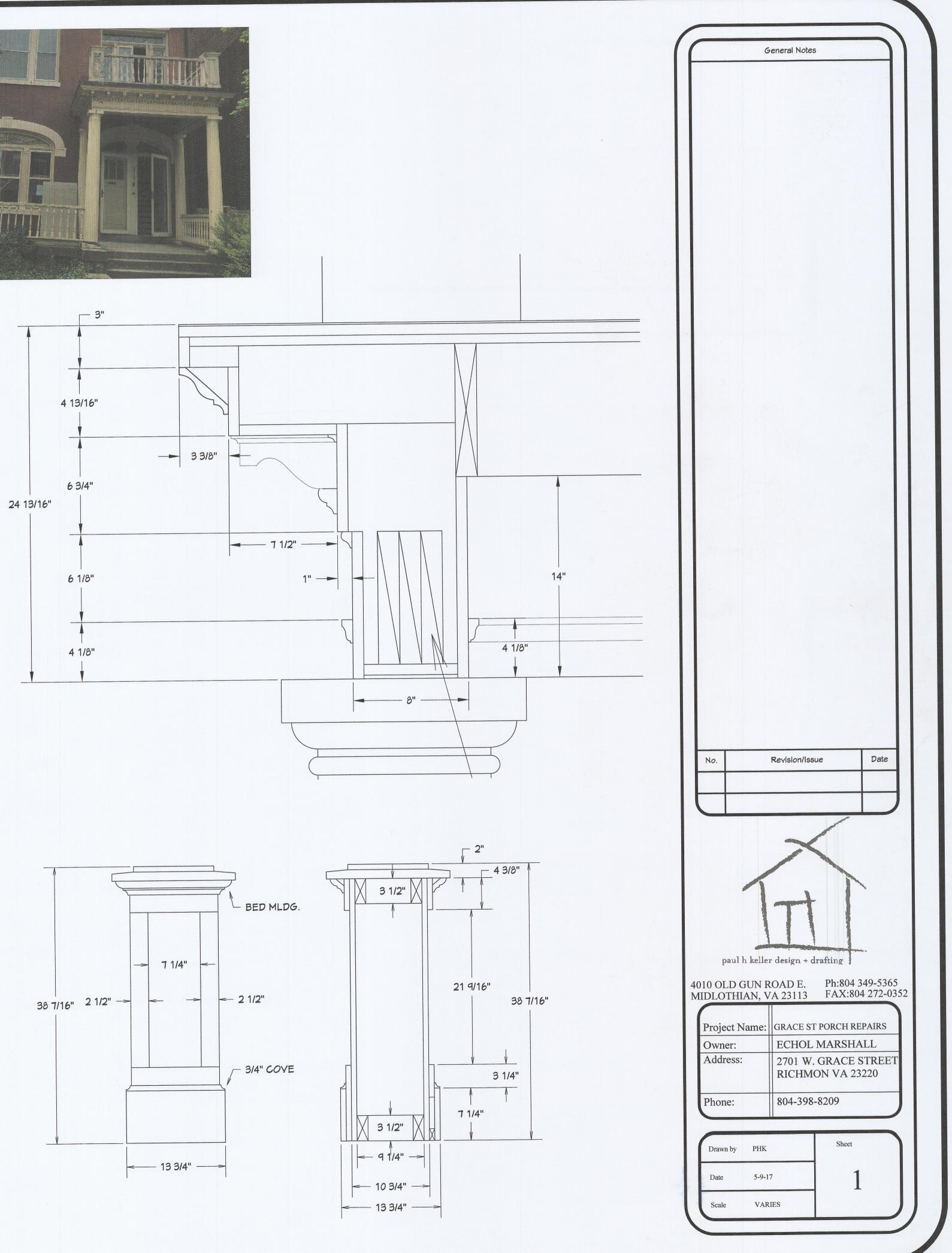
Compliance: If granted, you agree to comply with all conditions of the COA. Revisions to approved work require staff review and may require a new application and CAR approval. Failure to comply with the COA may result in project delays or legal action. The COA is valid for one (1) year and may be extended for an additional year, upon written request.

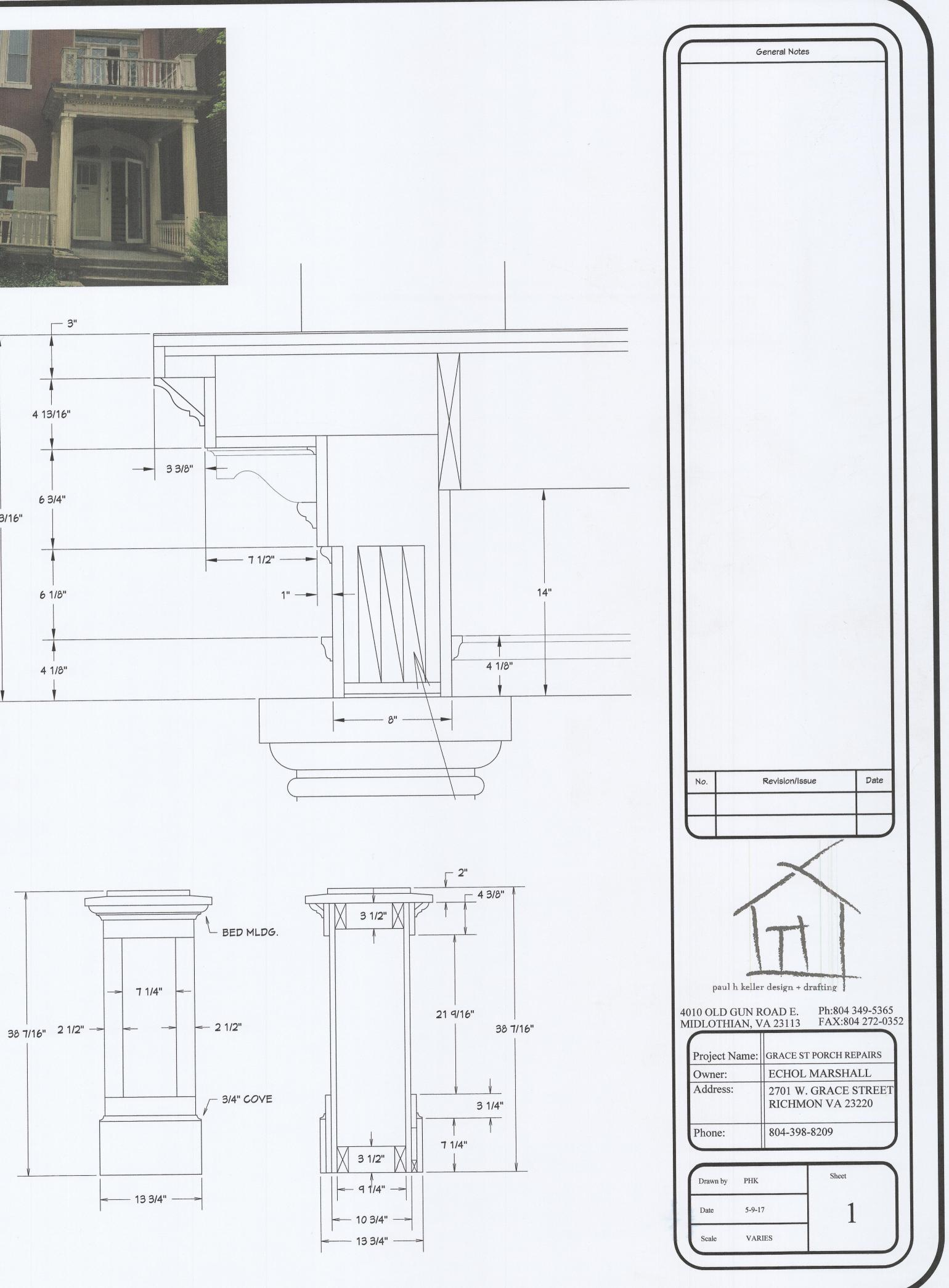
(Space below for staff use only)				
Application received:				
Date/Time	Complete	🗆 Yes	🗆 No	
Ву				
				Created 7/2016











From:	Echol Marshall
To:	Pitts, Marianne G PDR
Subject:	2701 W Grace Street porch technical specifications
Date:	Thursday, June 08, 2017 2:21:20 PM
Attachments:	permacast.pdf
	permaporch rails.pdf

Marianne,

I plan on using HB&G products for the porch, and I am attaching PDFs of the technical specifications. See the PDF called "Permaporch". The front page has a 12" column, which is my size, but will be fluted. My handrail will be the "Savannah" design

The posts for the handrail will be 12" x 12" by 40", with recessed panels, Tuscan base and standard flat cap.

The sheet called "permacast" has the specs on the columns. I will order two whole, and two split with the "stock molded flutes". taped column with Tuscan base and cap.

Please let me know if you need any further clarifications. and thank you for all your help. Go Trojans! HPOZ Country club park!

--

Echol Marshall

cell: 804-398-8209 echol.weebly.com

"Education is the ability to listen to almost anything without losing your temper or your self-confidence"

-- Robert Frost

The **PERMA**Cast[®] Column Collection

- Weather Proof
- Insect Proof
- Load Bearing
- Low Maintenance
- Ready to Prime and Paint
- Limited Lifetime Warranty
- Custom Fluting Available
- Factory PermaPriming Available



Architectural Accuracy

In the first century B.C., Vitruvius, a Roman architect and engineer, wrote what has become the most influential work on classic form. In it, he elaborates on the discovery by the ancient Greeks of entasis, a gradual tapering of the upper two-thirds of the round column which offsets the undesirable illusion from eye level that the column shaft grows larger as it ascends. HB&G round columns hold true to this classic form.

HB&G PermaCast[®] Columns are available in round or square. The round columns are fluted, or plain, with or without the classic tapering of the upper two-thirds of the column. Square columns are available in a variety of styles as well, including plain or fluted, applied panel, recessed panel, or the craftsman style column. The PermaCast[®] capitals and bases are made from durable low-maintenance materials, and like the columns, they maintain architectural authenticity and historical accuracy.

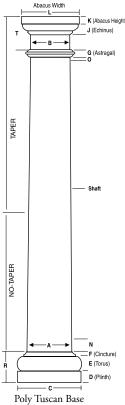


See pages 16 and 17 for cap and base dimensions.

Round **PERMA**Cast[®] Columns

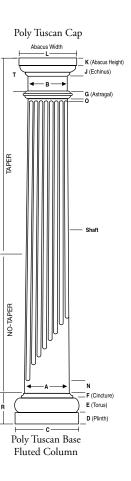
ROUND PERMACAST[®] COLUMN DIMENSIONS (IN INCHES)*

NGTHS /AIL (ft.)
39.0
9,10,12
0.012 6 8
10, 12, 14 8
,12,14,16 20
2,14,16,18 2,24,26
2,14,16,18 2,24
8,20,22, 6
4,16,18,20 4,26,28,30
2,24,26,28
2,24,26,28
2 2 8 6 4 2 2 8 6 4 2



Poly Tuscan Cap

Plain Column



*There may be a variance of up to 1/4" in all dimensions. Fluted columns available in all diameters. See page 14 for Parallel dimensions. See page 16 for Ornamental Capital dimensions.

Standard Fluted Column (Fluted in mold)

$Column-Loc^{TM}$

Column-Loc™ creates a continuous connection from floor to beam/ header without the expense of splitting and reattaching the column. This labor saving product is easy to install and delivers wind uplift resistance especially important in coastal

and high wind areas. Currently available for 8 and 10" round (tapered and no-taper) and square PermaCast[®] columns. Kits are available with and without threaded rod.



Round PermaCast[®] Inside Dimensions

Inside

Diameter

Inside dimension may vary up to 1/8". Splitting a column will decrease inside dimension 1/8".

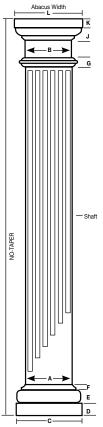
COLUMN SIZE	TOP I.D.	BOT I.D.
6"	31/8"	47/8"
8"	5½"	67/8"
10"	7%"	87⁄8"
12"	85/8"	10%"
14"	10%"	12%"
16"	12%"	15"
18"	143/8"	16%"
20"	16%"	19"
22"	18¼"	20%"
24"	201/4"	225/8"
28"	22"	26½"
30"	25¼"	28 ¹ / ₈ "

Plumb-Fit®


To make installation even easier our 6-12" round and square poly Tuscan Cap and Base Sets with flashing cap now come with the Plumb-Fit[®] installation system included.

Split Column Assembly Kits (Flange Kit)

HB&G offers a split column assembly kit that utilizes a mechanical fastening system for easy and secure assembly. This kit can be purchased separately when ordering a factory split column or they can be ordered pre-installed on factory split columns. This kit is available on select sizes.

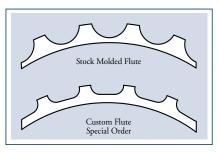


PermaCast® No-Taper column with Poly Tuscan cap and base



PermaCast[®] Plain No-Taper column with Poly Tuscan cap and base


Fluted Round **PERMA**Cast[®] Columns



HB&G OFFERS TWO DISTINCTIVE TYPES OF FLUTES.

Stock Molded Flute: Available in diameters of 8" x 8' – 16" x 12' columns (See price guide for specific lengths available.) The stock molded flute is part of the manufacturing process and cannot be altered.

Custom Flute: The custom flute is milled after the column is manufactured and can be modified to your specific length. All round PermaCast® columns, 6"x 4' – 30"x 30', are available with an optional custom flute. (Call a customer service representative for pricing and lead times.) Adjusted Flutes available.




Round No-Taper **PERMA**Cast[®] Columns


ROUN		-IAPE	R PERI					VIENS.	10115		CHES)
Col. Size	А	В	С	D	Е	F	G	J	K	L	Lengths Avail. (ft.)
8"	7 ⁵ /8"	7 ⁵ /8"	10 ¹ /2"	1 ⁷ /8"	1 ³ /4"	³ /4"	³ /4"	$1^{1}/4$ "	$1^{1}/2^{"}$	10 ⁵ /8"	6,8,9,10
10"	9 ⁵ /8"	9 ⁵ /8"	13 ¹ /8"	2 ³ /8"	2 ¹ /8"	³ /4"	³ /4"	$1^{1}/4$ "	1 ³ /4"	12 ¹³ /16"	6,8,9,10,12
12"	11 ⁵ /8"	11 ⁵ /8"	16 ¹ /2"	2 ⁷ /8"	2 ³ /8"	⁷ /8"	¹³ / ₁₆ "	1 ³ /4"	2"	15 ⁷ /8"	6,8,9,10,12
14"	13 ⁵ /8"	13 ⁵ /8"	19 ¹ /2"	3 ³ /8"	3 ¹ /8"	$1^{1}/8''$	⁷ /8"	2 ¹ /4"	3"	19 ¹ /8"	6,8,9,10,12,14
16"	15 ³ /4"	15 ³ /4"	22 ¹ /8"	4"	3 ¹ /2"	$1^{1}/8''$	1"	$2^{1}/4$ "	2 ³ /4"	22"	6,8,9,10,12,14,16,18,20
18"	17 ¹ /2"	$17^{1}/_{2}$ "	24 ⁵ /8"	4"	4"	1 ⁵ /8"	$1^{1}/8''$	2 ³ /4	3 ¹ /8"	24 ⁵ /8"	6,8,9,10,12,14,16,18,20
24"	24"	24"	33 ¹ /2"	5 ³ /4"	5 ¹ /4"	2 ³ /16"	2 ³ /16"	3 ¹ /2"	4 ¹ /8"	33 ³ /8"	8,10,12,14,16,18,24
Neck mou	ld not inc	luded.									

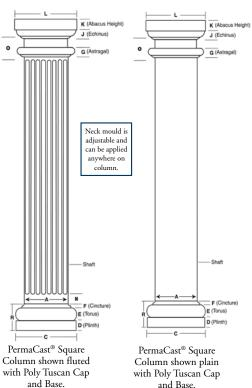
Flashing and Installation Kit not available with No-Taper Tuscan cap and base sets.

NECK MOULD FOR NO-TAPER COLUMN – SOLD SEPARATELY



Square **PERMA**Cast[®] Columns





Plumb-Fit[®]

To make installation even easier our 6-12" round and square poly Tuscan Cap and Base Sets with flashing cap now come with the Plumb-Fit[®] installation system included.

Column-Loc[™]

Column-Loc[™] creates a continuous connection from floor to beam/ header without the expense of splitting and reattaching the column. This labor saving product is easy to install and delivers wind uplift resistance especially important in coastal and high wind areas. Currently available for 8 and 10" round (tapered and no-taper) and square PermaCast[®] columns. Kits are available with and without threaded rod.

Column Size	A	С	D	E	F	G	J	K	L	N	0	R	Lengths Available (ft.)
6"	6"	9 ¹ ⁄8"	1%"	1%"	%"	1"	11/4"	1%"	91/8"	N/A	N/A	31/16"	6,8,9,10
8"	8"	111//	1%"	1¾"	5/"	1"	1%"	1%"	1015/16"	4"	3 ¹ / ₈ "	4¼"	6, <mark>8,9,10,</mark> 12
10"	10"	13 ¹ /16"	2¼"	2 ³ /16"	3/4"	1"	1¼"	1 ¹³ /16"	12¾"	4"	4 ¹ / ₈ "	51/6"	51",6,8,9, <mark>10</mark> 12 14,16
12"	12"	16%6"	213/16"	2¾"	7⁄8"	1"	1¾"	21/16"	1611/16"	N/A	N/A	61/16"	8,9,10,12,14,16,18
14"	14"	19 ³ /8"	31/8"	27/8"	11/16"	1 ¹ /8"	21/16"	21/2"	191/16"	N/A	N/A	7%/ ₁₆ "	8,10,12
16"	16"	221/8"	37/8"	33/8"	11/8"	11/8"	2 ³ / ₈ "	23/4"	211/2"	N/A	N/A	8 ³ / ₈ "	8,10,12,14 16,18,20

SQUARE PERMACAST® COLUMN DIMENSIONS (In Inches)*

Fluted Square.

*There may be a variance of up to 1/4" in all dimensions.

See page 16 for Ornamental Capital dimensions.

Versatility of Square Columns

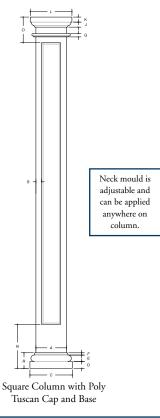
The design and versatility of an HB&G square column has enhanced its popularity with today's architects. The HB&G Square PermaCast[®] column lineup includes plain, recessed panel, and fluted styles. An unlimited combination of styles can be achieved by various uses of the panel moulding, neck moulding, and caps and bases. Additionally, the square column is not tapered and can be cut to any height without affecting the fit of the caps and bases.

Recessed Panel **PERMA**Cast[®] Columns

Recessed Panel Inside Dimension


Inside dimension may vary up to 1/8". Splitting a column will decrease inside dimension 1/8".

Col. Size	Inside	
8"	5-5/8"	
10"	7-1/2"	Inside Dimension
12"	9-1/2"	
14"	11"	



<u>Squ</u>	ARE	E REC	ESSE	ed P/	ANEL	Pef	RMAG	CAST		LUM	N DI	MEN	SION	s (In I	Inches)*
Column Size	A	с	D	E	F	G	J	К	L	N	0	R	s	Recess Depth	Lengths Available (ft.)
8"	8"	111/%"	1%"	1¾"	⁵ ⁄8"	1"	1%"	1%"	10 ¹⁵ /16"	12"	7"	4¼"	1½"	1/2"	8,9,10
10"	10"	131/16"	2¼"	2 ³ /16"	3/4"	1¼"	1¼"	1 ¹³ /16"	12¾"	141/2"	81/2"	5 ³ /16"	1½"	¹ /2"	8,9,10
12"	12"	16%	2 ¹³ /16"	2 ³ /8"	7/8"	1¼"	1¾"	2 ¹ /16"	16 ¹¹ /16"	18"	10½"	61/16"	2¼"	%6"	8,9,10,12,14
14"	14"	19%"	3%"	2 ⁷ /8"	11/16"	1 1/8"	21/16"	2½"	19 ¹ /16"	21"	12¼"	716"	2 ⁵ /8"	3/4"	8,10,14
See page	e 16	for O1	name	ntal (Capita	l dim	ensio	ns.							







CRAFTSMAN INSIDE DIMENSION

Inside dimension may vary up to 1/8".

Splitting a column will decrease inside dimension 1/8".

Тор

4¹/2"

6¹/2"

61/2"

9"

11"

8"

10¹/2"

Bottom

9"

9¹/4"

8¹/2"

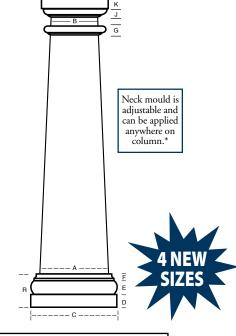
11"

13"

15"

141/2"

CONTRACTOR DE LA CONTRACTÓNICA DE LA CONTRACTÓNIC



	С	RAFT	'SMAN	Соц	u mn]	Dime	NSIO	ns (in	I INC	hes)		
	A	В	С	D	Е	F	G	J	K	L	R	LENGTH
10" x 5 ¹ / ₂ "	10"	5 ¹ /2"	13"	21/2"	2 ³ /8"	1 ¹ /16"	1"	1 ³ /8"	1 ³ /8"	9 ⁵ /8"	57/8"	66"
10 ¹ /4" x 7 ¹ /2"	10 ¹ /4"	7 ¹ /2"	13 ¹ /2"	23/8"	21/4"	3/4"	1"	1"	1"	10 ¹ /4"	5 ³ /8"	7'
10" x 8"	9 ¹ /2"	71/2"	12 ³ /4"	2 ³ /8"	21/8"	³ /4"	1"	1"	1 ³ /8"	10 ¹ /4"	5 ¹ /4"	66"
12" x 10"	12"	10"	16%/16"	21/2"	21/2"	1 ¹ /16"	1"	13/8"	13/8"	123/4"	61/16"	6', 10'
14" x 12"*	14"	12"	18 ³ /4"	33/8"	3"	1"	1"	15/8"	2"	171/8"	7 ³ /8"	9'
16" x 9"	16"	9"	18 ³ /4"	2 ¹ /2"	21/2"	1 ¹ /16"	1"	13/8"	13/8"	131/4"	61/16"	58"
16" x 9"	16"	9"	19 ¹ /16"	2 ¹ /2"	2 ¹ /2"	1 ¹ /16"	1"	1 ³ /8"	13/8"	13 ¹ /4"	61/16"	6', 8'
16" x 12"	15 ¹ /4"	11 ¹ /2"	21 ¹ /2"	37/8"	35/16"	1 ³ /16"	1"	1 ³ /8"	2"	15 ¹ /4"	87/16"	58", 6', 8'

Inside

Dimension

*Has 1/3" to 2/3" taper.

Column Size

10" x 5¹/2"

10¹/4" x 7¹/2"

10" x 8"

12" x 10"

14" x 12"

16" x 9"

16" x 12"

NOTE: Neck mould is not applied. Flashing and Installation Kit is not available for Craftsman Columns with Poly Tuscan cap and base sets.



Painting Instructions

Painting instructions for round and square PermaCast[®] columns:

- Rinse and allow to dry completely.
- Prime with high quality exterior latex primer or use an oil-based primer in accordance with paint manufacturer's instructions. A light coat of primer should be applied and allowed to cure fully.
- Paint evenly with several light coats over column with a high quality exterior latex or oil-based (if primer is used) paint in accordance with paint manufacturer's instructions.
- Do not paint PermaCast[®] columns using dark colors (dark colors are considered any color that falls within the L value of 56 to 0). L is a measure of lightness of an object and ranges from 0 (black) to 100 (white).

Tips

- ✔ When ordering an ornamental capital order the appropriate base for the column.
- ✓ Ornamental capitals for square PermaCast[®] slide over the shaft and do not use a plug. These ornamental capitals will not lengthen or shorten the height of the column.
- ✓ When installing an ornamental capital on fluted, recessed panel, or square columns, the capital slides over the shaft. The taller capitals will cover the flutes and require additional caulking to finish.
- ✓ Verify exact opening measurement prior to ordering column length.
- ✓ When installing a PermaCast[®] column, verify concentric loading of column. 100% of bottom must contact substrate and 75% of top must contact soffit.
- ✓ When attaching hand rails or corner iron to PermaCast[®] columns, holes must be pre-drilled before applying screws.
- ✓ When ordering panel moulding for square PermaCast[®] columns, make sure to order enough for four sides of the column.
- ✔ Split columns are left partially intact. Cut with masonry or carbide tip blade.
- ✔ Custom split columns, caps, and bases are nonrefundable.

Splitting Options







HB&G's number one goal is finding ways that we can save you time and máke vour life easier.

> PermaFlashing Poly Tuscan Cap

PermaCast[®] PermaFlashing and Installation Kit

The PermaCast[®] flashing with Plumb-Fit[®] and installation kit is available in selected Tuscan cap and base sets.*

This innovation will not only save time but will keep the elements out of the column and secure the top and bottom of the column.

*Not available in Tuscan cap and base sets for Craftsman, No-taper, PermaLite[®], and Wood columns.



Round PermaCast[®] Porch Installation Bracket

The HB&G Porch Installation Bracket includes the bracket and all required hardware. The bracket fits 20" - 30" Plain Round PermaCast® Columns and will secure a 2nd story porch to our





PermaCast® Columns. Three brackets are required

Parallel Dimensions								
Column Size	Parallel Dim.	Column Size	Parallel Dim.					
6x4	0"	18x18	60"					
6x6	8"	18x20	84"					
6x8	32"	18x22	49"					
8x5	12"	18x24	73"					
8x6	24"	18x26	9 7"					
8x8	32"	20x10	0"					
8x9	28"	20x12	0"					
8x10	40"	20x14	0"					
10x6	8"	20x16	4"					
10x8	32"	20x18	28"					
10x9	28"	20x20	52"					
10x10	40"	20x22	76"					
10x12	48"	20x24	100"					
12x6	8"	22x16	45"					
12x8	32"	22x18	69"					
12x9	8"	22x20	93"					
12x10	32"	22x22	53"					
12x12	48"	22x24	77"					
12x14	59"	22x26	101"					
12x16	40"	24x12	21"					
12x18	73"	24x14	45"					
14x8	32"	24x16	69"					
14x9	12"	24x18	93"					
14x10	24"	24x20	75"					
14x12	48"	24x22	99"					
14x14	27"	24x24	123"					
14x16	51"	24x26	77"					
14x18	75"	24x28	101"					
16x8	16"	24x30	125"					
16x10	40"	28x20	20"					
16x12	29"	28x22	44"					
16x14	53"	28x24	68"					
16x16	36"	28x26	92"					
16x18	60"	28x28	116"					
16x20	84"	30x20	56"					
18x8	0"	30x22	80"					
18x10	16"	30x24	140"					
18x12	40"	30x26	75"					
18x14	48"	30x28	99"					
18x16	36"	30x30	123"					
Colu	ımn Size	Bottom Dia	meter					
	6x4	5 ³ /8"						
	8x8	<u>17¹/4"</u>						
	0x10 0x12	18 ¹¹ /16 18 ⁵ /16						
	0x12 0x14	$\frac{18^{3}/16}{19^{1}/4}$						

2701 West Grace Street

Echol Marshall, property manager

Request to replace porch, not repair damage. Note French doors provide access.





Each capital is split. Note decayed wood is crushed




Example of delamination in all columns





All ceiling joists rotted and sistered. Improper notching of joists. Lumber should be pressure treated.





The decking is rotted above the rotted joists



Rot is not limited to base

