

Commission of Architectural Review SUBMISSION APPLICATION

City of Richmond, Room 510 – City Hall 900 East Broad Street, Richmond, Virginia 23219 PHONE: (804) 646-6335 FAX: (804) 646-5789

12 COPIES OF SUPPORTING DOCUMENTATION ARE REQUIRED FOR P	PROCESSING YOUR SUBMISSION
LOCATION OF WORK: 815 N. 24th St.	DATE: 12-17-2015
OWNER'S NAME: Aaron Ogburn	TEL NO .: 804-937-2134
AND ADDRESS: 517 N. 27 St. CITY, STATE AND ZIPCODE: Richmond, Va. 23223	EMAIL: <u>geronogburnes</u> gmeil, cor
ARCHITECT/CONTRACTOR'S NAME: Acron Ogburn	TEL. NO.: 804-937-2134
AND ADDRESS: 517 N. 27th Se	EMAIL: aeronogoum ogmail, com
CITY, STATE AND ZIPCODE: Richmond Va. 23223	
Would you like to receive your staff report via email? Yes No	
REQUEST FOR CONCEPTUAL REVIEW	
I hereby request Conceptual Review under the provisions of Chapter 114, Arti Richmond City Code for the proposal outlined below in accordance with understand that conceptual review is advisory only.	
APPLICATION FOR CERTIFICATE OF APPROPRIATE	NESS
I hereby make application for the issuance of a certificate under the provisions Historic Districts) of the Richmond City Code for the proposal outlined below accompanying this application.	
DETAILED DESCRIPTION OF PROPOSED WO STATE HOW THE DESIGN REVIEW GUIDELINES INFORM PROPOSED. (Include additional sheets of description if necessary, and 1 the project. The 12 copies are not required if the project is being reviewed for instruction sheet for requirements.)	THE DESIGN OF THE WORK 2 copies of artwork helpful in describing
RECEIVED Signature of Owner or Authorized Agent:	1 A Col-
DEC 1 Name of Owner or Authorized Agent (please print legibly).	
(Space below for staff use only)	
Received by Commission Secretary APPLICATI	ON NO
DATEDRECE! VEO15 SCHEDULE	ED FOR

Note: CAR reviews a fapplications on a case-by-case basis.

AARON OGBURN LLC

Proposal

Cell # (804) 937-2134

Customer:
Marianne Pitts
& The Commission
Of Architectural Review

Contractor: Aaron Ogburn 517 N. 27th St. Richmond, Va. 23223

To whom it may concern,

The Following is a list of items we plan on doing to the exterior of the home to update as well as preserve its exterior appearance.

Siding:

- Remove and discard all vinyl siding
- Remove all Celotex patchwork and rotted wood siding and Sheet exterior with plywood. (as well as wrap with Tyvek).
- Install Hardieplank smooth no bead siding with a 7 inch reveal.
- Install 1x4 PVC trim on all corners.
- Rebuild soffits and existing trim with wood

Colors:

- Siding color (Sail cloth as shown on sample sheet) as it closely aligns with SW Light Buff # 0050
- Trim (white semi-gloss)
- Front Door (Roycroft Copper Red) SW #2839
- Decking material to be stained semi-transparent wood brown (front and back)

Windows:

- Replace vinyl windows in home with new Legacy Wood sized pvc windows
- Front windows on the bottom with be returned to there original size of $3-0 \times 6-6$ and align with the top of the front door transom
- Non historic twin window to the rear North of the home will be replaced with a 2-0 x 3-2 window
- Rear lower door will be centered with upper window and be a 15 light 3-0 door
- Balcony Door will be replaced with a 9 light door
- South side window in the rear will be replaced with 3-0 x 3-0 window to accommodate the kitchen layout
- Windows will be one over one light
- Windows will have 1x4 trim to match area

As approved for 517 N 27th st 2818 E Marshall St 2804 E Clay st

Trim:

- All cornice work will remain the same or be replaced in kind
- Front soffit has fingerjointed quarter round witch is not original. We plan to replace that with a 1x4 and O.G. molding to match the inside of the porch. Bed molding will be added on top all the way around.

HVAC:

- Units will be at the Rear of the home to the right as marked on the drawing

Fencing:

- Rear yard will have a 20 ft parking area from alley
- Rear of yard will have a 6ft privacy fence
- All treated decking and fencing will be sealed the color of Canyon sunset as marked.

Roof:

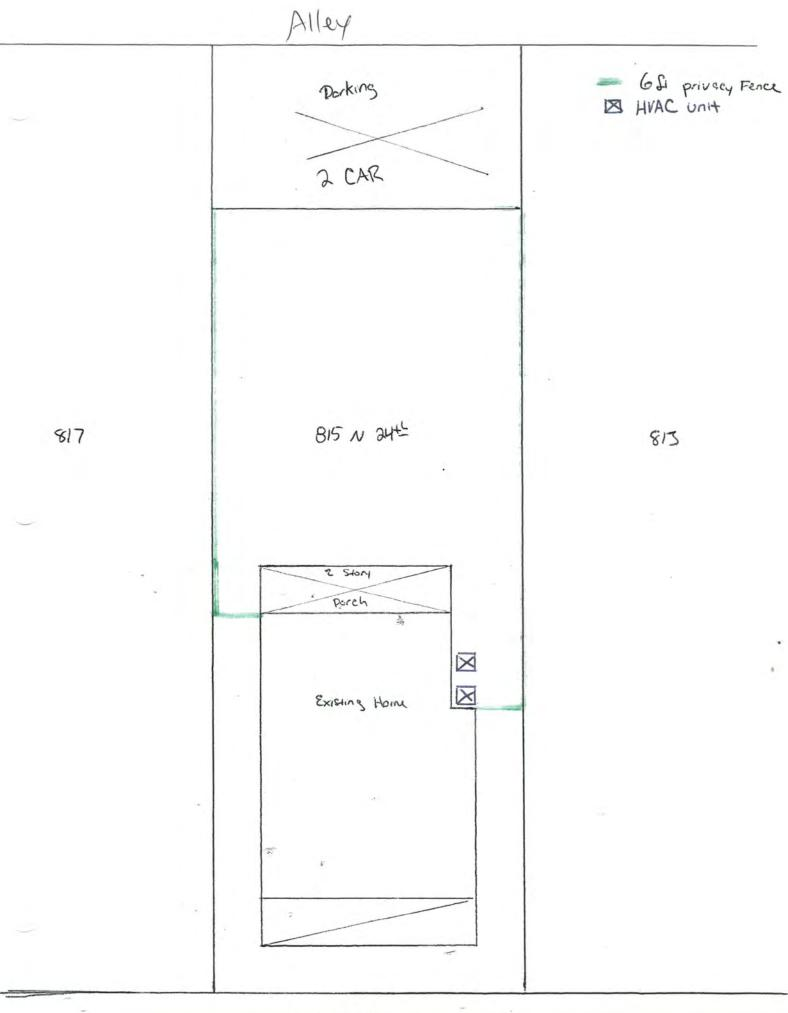
- Unviewable from the public right-of-way this will be either patched if possible with fibered aluminum coating or replaced with a TSP modified roof with an aluminum coat.
- Front porch roof will have aluminum coating as well

Front porch stairs:

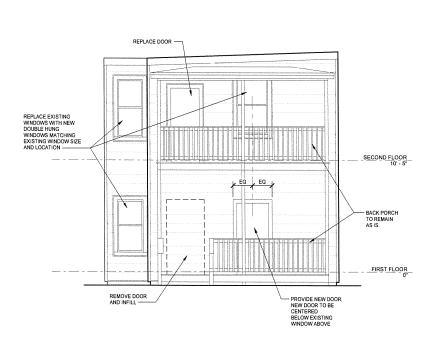
- Remove concrete stairs and add railing
- Stairs will have kick plate painted white and treated tread
- Railings will be added on either side to match existing columns and rails.


Foundation:

- Foundation will be pointed up and painted the siding color (it is currently painted white)



REMOVE EXISTING VINYL SIDING AND REPLACE WITH HARDIPLANK SMOOTH LAP SIDING





REPLACE EXISTING
WINDOWS WITH NEW
DOUBLE HUNG
WINDOWS MATCHING
EXISTING WINDOW SIZE
AND LOCATION



BUILDER/GENERAL CONTRACTOR: AARON OGBURN (804) 937-2134 EMAIL: AARONOGBURN@GMAIL.COM

815 NORTH 24TH STREET RICHMOND, VIRGINIA 23223

12/16/2015 9:39:06 PM

3 REAR ELEVATION
1/4" = 1"-0"

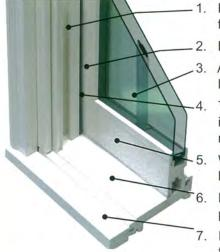
ELEVATIONS



- Maintenance free
- Pre-finished; needs no further painting, yet can be painted any color*
- 10-year warranty on finish
- 20-year warranty on glass
- All PVC construction no wood in jamb for superior structural rigidity and life
- DP-50 available
- Like a wood window, only better
- Has the mass and proportions of a wood window
- ♦ Superior thermal characteristics to hollow vinyl & aluminum windows
- ♦ Sized like traditional wood windows or in vinyl sizes
- ♦ Will not rot like wood

Combine the traditional beauty of wood windows with the superior thermal and structural characteristics of cellular PVC.

Legacy Double Hung



- -1. Fixed jamb liner with premium constant force balances allow for ease of operation.
 - Both sashes tilt in for easy cleaning.
 - Available with clear glass or energy efficient
 - Triple weatherstripping decreases air infiltration, increasing comfort level and reducing energy consumption.
- Wide bottom rail for traditional wood window
- Pre-finished exterior cellular PVC frame
- Includes snap-in brick mould and sill nose for select profile, which eliminates exterior nail holes.

Legacy Casement

- 1. Premium dual-arm hardware allows for ease of operation and washing. A multipoint locking system insures a complete seal. Coastal hardware packages are also available.
- 2. Removable interior screens.
- Includes snap-in brick mould and sill nose for select profile, which eliminates exterior
- 4. Dual weatherstripping for superior performance.
- 5. Includes factory-applied extension jamb, available for any depth wall.

Legacy Direct Set



- Full cellular PVC construction in any shape imaginable, complimenting your operating or stand-alone windows
- Available with Decralite™ grid system wit h no joints to come apart and is available in any pattern or configuration imaginable.

Legacy Double Hung Structural & Thermal Test Results (with grids)

Glazing	Spacer Type	Glass Thickness	U-Factor	Solar Heat Gain	Visible Transmt.
LoE ^{3™} -366 glass	Stainless Steel	SSB	0.26	0.17	0.40
LoE ^{3™} -366 glass	Duraseal	SSB	0.29	0.18	0.40

Window Sizes	Air Infiltration	Water Infiltration	Structural	Forced Entry
48" x 80"	0.14	Passed	LC-25	Grade-10
	DP-50 Double H	lung Also Available	•	


Legacy Casement Structural & Thermal Test Results (with grids)

Glazing	Spacer Type	Glass Thickness	U-Factor	Solar Heat Gain	Visible Transmt.
LoE ^{3™} -366 glass	Stainless Steel	SSB	0.26	0.17	0.40
LoE ^{3™} -366 glass	Duraseal	SSB	0.29	0.18	0.40

Window Sizes	Air Infiltration	Water Infiltration	Structural	Forced Entry
36" x 72"	0.06	Passed	LC-40	Grade-20
	DP-50 Caseme	ent Also Available		

Flat GBG

7/8" flat "grill between the glass" (GBG) is the logical choice for contemporary or modern designs.



Contoured GBG

1" or 3/4" contoured GBG has a more colonial appeal. Combine it with SDL bar on the outside to have that classic look, yet keep the modern easy-cleaning advantages of GBG on the inside.



SDL w/Shadow Bar

Our "simulated divided light" (SDL) option includes a 7/8" muntin bar on each side of the glass with a shadow bar between for that true divided light look. Other sizes are available

Premium Brick Mould and Sill Options



Standard WM180 Brick Mould





Generic Craftsman Sill



Williamsburg Bullnose Sill

*Dark exterior colors may void warranty.

historic color

AMERICA'S HERITAGE

T

A

Fairfax Brown

SW 2856

Downing Slate

SW 2819

Mulberry Silk

SW 0001






BODY	TRIM	ACCENT	ACCENT 2
Renwick Rose Beige	Renwick Beige	Pewter Tankard	Polished Mahogany
SW 2804	SW 2805	SW 0023	SW 2838
Renwick Golden Oak	Downing Straw	Roycroft Vellum	Deepest Mauve
SW 2824	SW 2813	&W 2833	SW 0005
Downing Sand SW 2822	Rookwood Clay SW 2823	Rookwood Sash Green SW 2810	Rookwood Blue Green SW 2811





BODY	TRIM	ACCENT	ACCENT 2
Downing Slate SW 2819	Downing Straw SW 2813	Rookwood Antique Gold SW 2814	Rookwood Medium Brown SW 2807
Downing Earth SW 2820	Renwick Beige SW 2805	Rookwood Terra Cotta SW 2803	Rookwood Dark Brown SW 2808
Renwick Olive SW 2815	Downing Sand SW 2822	Rookwood Dark Green SW 2816	Rookwood Amber SW 2817





Rookwood

Antique Gold

SW 2814

Curio Gray

SW 0024

Colonial

Revival Stone

SW 2827











Due to variations in the printing process, actual colors may vary from those shown in this brochure.

Downing Sand

Classical White

SW 2829

Classic Light Buff

Sheraton Sage

SW 0014

Eastlake Gold

SW 0009

Pearl Gray

SW 0052

T







Copper Red DOOL


The above scheme is featured on the cover.

The following James Hardie® Siding products are available is these ColorPlus® Colors: HardiePlank® Lap Siding, HardiePanel® Vertical Siding, HardieShingle® Siding, HardieTrim® Batten Boards and Artisan® Lap Siding.





The following James Hardie® Products are available is these ColorPlus® Colors: HardieTrim® Boards, HardieSoffit® Panels and Artisan® Accent Trim.



Note: Colors shown are as accurate as printing methods will permit. Please see actual product sample for true color. Product and color availability vary by region and are subject to change.





SEMI-TRANSPARENT AND SEMI-SOLID

- SEMI-TRANSPARENT: Natural oils and subtle color enrich the wood's natural grain
- SEMI-SOLID: The same rich color as semi-transparent yet hides some of the wood grain while allowing texture to show. Provides more hide for wood with imperfections.

Exclusive wood-inspired color palette shown with semi-transparent (left) and semi-solid (right)

SEMITRANSPARENTE Y SEMIENTERO

- SEMITRANSPARENTE: Aceites naturales y color sutil que enriquecen la veta natural de la madera.
- SEMIENTERO: El mismo colore rico del semitransparente pero oculta un poco de la veta de la madera
 y al mismo tiempo permite que se vea la textura. Puede ocultar mejor las imperfecciones de la madera.

Se muestra la paleta exclusiva de colores inspirados en la madera con semitransparente (izquierda) y semientero (derecha)

