

Commission of Architectural Review SUBMISSION APPLICATION

City of Richmond, Room 510 – City Hall 900 East Broad Street, Richmond, Virginia 23219 PHONE: (804) 646-6335 FAX: (804) 646-5789

12 COPIES OF SUPPORTING DOCUMENTATION ARE REQUIRED FOR PROCESSING YOUR SUBMISSION

LOCATION OF WORK:	725 N 26th Street		DATE:	
OWNER'S NAME:	Joseph & Joy Monopoli 725 N 26th Street		804-955-8691	
AND ADDRESS:			EMAIL:	
CITY, STATE AND ZIPCODE	Richr	nond, Virginia 23223	jmonopoli@harrisonbodyworks.	com
ARCHITECT/CONTRACTOR'S NAME AND ADDRESS:		Owner/Contractor	TEL. NO	
		ABOYE	EMAIL:	
CITY, STATE AND ZIPCODE,				

Would you like to receive your staff report via email? Yes X No ____

REQUEST FOR CONCEPTUAL REVIEW

I hereby request Conceptual Review under the provisions of Chapter 114, Article IX, Division 4, Section 114-930.6(d) of the Richmond City Code for the proposal outlined below in accordance with materials accompanying this application. I understand that conceptual review is advisory only.

APPLICATION FOR CERTIFICATE OF APPROPRIATENESS



I hereby make application for the issuance of a certificate under the provisions of Chapter 114, Article IX, Division 4 (Old and Historic Districts) of the Richmond City Code for the proposal outlined below in accordance with plans and specifications accompanying this application.

DESCRIPTION OF PROPOSED WORK:

State how the Design Review Guidelines inform the design of the work proposed.

CIN7 CO 100

(Include additional sheets of description if necessary, and 12 copies of artwork helpful in describing the project. See instruction sheet for requirements.)

Build a 24' x 30' two story carriage house/garage on the footprint of the original outbuilding as shown in the 1905 - 1952 Sanborn Maps (attached) on the property line facing Cedar Street.

Material to be wood framed on poured concrete slab, cinder block foundation sheathed in solid old brick Hardee Plank siding painted to match main house with white trim. Apartment/play room for grand children or in-law suite above garage.

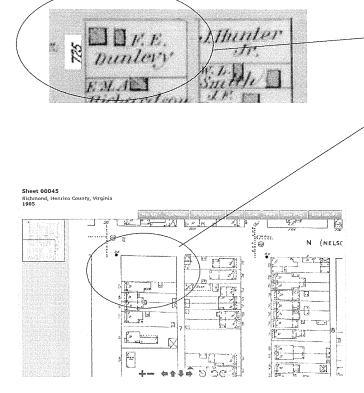
1/1 windows are the main house. Install wood windows on carriage house - barn door style double garage door

A 22' wide version is also included

Sig	nature of	Owner or	Authorized	Agent.	
	(A		-	
X_	\sim	\leq			

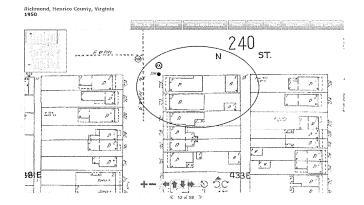
(Space below for staff use onM	100 J 0 1J0		
Received by Commission Secretary	BECEIVED	APPLICATION NO.	
DATE 2:47 KC		SCHEDULED FOR	

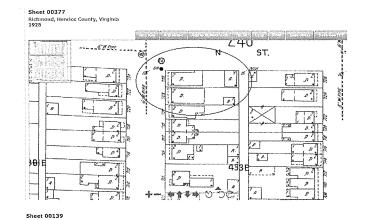
Note: CAR reviews all applications on a case by case basis.

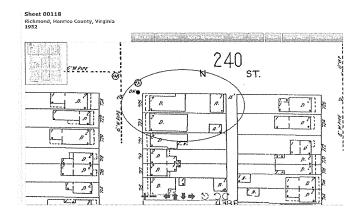


Beers Atlas map from 1877 shows two structures at 725 N 26th.

The property is missing from the City Directiry for several years after 1892- perhaps destroyed by fire







Lot is 30×125 deep

Historically, 725 N 26th Has had a large out building (approx. 20×28) on the lot when it appeared on the 1925 Sanborn map through at least 1952

My Door	
Carriage house doors aren't built. They are carefully crafted, resulting in an exquisite collection of traditional doors available in a wide range of styles and high-grade materials. Whether you prefer the strength of steel, the flexibility of fiberglass or the beauty of rich, natural wood, you'll find the doors you want here with details you won't find anywhere else.	Style Carriage House Design Fiberglass Overlay Color White Window Double Plain Glass Plain Hardware Spade (2 Sets)

Your choice of model may limit some options, including color and window selections. See your nearest C.H.I. dealer for details.

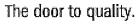
C.H.I. door models to consider



For more information, or to obtain a free quote for the model you've selected, visit chichd.com/contact for your nearest authorized C.H.I. dealer.







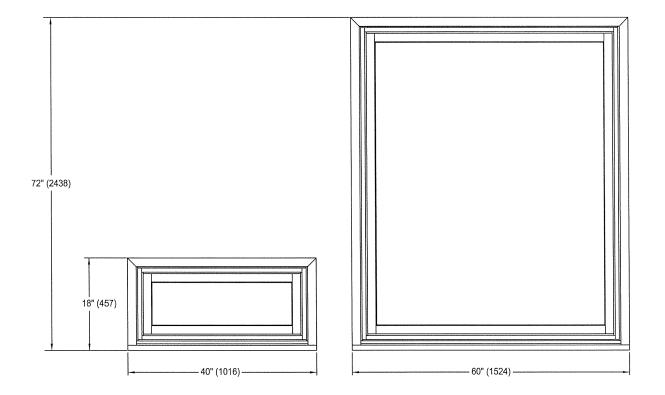
www.chiohd.com Made in the



U.S.A.



MIN-MAX SIZING PICTURE UNIT




Standard widths for the Picture Custom Wood Tilt and Turn window: 40"(1016mm), 42"(1067mm), 48"(1219mm), 54"(1372mm), 56"(1422mm) 60"(1524mm).

Standard heights for the Picture Custom Wood Tilt and Turn window: 18"(457mm), 20"(508mm), 24"(610mm),30"(762mm), 32"(813mm), 36"(914mm), 40"(1016mm), 42"(1067mm), 48"(1219mm), 54"(1372mm), 56"(1422mm), 60"(1524mm), 64"(1626mm), 66"(1676mm), 72"(1829mm), 84"(2134mm).



Siteline EX Primed Double-Hung Windows

Premium Wood



SCALE 1/4'' = 1'







725 N 26 - main house detail - color, corbel detail, window and trim detail



.

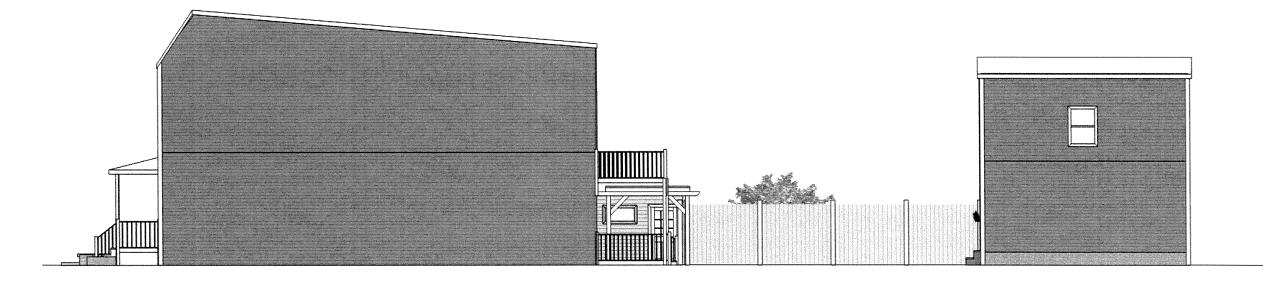






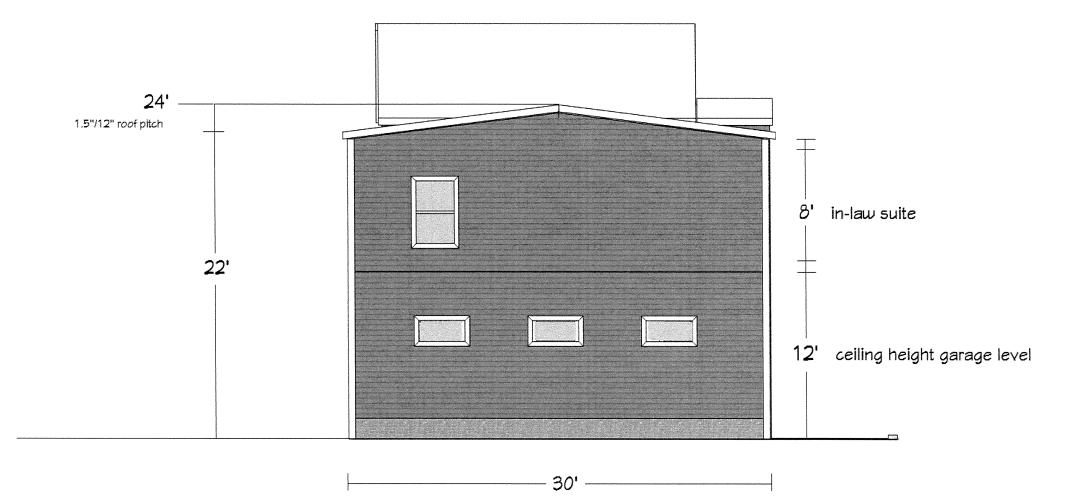
24' wide Carriage house/garage

725 n 26th Ceder St. Elevation



24' wide Carriage house/garage

725 n 26th neighbor Elevation



.

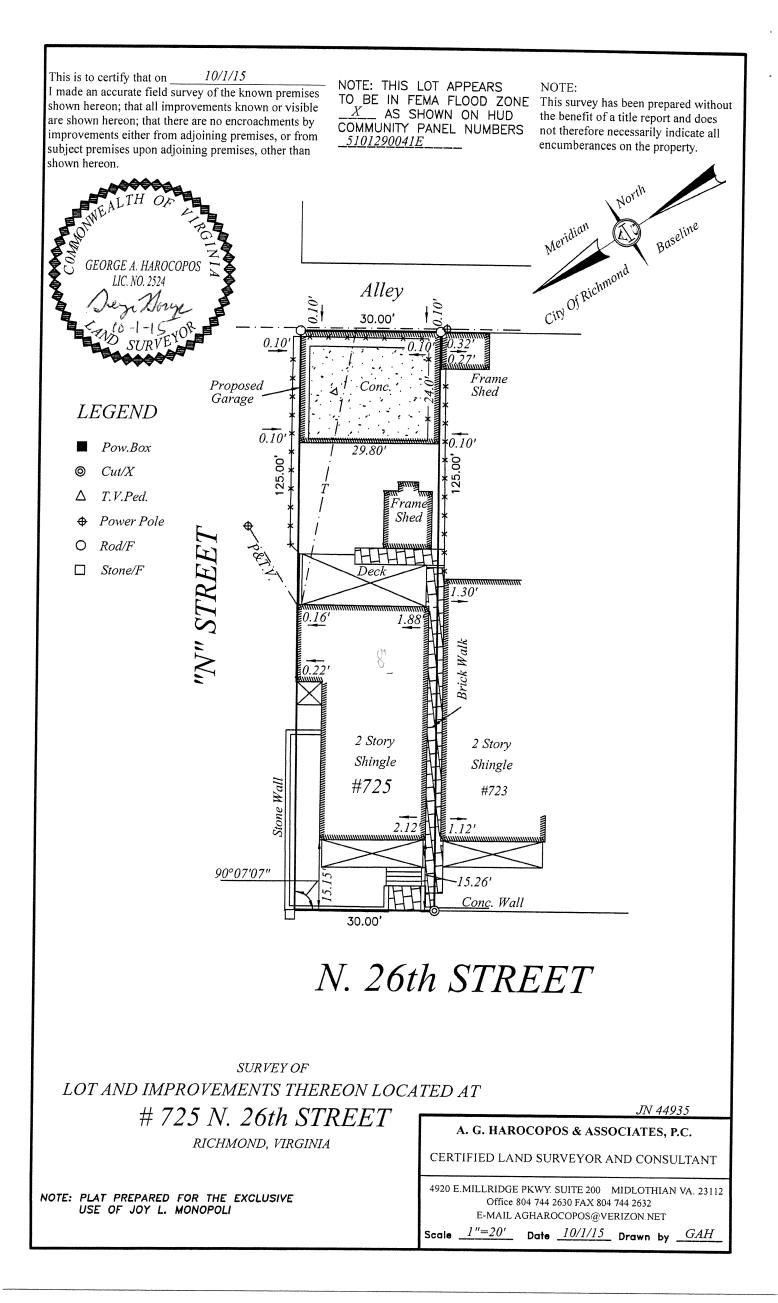
.

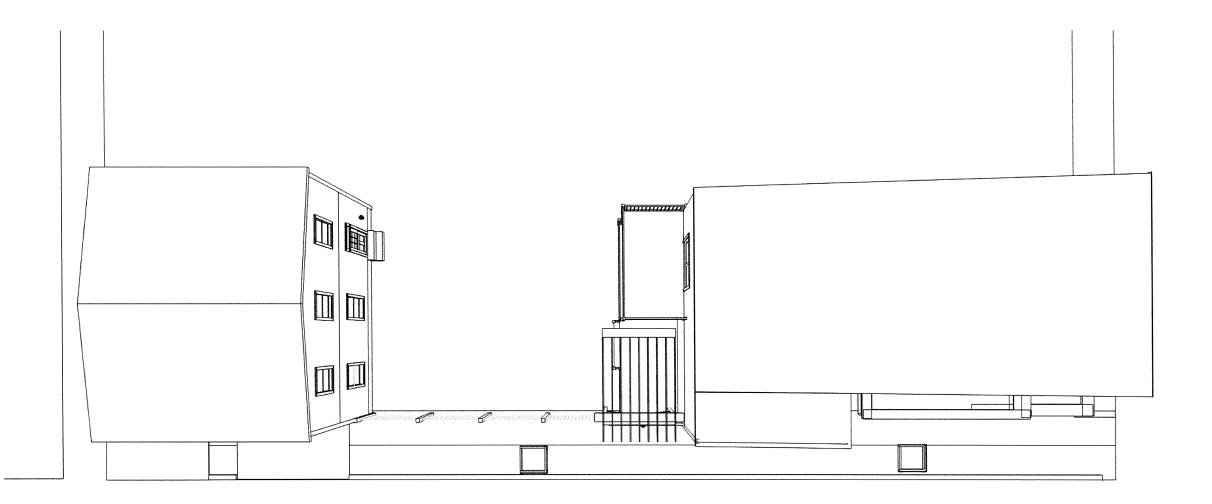
⁷²⁵ n 26th St - Alley elevation

TEEV & 10'G


24' as proposed, does not exceed 65% lot coverage








24' birdseye




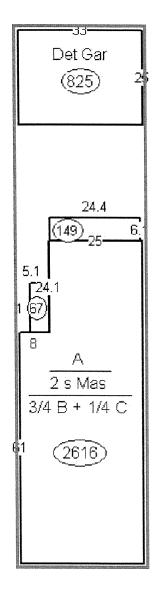
alley/27th St view

2623 E Broad St. Carriage House - 25' x 33' Lot = 33' x 155'




27th St view





27th St view




31st view - new curb cut built to property line

3101 E. Broad St Garage - 19' 4" x 33' Lot = 33' x 165'


Proposing same style garage door

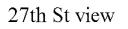
1 N 29th St. Carriage House - 21' x 26' Lot = 60' x 126' Libby Terrance St. view built to property line

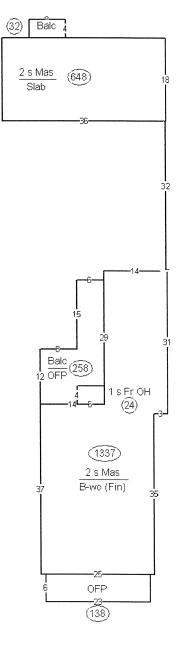


•










2618 E Broad St. Carriage House - 36' x 18' Lot = 63' x 122'




33rd St. view built to property line

315 N 33rd St. Carriage House - 34' x 25' Lot = 25' x 90.5'



R St. view

1130 N 28th St. Carriage House - 18' x 35' Lot = 38' x 132'




22nd St view built to property line

215 N 22nd St. Carriage House - 20' x 32' Lot = 32.67' x 155




23rd St view

2300 E. Marshall Carriage House - 28.5' x 19.5' Lot = 19.8 x 117'



23rd St view built to property line


2300 E Grace St. Carriage House - 28' x 16' Lot = 45' x 127'




2300 E Grace St. Full side view


23rd St view built to property line

Curb cuts & build to lot line



Clay St. between 31st and 32nd. St



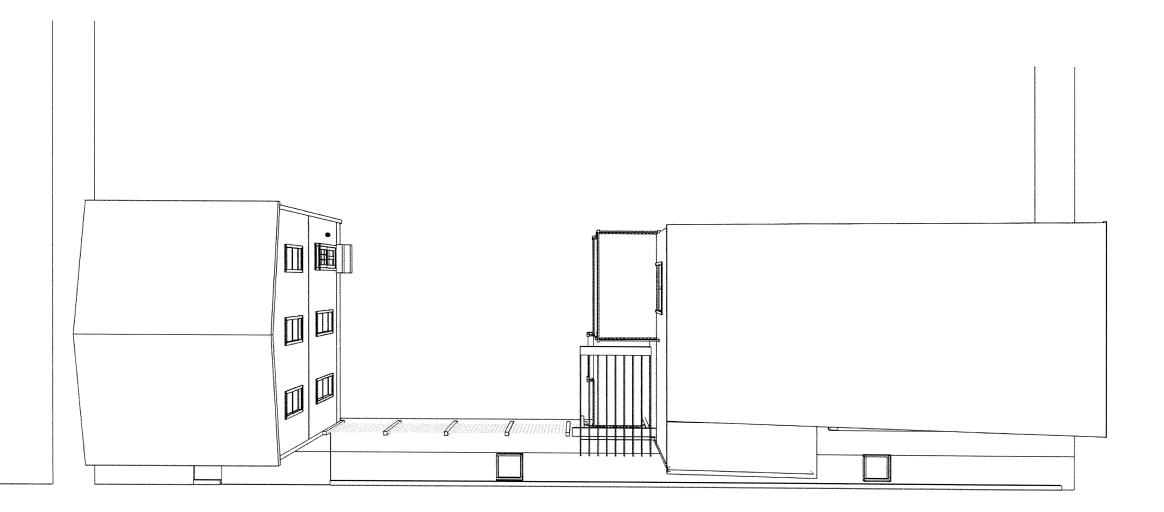


2720 E Broad Carriage house

26th & Cedar new construction - built to lot line

725 n 26th St.

22' wide Carriage house/garage

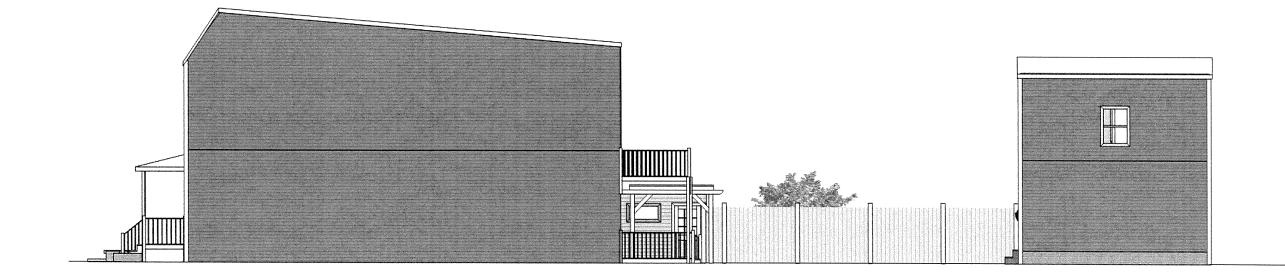


22' birdseye



22' wide Carriage house/garage

725 n 26th Ceder St. Elevation



22' wide Carriage house/garage

725 n 26th neighbor Elevation

recvid 10.6

22' as proposed, does not exceed 65% lot coverage

